



























ifm.com/us



#### About ifm...

ifm is one of the world's largest manufacturers of industrial sensors and controls products, producing over 18.3 million products annually.

More than 6,500 ifm employees serve over 140,000 purchasing customers worldwide.

ifm has more than 70 subsidiaries located in all major countries.

Annual global sales exceed \$850 million USD.

Our dedication to innovation, quality and customer support has made us a global market leader.

#### The ifm Commitment

**ifm people.** The ifm team of employees is committed to helping you succeed in your business. We directly service and work with over 26,000 customers in North America.

**ifm products.** For over 45 years, ifm has developed, manufactured, and marketed sensors to industries that include assembly and robotics, automotive, material handling, packaging, metal forming, plastics, and food and beverage. We offer a complete family of position sensors, fluid sensors, diagnostic systems, networking products, and wiring solutions.

**Quality.** There can be no compromise in the quality and reliability of sensors that are applied in your production facility. The ifm new product development process incorporates specific testing for sensors and controls to withstand environments with shock and vibration, electrical noise and temperature fluctuations.

**Investment in R&D.** Developing new products that increase uptime and productivity is a core belief of our company. We apply practical innovation to simplify technology and develop products that can have a positive impact on your production process.

**Application know-how.** We have over 45 years of experience in working with industrial automation applications. Our knowledgeable team of technical support engineers will work with you to recommend the right solution, the first time.

**ifm business philosophy.** ifm provides a knowledgeable and courteous service center team to assist with order placement and technical support. We offer an efficient distribution center for accurate and on-time delivery of products. ifm publishes list prices in literature and on our website, and we always stand behind the quality and performance of our products.

**Global presence with local focus.** With more than 6,500 dedicated ifm employees in over 70 countries, you can count on local support all over the world.



### Rich History... Promising Future

ifm electronic, the parent company of ifm efector, was founded in 1969.

For over 45 years, ifm has manufactured and marketed electronic sensors and controls for industrial automation applications.

ifm employs over 6,500 dedicated individuals who provide outstanding product support and technical service.

More than 140,000 customers purchase ifm products worldwide.

ifm North America, established in 1985, has a network of sales offices located in all major industrial markets throughout the US, Canada and Mexico.

### Reliable Products... Innovative Design

ifm is currently one of the world's largest manufacturers of industrial sensors and controls, producing more than 18.3 million products annually.

ifm offers a broad product range that includes sensors and controls for industrial automation applications.

ifm's core competency for industrial product design is to develop products with robust housings, easy user interfaces and flexible output stages.

ifm makes large investments in R&D and employs over 820 development engineers. Our R&D team has more than 750 registered ifm patents worldwide.

ifm has received multiple awards for innovation and breakthrough technologies.

An ISO 9001:2008 compliant company.

Our dedication to innovation, quality and customer support has made ifm a global leader in sensors and controls.



#### ifm Global Presence

Whether you ship your machines internationally or have manufacturing plants all over the world, ifm has local support in over 70 countries.

You can count on ifm anywhere in the world.

ifm - close to you!



### Reliable service from a dedicated team



# Experience the benefits of working directly with the manufacturer

ifm provides high performance products at a great value to help you compete in your business. Since you're dealing directly with the manufacturer, you can expect imme-

diate customer support and competitive pricing. There are no compromises when it comes to our customers' success!

#### **Quality Assurance**

Our products are manufactured with a high level of automation and lean manufacturing principles. ifm development engineers design and test sensors in conditions that far exceed actual application environments. There can be no compromises when it comes to uptime in your facility.

#### **On-site sales support**

You can count on our experienced team of ifm Sales Engineers to understand your applications and challenges. The ifm Direct Sales Team provides on-site application assistance and technical support throughout the U.S.

#### **Our Mission:**

We contribute to our customers' success by providing innovative solutions through continuous development of our people, products and processes.

#### The ifm Advantage

ifm has built a business model that focuses on working directly with our customers.

There are no compromises when it comes to our customers' success.

#### Markets include

Assembly and robotics
Automotive
Food and beverage processing
Machine tool
Material handling
Mobile equipment
Packaging
Metal forming
Plastics

#### **Service Center**

You can count on our dedicated Service Center Team to provide easy order placement and knowledgeable technical support.

- Our customer service representatives can assist with order placement, product quotes and delivery information.
- Need help with an application? A team of experienced engineers is ready to assist you with technical questions and application solutions.



Our Service Center is staffed from 7:30 am to 6:30 pm EST and covers all time zones in the U.S.



We strive to provide a resolution the first time you call and avoid follow-up phone calls or transfers.



It's our goal to respond to your emails in 15 minutes. Your time is valuable.



Products are available from stock. 90% of customer orders are shipped complete within 24 hours.



You will receive a shipment tracking number within an hour of placing your order.



Your order will be shipped regular ground service. For faster delivery, we offer next business day delivery or 2-day. Just tell us your preference.

Get to know us... Discoverifmus.com 800-441-8246

# ifm's Sensors and Controls catalog represents our most popular products for industrial automation



IO-Link products

#### IO-Link

Pages: 6 - 21

A point-to-point communication interface that connects sensors and actuators to a control system.



Position sensors

## Inductive sensors

Pages: 22 - 55

Non-contact inductive sensors detect metallic targets.

## Capacitive sensors

Pages: 56 - 61 Capacitive sensors detect non-metallic targets, e.g. plastic, glass and wood.

## Cylinder sensors

Pages: 62 - 71

Low-profile T-slot and C-slot cylinder sensors detect cylinder position.

# Photoelectrics, lasers, fiber optics

Pages: 72 - 111

Visible red and laser provide long-range detection.

# Distance, color and contrast

Pages: 112 - 117

Photoelectric solutions for long ranges, color and contrast applications



Ultrasonic sensors

#### Ultrasonic

Pages: 118 - 119

Ultrasonic object detection for long ranges and challenging surfaces.



Motion control

#### **Encoders**

Pages: 120 - 123

Encoders use magnetic technology to provide accurate position feedback of a rotating shaft.

# Speed monitors

Pages: 124 - 125

Self-contained speed monitors detect rotational speed conditions.

# Rotational and standstill monitor

Pages: 126 - 127

The speed monitors calculate rotational speed by evaluating pulses.



Vision sensors

#### efector dualis Contour sensors

Pages: 134 - 135

Detects and compares defined shapes to provide 100% inspection testing.

#### efector dualis Pixel Counter

Pages: 136 - 137

Analyzes the area of an object and identifies an object by counting pixels.

# Multi-Code readers

Pages: 138 - 139

Identifies, qualifies and verifies 2D data matrix codes and 1D barcodes.

#### Illumination

Pages: 140 - 141

Illuminates the object and provides the correct amount of image brightness at various ranges.

#### **3D Image Sensor**

Pages: 142 - 143

3D Image Sensor evaluates shape, size and volume to identify objects in three dimensions.



Safety products

# Inductive safety sensors

Pages: 144 - 145

Non-contact, fail-safe inductive sensors detect metal targets.

# Light curtains

Pages: 146 - 151

Light curtains offer a hands-free solution to protect personnel.

## Safety relays

Pages: 152 - 153

Multi-function safety relays connect safety devices.

# Safety speed monitoring

Pages: 154 - 155

For safety-related maximum speed monitoring used in carousels or centrifuges.

For our complete list of sensors and controls products, visit our website

www.ifm.com/us





#### **Pressure sensors**

Pages: 156 - 175

Sensors and transmitters monitor system pressure in hydraulic and pneumatics.

#### Flow sensors

Pages: 176 - 191

Flow sensors, magmeters, and ultrasonic flow meters detect the flow rate of liquids and gases.

#### **Level sensors**

Pages: 192 - 207
Point and contin-

uous level sensors detect level of liquids, powders, granular solids and plastics.

#### **Temperature sensors**

Pages: 208 - 225

Modular temperature monitoring products provide feedback in temperature control applications.



# Industrial networks

#### AS-i networking

Pages: 226 - 239
Networks sensors and actuators with plugand-play functionality.

#### Safety networking

Pages: 240 - 251

Safety at Work connects safety components directly to the AS-i network.



# RFID systems

#### **RFID**

Pages: 252 - 253

A high frequency or UHF platform. The antennas are able to read/write multiple tags up to 10 meters.



# Machine condition

#### **Vibration sensors**

Pages: 254 - 257

Continuously monitor machine's vibration level to prevent equipment failure.

#### efector Metris

Pages: 258 - 259

In-line flow meter monitors compressed air systems and specialty gases.



# Power supplies

#### **Power supplies**

Pages: 260 - 263

Power supplies provide the voltage for sensors, actuators, and other electronic loads.



# Wiring technology

## M8 Pico cordsets

Pages: 264 - 265

Quick disconnect M8 Pico cordsets and field wirable connectors for electrical wiring.

# M8 Pico wiring block systems

Pages: 266 - 269

Quick disconnect wiring blocks offer plug-and-play functionality.

# M12 Micro cordsets

Pages: 270 - 273

4-pin Micro DC cordsets and field wirable connectors.

#### M12 Micro wiring block systems Pages: 274 - 275

4-port and 8-port M12 Micro DC wiring blocks and patchcords.

# 1/2" Micro AC cordsets

Pages: 276 - 277
3-pin Micro AC

3-pin Micro AC cordsets and field wirable connectors.





ifm offers a variety of IO-Link I/O master blocks and IO-Link compatible sensors.

Today's sensors have evolved from standard switches with simple on/off capabilities to highly intelligent devices with built-in microprocessors that process large amounts of data. This data has been trapped with no pathway to the control system ... until now.

#### **Introducing IO-Link**

IO-Link is a communication interface that unlocks trapped data in the existing sensor's electronics and transmits the data via a pure digital signal to the controller. By simply replacing the Ethernet I/O block with a version that has IO-Link capabilities and using IO-Link enabled sensors, the intelligence in industrial sensors is unlocked. IO-Link provides:

- Simple plug-and-play replacement of sensors; easy real-time recipe changes, and diagnostic feedback on the sensor's operation
- Continuous monitoring of machine vibration in real-time allowing equipment to be serviced as needed instead of at scheduled intervals
- A better understanding of the cost of production by monitoring energy usage
- Mass production of quality parts by determining exact tolerances
- Improved product efficiency by tracing valuable assets throughout the manufacturing process

The foundation of Industry 4.0 is utilizing real-time data from the plant floor. By having full access to sensor data and transmitting the data to the controller via IO-Link, plant operators can analyze the data to make adjustments to machines with greater accuracy, eliminate downtime and maximize overall equipment effectiveness.


IO-Link is a worldwide open-standard protocol for connecting sensors and devices and does not require any special wiring.

#### To get started...

Use an IO-Link master with existing wiring and IO-Link enabled sensors. LineRecorder device software offers easy and fast parameter setting, and more.

IO-Link sensors in this catalog are noted with the symbol





### **IO**-Link Benefits

#### Analog vs. IO-Link digital

**Conventional:** Analog signals require multiple analog-to-digital conversions that affect the accuracy of the sensor's output signal.



**IO-Link:** Requires only one analogto-digital conversion. This avoids conversion losses of up to 1% accuracy.



Sensor parameterization

**Conventional:** Change parameters via on-board pushbuttons.



IO-Link: Sensors can be parameterized remotely by PLC.




Automatic device replacement

**Conventional:** If a sensor needs to be replaced, the sensor must be re-programmed with pushbuttons.



IO-Link: Data is automatically uploaded to a sensor. No need for manual parameterization.



#### Diagnostic information for predictive maintenance

**Conventional:** It is not possible to obtain diagnostic information without changing or adding wiring in the PLC.



Ex. Clean lens 100% excess gain

IO-Link: Transfers diagnostic information on existing wiring allowing for predictive maintenance.



Ex. Dirty lens 40% excess gain



**Pure digital signal:** IO-Link transmits a pure digital signal value that is noise-immune and more reliable than conventional analog signals.



**Remote parameterization:** Access to all available parameters of the sensors can be reached through the plc without the need for external software and local sensor display.



**Simple plug-and-play sensor replacement:** IO-Link restores the sensor or actuator parameters automatically when replacing and servicing the sensors.




**Recipe changes:** Recipe changes can be made to multiple sensors from your controller. Downtime and production changeover is minimized.



**Sensor health:** On existing wiring, additional diagnostic information can be transferred for easier fault location and predictive indication.



**Not a fieldbus dependent system:** IO-Link can be added to most existing control architectures with minimal cost.

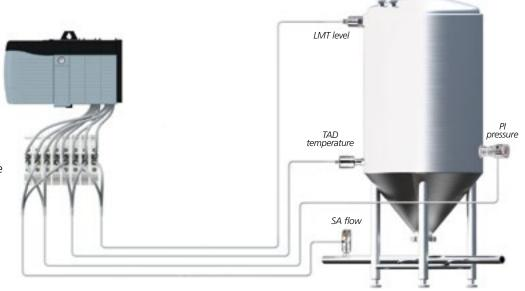




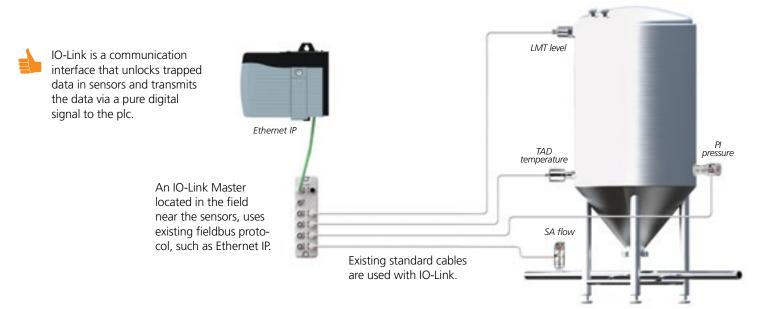
## **Typical controls architecture**


In a standard ethernet architecture, sensors can only transmit simple on / off or analog signals to the plc.

Process instruments use multiple analog cards which increase costs and limit the number of I/O.

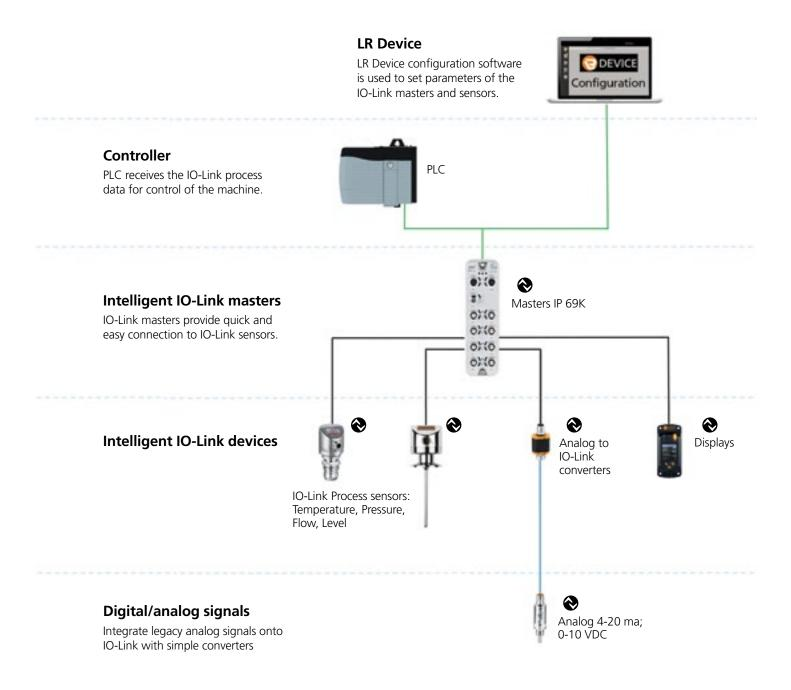



### **IO**-Link controls architecture





# **IO**-Link system overview for process







### **IO-Link – process industry applications**

#### Cooling water monitoring in the foundry



The cooling system in a typical furnace is critical to its proper machine operation and to the process of producing quality parts. Accurate cooling of the elements improve the life cycle and safety of the machine. In order to do this, several flow parameters of the cooling water, such as temperature and flow need to be accurately monitored. This requires multiple sensors and installation points throughout the machine.



#### Additional functions with IO-Link data

ifm's SM magmeter flow sensor via IO-Link transmits flow rate, temperature and a totalizer value using a standard 3-wire

IO-Link eliminates multiple costly analog cards, extra pipe fittings, numerous termination points and excessive stock inventory.

#### Media detection in process tanks



The ifm LMT level sensor is used as a switch to determine the low and high level or pump run dry condition in tank applications. Typically, the feedback will be "on" when the media is present and "off" when there is no media.



#### Additional functions with IO-Link data

With IO-Link, additional information is accessible from the LMT sensor. The real digital process value is available to determine the type of the media, such as water or milk, etc. The IO-Link value can be used to differentiate between medium and build-up on the sensing face.

Identification of the media is critical, especially in the washing process. Once the media is flushed out of the tank, the cleaning process can be started to maximize production time.



🔕 IO-l ink







62 - 71

Cylinder/valve



72 - 111

Photoelectrics/



112 - 117

Distance /



118 - 119

Encoders / Speed monitors

120 - 127







128 - 143



#### Continuous tank level measurement



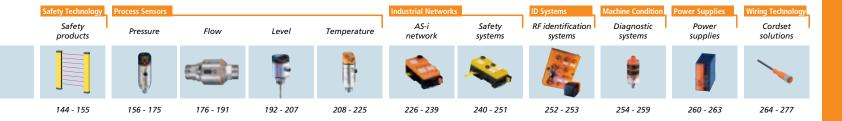
The PI pressure sensor provides a 4...20 mA and switching output. Traditional analog signals can be prone to EMC disturbances and need to be scaled to show the real pressure of the system at the plc. High and low pressure spikes are stored in the sensor, which may be an indication of a challenge, but this information has no direct access to the control system.



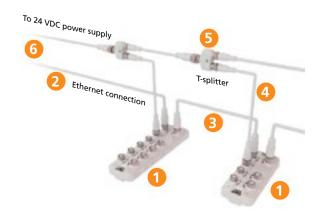
#### Additional functions with IO-Link

With IO-Link, real pressure values can be accessed without the need to scale the signal. For example, a pressure sensor rated from 0 to 100 in  $H_2O$ , the same value range is accurately transmitted to the control system without the need for scaling.

By retrieving high and low pressure values from the sensor, any unexpected pressure spikes and dips can be monitored directly. This is important because it can lead to sensor failure or contaminated products.







# Power supply distribution with T-splitters

- Masters with 4 or 8 configurable ports, IO-Link, digital inputs or digital outputs (< 200mA)</li>
- Standard M12 T-coded power cables reduces cost of power connection (up to 4A)
- IO-Link 1.1 compatible with COM1, COM2, COM3
- 2 Ethernet ports 10/100 Base-TX with integrated switch
- IO-Link Masters and sensors are configurable via LR Device software

Туре	Description	Interface	Part No.	List Price (1-pc.)
10-Link Mast	er block			
CWA	4-port IO-Link IP69K module	Profinet	AL1101	\$327.00
#01# #01#	8-port IO-Link IP69K module	Profinet	AL1103	\$385.00
6010	4-port IO-Link IP69K module	Ethernet/IP	AL1121	\$327.00
020	8-port IO-Link IP69K module	Ethernet/IP	AL1123	\$385.00

#### M12 male Ethernet cable, IP69K

Туре	Description	Part No.	List Price (1-pc.)
	straight, 2 m MPPE	EVF518	\$22.00
	straight, 5 m MPPE	EVF519	\$38.00
and the	straight, 10 m MPPE	EVF520	\$64.00
	straight, 20 m MPPE	EVF521	\$116.00
	straight, 50 m MPPE	EVF522	\$272.00
_			

#### M12 to M12 Ethernet Patchcord, IP69K

	straight/straight, 0.25 m MPPE	EVF528	\$25.00
	straight/straight, 0.5 m MPPE	EVF529	\$26.00
<b>3</b>	straight/straight, 1 m MPPE	EVF530	\$28.00
	straight/straight, 2 m MPPE	EVF531	\$34.00
	straight/straight, 5 m MPPE	EVF532	\$49.00

#### M12 Power Cables


	Straight, 5 m PUR	EVF483	\$43.00
0	Straight, 10 m PUR	EVF484	\$88.00
000	Right angle, 2 m PUR	EVF488	\$43.00
-	Right angle, 5 m PUR	EVF489	\$88.00

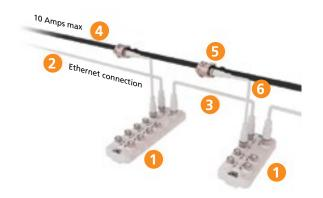
#### 4 M12 Power Patchcord (17 AWG), IP69K

straight/straight, 0.5 m MPPE EVF491 \$42.00  straight/straight, 1 m MPPE EVF492 \$45.00  straight/straight, 2 m MPPE EVF493 \$46.00  straight/straight, 5 m MPPE EVF494 \$50.00  straight/straight, 10 m MPPE EVF495 \$57.00  straight/straight, 20 m MPPE EVF496 \$67.00  straight/right angle, 0.5 m MPPE EVF505 \$42.00  straight/right angle, 1 m MPPE EVF506 \$45.00	Type	Description	Part No.	List Price (1-pc.)
straight/straight, 2 m MPPE EVF493 \$46.00  straight/straight, 5 m MPPE EVF494 \$50.00  straight/straight, 10 m MPPE EVF495 \$57.00  straight/straight, 20 m MPPE EVF496 \$67.00  straight/right angle, 0.5 m MPPE EVF505 \$42.00		straight/straight, 0.5 m MPPE	EVF491	\$42.00
straight/straight, 5 m MPPE EVF494 \$50.00  straight/straight, 10 m MPPE EVF495 \$57.00  straight/straight, 20 m MPPE EVF496 \$67.00  straight/right angle, 0.5 m MPPE EVF505 \$42.00		straight/straight, 1 m MPPE	EVF492	\$45.00
straight/straight, 10 m MPPE EVF495 \$57.00  straight/straight, 20 m MPPE EVF496 \$67.00  straight/right angle, 0.5 m MPPE EVF505 \$42.00	11	straight/straight, 2 m MPPE	EVF493	\$46.00
straight/straight, 20 m MPPE EVF496 \$67.00 straight/right angle, 0.5 m MPPE EVF505 \$42.00	5 6	straight/straight, 5 m MPPE	EVF494	\$50.00
straight/right angle, 0.5 m MPPE EVF505 \$42.00		straight/straight, 10 m MPPE	EVF495	\$57.00
		straight/straight, 20 m MPPE	EVF496	\$67.00
straight/right angle, 1 m MPPE EVF506 \$45.00		straight/right angle, 0.5 m MPPE	EVF505	\$42.00
		straight/right angle, 1 m MPPE	EVF506	\$45.00
straight/right angle, 2 m MPPE <b>EVF507 \$46.00</b>	Alam	straight/right angle, 2 m MPPE	EVF507	\$46.00
straight/right angle, 5 m MPPE <b>EVF508 \$52.00</b>	O MA	straight/right angle, 5 m MPPE	EVF508	\$52.00
straight/right angle, 10 m MPPE <b>EVF509 \$57.00</b>		straight/right angle, 10 m MPPE	EVF509	\$57.00
straight/right angle, 20 m MPPE EVF510 \$67.00		straight/right angle, 20 m MPPE	EVF510	\$67.00

#### 5 T-splitter

10	T-splitter M12	EBF009	\$27.00	





# Power supply distribution using flat cables

- Masters with 4 or 8 configurable ports, IO-Link, digital inputs or digital outputs (< 200mA)</li>
- Standard M12 power connection reduces cost of power connection (up to 4A)
- IO-Link 1.1 compatible with COM1, COM2, COM3
- 2 Ethernet ports 10/100 Base-TX with integrated switch
- IO-Link Masters and sensors are configurable via LR Device software

Туре	Description	Interface	Part No.	List Price (1-pc.)
10-Link Maste	er block			
CWO	4-port IO-Link IP69K module	Profinet	AL1101	\$327.00
#01# #** e010 e013	8-port IO-Link IP69K module	Profinet	AL1103	\$385.00
6010	4-port IO-Link IP69K module	Ethernet/IP	AL1121	\$327.00
	8-port IO-Link IP69K module	Ethernet/IP	AL1123	\$385.00

#### 2 M12 male Ethernet cable, IP69K

Туре	Description	Part No.	List Price (1-pc.)
	straight, 2 m MPPE	EVF518	\$22.00
	straight, 5 m MPPE	EVF519	\$38.00
and the	straight, 10 m MPPE	EVF520	\$64.00
	straight, 20 m MPPE	EVF521	\$116.00
	straight, 50 m MPPE	EVF522	\$272.00

#### M12 to M12 Ethernet Patchcord, IP69K

		straight/straight, 0.25 m MPPE	EVF528	\$25.00
	straight/straight, 0.5 m MPPE	EVF529	\$26.00	
		straight/straight, 1 m MPPE	EVF530	\$28.00
		straight/straight, 2 m MPPE	EVF531	\$34.00
		straight/straight, 5 m MPPE	EVF532	\$49.00

#### 4 Flat cable

AS-i flat cable, grey PVC, 100 m	U71002	\$373.00
AS-i flat cable, black TPE-PVC compound, 100 m	E74310	\$603.00

#### 5 Flat cable to M12 taps

Туре	Description	Part No.	List Price (1-pc.)
A STATE OF THE STA	Flat cable splitter, IP69K, stainless steel	E70354	\$43.00
ST.	FC insulation displacement connector	E70454	\$31 .00

#### 6 M12 Power Patchcord (17 AWG), IP69K

Туре	Description	Part No.	List Price (1-pc.)
	straight/straight, 1 m MPPE	EVF492	\$45.00
	straight/straight, 2 m MPPE	EVF493	\$42.00
60	straight/straight, 5 m MPPE	EVF494	\$50.00
	straight/straight, 10 m MPPE	EVF495	\$57.00
	straight/straight, 20 m MPPE	EVF496	\$67.00
	straight/right angle, 1 m MPPE	EVF506	\$45.00
	straight/right angle, 2 m MPPE	EVF507	\$46.00
5	straight/right angle, 5 m MPPE	EVF508	\$52.00
	straight/right angle, 10 m MPPE	EVF509	\$57.00
	straight/right angle, 20 m MPPE	EVF510	\$67.00

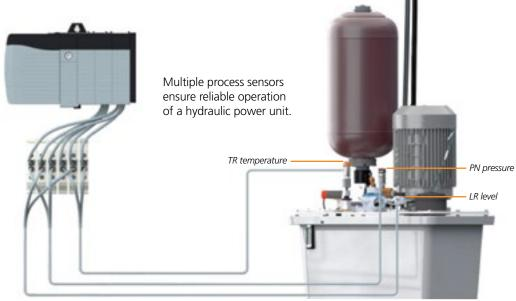
Safety Technology	<b>Process Sensors</b>				<b>Industrial Networks</b>		ID Systems	<b>Machine Condition</b>	Power Supplies	Wiring Technology
Safety products	Pressure	Flow	Level	Temperature	AS-i network	Safety systems	RF identification systems	Diagnostic systems	Power supplies	Cordset solutions
						<b>&amp;</b>		•		
144 - 155	156 - 175	176 - 191	192 - 207	208 - 225	226 - 239	240 - 251	252 - 253	254 - 259	260 - 263	264 - 277



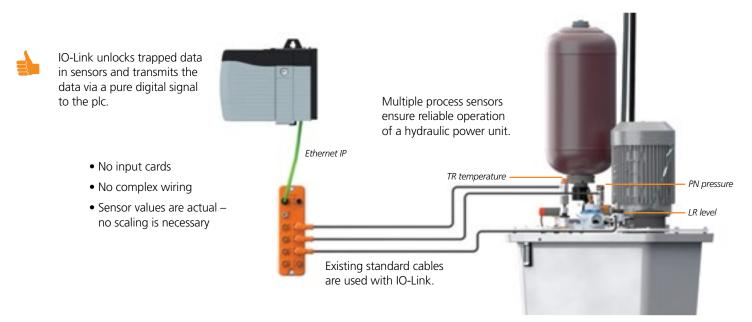
### **Typical controls architecture**


In a standard ethernet architecture, sensors transmit simple on / off or analog signals to the plc.

- Multiple analog cards are required and can be expensive
- Result in complex wiring
- Number of I/O is limited due to PLC space limitation

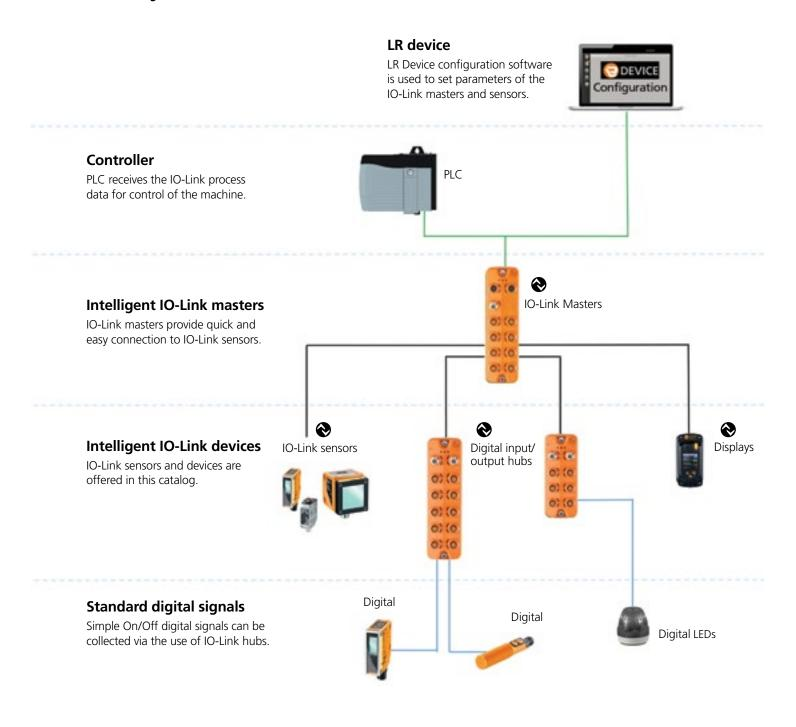


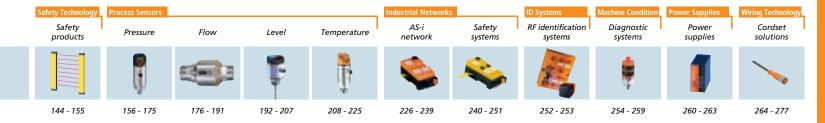
### **IO**-Link controls architecture





## **IO**-Link system overview for industrial automation







### IO-Link – automation industry applications

#### Compressed gas meter for recording energy consumption



Leaks are a significant source of wasted energy in compressed air systems, can contribute to problems with system operations and cause system pressures to fluctuate. This, in turn, can lead the air-operated equipment to function less efficiently and possibly affect production. Unnecessary cycling may occur and increase the run time. Maintaining the equipment becomes more critical. ifm's SD air flow sensor allows for the detection and elimination of expensive line leakages.



#### Additional functions with IO-Link data

Implementing compressed air monitoring systems are typically cost prohibitive, but with IO-Link this doesn't have to be the situation. Using the SD air flow sensor, IO-Link transmits multiple process values over a single cable, such as flow rate, temperature and totalizer values eliminating numerous and costly analog cards. Since this one sensor can transmit multiple process signals, extra pipe fittings, sensors and wires are eliminated and ultimately streamlines inventory. The savings from detecting wasted energy and reduction in total installation costs allow for a guick return on investment

#### **Vacuum sensors monitor suction grippers**



PN7 Series vacuum sensors detect the required vacuum for proper operation of suction grippers. If the minimum values are not reached, the suction gripper remains in its initial position so as to prevent damage to the workpieces and systems. The high-pressure compressed air network (175 psi) and the low-pressure compressed air network (87 psi) is monitored.



#### Additional functions with IO-Link data

Sometimes a sensor must be replaced and then reconfigured. If the PN7 vacuum sensor needs to be replaced, IO-Link's automatic device replacement feature can copy the parameters to the new sensor. This saves time and prevents possible errors in setting the switch points.

The vacuum sensor can also be used as an on/off switch or analog functionality via IO-Link, allowing one sensor to handle both digital and analog applications. IO-Link reduces cost and inventory stocking requirements.




🔕 IO-l ink







Cvlinder / valve



Photoelectrics/



Distance /



118 - 119

Ultrasonic

Encoders / Speed monitors



6 - 21

22 - 55

56 - 61





112 - 117

120 - 127

128 - 143

#### Collision check on the assembly platform




Optical distance sensor Series O1D detects if the assembly platform is free of the car body. Before the car body is conveyed within the area, the hanger will be lowered and only then will the car assembly be securely positioned. The mounting position of the O1D is critical and often cannot be parameterized without stopping the assembly line if the application must change.



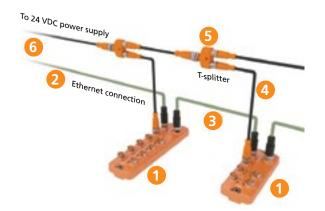
#### Additional functions with IO-Link data

Remote parameterization is key in this application. ifm's O1D distance sensor is mounted in an inaccessible location and cannot be adjusted without stopping the production line.

As different production models are changed within the application, IO-Link enables the sensor's parameters to be changed remotely via the controller. No need to stop the line!







# Standard Line – power supply distribution with T-splitters

- Standard Line masters with 4 or 8 configurable ports, IO-Link, digital inputs or digital outputs (< 200mA)</li>
- Standard M12 T-coded power cables reduces cost of power connection (up to 4A)
- IO-Link 1.1 compatible with COM1, COM2, COM3
- 2 Ethernet ports 10/100 Base-TX with integrated switch
- IO-Link Masters and sensors are configurable via LR Device software

Туре	Descript	ion		In	terface	Part No.	List Price (1-pc.)
IO-Link	Master block						-
(9)	4-port IO-Link m	aster, IP67		Pi	rofinet	AL1100	\$249.00
#03#	8-port IO-Link m	aster, IP67		Pi	rofinet	AL1102	\$334.00
6036	4-port IO-Link m	aster, IP67		Eth	ernet/IP	AL1120	\$286.00
	8-port IO-Link m	aster, IP67		Eth	ernet/IP	AL1122	\$334.00
M12 to	RJ45 Ethernet Patchcords			4 M12 Po	ower Patch cables		
Туре	Description	Part No.	List Price (1-pc.)	Туре	Description	Part No.	List Price (1-pc.)
11	6	<b>544000</b>	445.00		straight/straight, 0.5 m PUR	EVC717	\$23.00
3 6	Cross-over patchcord, 2 m PVC	E11898	\$45.00		straight/straight, 1 m PUR	EVC718	\$24.00
18 m	Cross-over patchcord, 5 m PUR	E18422	\$54.00	-	straight/straight, 2 m PUR	EVC719	\$26.00
	Cross-over patchcord, 10 m PUR/PC	E18423	\$69.00	(1) (1)	straight/straight, 5 m PUR	EVC720	\$32.00
M12 to	M12 Ethernet Patchcords				straight/straight, 10 m PUR	EVC721	\$40.00
= 33		F42422	£57.00		straight/straight, 20 m PUR	EVC722	\$51.00
	Ethernet cable, 0.5 m PVC	E12422	\$57.00		straight/right angle, 0.5 m PUR	EVC731	\$23.00
	Ethernet cable, 2 m PVC	E21138	\$88.00		straight/right angle, 1 m PUR	EVC732	\$24.00
3	Ethernet cable, 5 m PVC	E21139	\$95.00 \$117.00		straight/right angle, 2 m PUR	EVC733	\$26.00
	Ethernet cable, 10 m PVC	E21137	•	4 1000	straight/right angle, 5 m PUR	EVC734	\$32.00
	Ethernet cable, 20 m PVC	E12423	\$137.00		straight/right angle, 10 m PUR	EVC735	\$40.00
M12 P	ower Cables				straight/right angle, 20 m PUR	EVC736	\$51.00
	Straight, 5 m PUR	EVC707	\$22.00	T-split	ter		
0	Straight, 10 m PUR	EVC708	\$27.00	-8			
22	Right angle, 5 m PUR	EVC712	\$22.00	•	T-splitter M12	EBC116	\$25.00
	Right angle, 10 m PUR	EVC713	\$27.00				



Company







Capacitive



Cylinder/valve



lasers/fiber optics Application specific

Photoelectrics/



Distance /



118 - 119

Ultrasonic



Encoders /

Speed monitors



2D/3D

inspection

- 21



56 - 61

62 - 71

72 - 111

112 - 117

120 - 127

128 - 143

List Price (1-pc.)

\$249.00

\$334.00

\$286.00

\$334.00

**List Price** 

(1-pc.)

\$19.00

\$12.00

**List Price** 

(1-pc.)

\$24.00

\$26.00

\$32.00 \$40.00

\$51.00

\$24.00

\$26.00

\$32.00

\$40.00

\$51.00

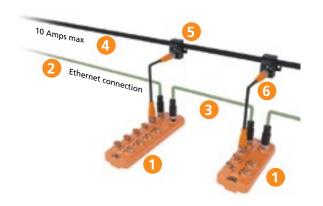
**EVC732** 

**EVC733** 

**EVC734** 

**EVC735** 

**EVC736** 



Reverse polarity protected, black EPDM, 100 m

Reverse polarity protected, black TPE, 100 m

# Standard Line – power supply distribution with flat cables

- Standard Line masters with 4 or 8 configurable ports, IO-Link, digital inputs or digital outputs (< 200mA)</li>
- Standard M12 power connection reduces cost of power connection (up to 4A)
- IO-Link 1.1 compatible with COM1, COM2, COM3
- 2 Ethernet ports 10/100 Base-TX with integrated switch

straight/right angle, 1 m PUR

straight/right angle, 2 m PUR

straight/right angle, 5 m PUR

straight/right angle, 10 m PUR

straight/right angle, 20 m PUR

 IO-Link Masters and sensors are configurable via LR Device software

Туре	Description			Inter	face	Part No.
IO-Link	Master block					
(10)	4-port IO-Link master	, IP67		Profinet		
*63*	8-port IO-Link master, IP67			Prof	inet	AL110
0010	4-port IO-Link master	, IP67		Etheri	net/IP	AL112
	8-port IO-Link master	, IP67		Etheri	net/IP	AL112
M12 to	RJ45 Ethernet Patchcords			5 Flat cal	ole to M12 taps	
Туре	Description	Part No.	List Price (1-pc.)	Туре	Description	Pa No
War and the same of the same o	Cross-over patchcord, 2 m PVC	E11898	\$45.00	\$0	FC insulation displacement connector	E704
	Cross-over patchcord, 5 m PUR	E18422	\$54.00	<b>A</b>		
6	Cross-over patchcord, 10 m PUR/PC	E18423	\$69.00	-	FC insulation displacement connector	E704
M12 to	M12 Ethernet Patchcords			6 M12 P	ower Patch cables	
	Ethernet cable, 0.5 m PVC	E12422	\$57.00	Type	Description	Pai No
//	Ethernet cable, 0.5 m PVC Ethernet cable, 2 m PVC	E12422 E21138	\$57.00 \$88.00	Туре	•	No
			• • • • • • • • • • • • • • • • • • • •	Туре	straight/straight, 1 m PUR	EVC
	Ethernet cable, 2 m PVC	E21138	\$88.00	Туре	straight/straight, 1 m PUR straight/straight, 2 m PUR	EVC
	Ethernet cable, 2 m PVC Ethernet cable, 5 m PVC	E21138 E21139	\$88.00 \$95.00	Туре	straight/straight, 1 m PUR	No

E74015


E74215

\$229.00

\$438.00

RF identification Safety AS-i Safety Diagnostic Power Cordset Pressure Flow Level Temperature products network systems systems supplies solutions 192 - 207 144 - 155 156 - 175 208 - 225 226 - 239 240 - 251 252 - 253 254 - 259 264 - 277






# Power Line – Power supply distribution with daisy-chain power supply

- Power Line masters with 4 or 8 configurable ports, IO-Link, digital inputs or digital outputs (< 200mA)</li>
- Integrated fieldbus switch for daisy chaining modules
- Innovative M12 T-coded cables can be daisy-chained between modules; rated up to 12A.
- IO-Link 1.1 compatible with COM1, COM2, COM3
- 2 Ethernet ports 10/100 Base-TX with integrated switch
- IO-Link Master and sensors are configurable via LR Device software

Туре	Description			Inter	face	Part No.	List Price (1-pc.)
IO-Link	Master block						
190	4-port IO-Link mas	ster		Prof	inet	AL1200	\$321.00
8008	8-port IO-Link mas	8-port IO-Link master Profinet		AL1202	\$375.00		
8058	4-port IO-Link mas	ster		Ether	net/IP	AL1220	\$321.00
	8-port IO-Link mas	ster		Ether	net/IP	AL1222	\$375.00
M12 to	RJ45 Ethernet Patchcords			4 M12 T-C	oded Power Patchcords		
Туре	Description	Part No.	List Price (1-pc.)	Туре	Description	Part No.	List Price (1-pc.)
11	6	<b>544000</b>	445.00		60 V AC, PUR, 0.5 m	E12425	\$58.00
1	Cross-over patchcord, 2 m PVC	E11898	\$45.00		60 V AC, PUR, 2 m	E12426	\$67.00
16	Cross-over patchcord, 5 m PUR	E18422	\$54.00	(B) (1)	60 V AC, PUR, 5 m	E12427	\$85.00
6	Cross-over patchcord, 10 m PUR/PC	E18423	\$69.00		60 V AC, PUR, 10 m	E12428	\$115.00
M12 to	M12 Ethernet Patchcords				60 V AC, PUR, 20 m	E12429	\$174.00
	Ethernet cable, 0.5 m PVC	E12422	\$57.00	M12 T-C	oded Power Cables		
	Ethernet cable, 2 m PVC	E21138	\$88.00		TPU, 2 m	E12430	\$39.00
0 0	Ethernet cable, 5 m PVC	E21139	\$95.00	0	TPU, 5 m	E18519	\$55.00
	Ethernet cable, 10 m PVC	E21137	\$117.00				
	Ethernet cable, 20 m PVC	E12423	\$137.00				



10-Link – Accessories Accessories



#### **Accessories**

- Expand the functionality of IO-Link masters with IO-Link hubs, displays and converters
- LineRecorder Device software for easy parameter configuration of IO-Link sensors and masters

Туре	Description	Part No.	List Price (1-pc.)
O-Link Hubs	<b>5</b>		
<b>5540</b>	Input hub – 4-ports; capable of 8 inputs, IP67	AL2400	\$116.00
<del>      </del>	Input hub – 8-ports; capable of 16 inputs, IP67	AL2401	\$141.00
100 mm	Output hub – 6-ports; capable of 12 outputs, IP67	AL2330	\$180.00
0 0 0 0 0 0 0 0 0 0 0 0 0 0 0 0 0 0 0	Output hub – 6-ports; capable of 12 outputs, IP69K	AL2230	\$208.00
Configuratio	on Software		
	LineRecorder Device, software for remote parameter setting and monitoring of all connected sensors. Automatically identifies all IO-Link masters and IO-Link sensors within the ethernet network. Decreases commissioning time; Optimizes the device replacement process; Easy graphical visuals.	QA0011	\$110.00
0-10	USB IO-Link master cable for parameter setting	E30390	\$367.00
•	Memory plug to store sensor's parameters for easy upload without a computer	E30398	\$51.00
O-Link Displ	lay		
	Module displays process values of ifm IO-Link sensors – includes full graphic TFT display – mounts in-line	E30430	\$140.00
O-Link Conv	verter		
ed <b>ill</b> e	Compact device converts 420 mA analog signal to IO-Link communication, M12 connection	DP2200	\$118.00

#### Who developed IO-Link?

*IO-Link is a consortium* of sensors and plc manufacturers dedicated to unlocking the trapped data in sensors. The main goal of the consortium is to enable users to extract sensor intelligence without adding cost.



142 - 153




154 - 173





Flow







224 - 237



Safety

systems



250 - 251





252 - 257





Cordset

262 - 275



- Inductive sensors with the longest sensing ranges in the market
- Sensing technology provides same sensing range for all target materials
- Industry standard M12, M18 and M30 diameter housings fit a variety of industrial automation applications
- Wide temperature range for application flexibility
- Robust metal housings are tested to withstand harsh environments and are rated IP 68/69K

# Sensors with extended sensing ranges detect all metals – set new price/performance benchmark

**NEW!** ifm's new line of inductive proximity sensors offers an ideal combination of features, performance and value. The IFS, IGS and IIS Series new technology sensors have extended sensing ranges that enable the sensor to be mounted farther away from a target. This prevents mechanical damage to the sensor from physical impact. The IIS Series has up to 30 mm range, the longest sensing range on the market today.

#### K factor 1 sensing technology

Standard proximity sensors have correction factors for sensing ranges depending on the target material. For example, the range for an aluminum target compared to a mild steel target is reduced by 60%. The K=1 technology sensors have a correction factor of one for all metals. The ifm "S" Series inductive sensors provide an equal range for aluminum and mild steel targets.


#### Designed for reliable sensing

These sensors resist shock, vibration and electrical noise. They are rated IP68/IP69K against water ingress and resist oils and coolants used in harsh applications.

They feature a high switching frequency and reliably sense metal targets in high speed applications. Moreover, they incorporate a technology that allows them to ignore magnetic fields that can cause false triggers. With a wide temperature range of -40 to 185 °F, the Series "S" inductive sensors can be applied in many applications.



High performance and a low price point, ifm's IFS, IGS and IIS Series inductive sensors can be used as a plant standard—not just a solution for harsh applications.





# **Product** + accessory selector

Туре	Dimensions (mm)	Sensing Range	No. of Wires	Output Function	Supply Voltage (V DC)	Switching Frequency (Hz)	Max Load Current (mA)	Electrical Connection	Part No.	List Price (1-pc.)
1	M8 / L = 40	3 mm flush	3	PNP, N.O.	1030	2000	100	M8 Pico DC	IES200	\$51.00
T	M8 / L = 40	6 mm nonflush	3	PNP, N.O.	1030	2000	100	M8 Pico DC	IES201	\$51.00
	M12 / L = 45	4 mm flush	3	PNP, N.O.	1030	2000	100	M12 Micro DC	IFS297	\$48.00
	M12 / L = 45	8 mm nonflush	3	PNP, N.O.	1030	2000	100	M12 Micro DC	IFS298	\$48.00
	M12 / L = 45	10 mm nonflush	3	PNP, N.O.	1030	2000	100	M12 Micro DC	IFS299	\$48.00
	M12 / L = 60	4 mm flush	3	PNP, N.O.	1030	2000	100	M12 Micro DC	IFS304	\$48.00
	M12 / L = 60	8 mm nonflush	3	PNP, N.O.	1030	2000	100	M12 Micro DC	IFS305	\$48.00
	M12 / L = 60	10 mm nonflush	3	PNP, N.O.	1030	2000	100	M12 Micro DC	IFS306	\$48.00
	M18 / L = 45	8 mm flush	3	PNP, N.O.	1030	2000	100	M12 Micro DC	IGS287	\$48.00
	M18 / L = 45	12 mm nonflush	3	PNP, N.O.	1030	2000	100	M12 Micro DC	IGS288	\$48.00
	M18 / L = 45	15 mm nonflush	3	PNP, N.O.	1030	2000	100	M12 Micro DC	IGS289	\$48.00
W	M18 / L = 60	8 mm flush	3	PNP, N.O.	1030	2000	100	M12 Micro DC	IGS290	\$48.00
	M18 / L = 60	12 mm nonflush	3	PNP, N.O.	1030	2000	100	M12 Micro DC	IGS291	\$48.00
	M18 / L = 60	15 mm nonflush	3	PNP, N.O.	1030	2000	100	M12 Micro DC	IGS292	\$48.00
	M30 / L = 45	15 mm flush	3	PNP, N.O.	1030	2000	100	M12 Micro DC	IIS281	\$60.00
	M30 / L = 60	15 mm flush	3	PNP, N.O.	1030	2000	100	M12 Micro DC	IIS282	\$60.00
The state of the s	M30 / L = 60	22 mm nonflush	3	PNP, N.O.	1030	2000	100	M12 Micro DC	IIS283	\$60.00
	M30 / L = 60	30 mm nonflush	3	PNP, N.O.	1030	2000	100	M12 Micro DC	IIS284	\$60.00

#### Cordsets

Туре	Description	Part No.	List Price (1-pc.)
	M8 Pico DC (3-pin) 2 m, PUR	EVC141	\$14.00
63	M8 Pico DC (3-pin) 5 m, PUR	EVC142	\$17.00
	M8 Pico DC (3-pin) 2 m, PUR	EVC144	\$14.00
	M8 Pico DC (3-pin) 5 m, PUR	EVC145	\$17.00


Туре	Description	Part No.	List Price (1-pc.)
	M12 Micro DC (4-pin) 2 m, PUR	EVC001	\$11.00
0	M12 Micro DC (4-pin) 5 m, PUR	EVC002	\$15.00
-	M12 Micro DC (4-pin) 2 m, PUR	EVC004	\$11.00
-	M12 Micro DC (4-pin) 5 m, PUR	EVC005	\$15.00

#### **Technical Specs**

Protection
Operating temperature
Leakage current
Housing material

IP 68, IP 69K -40...185 °F (-40...85 °C) < 20 mA Housing: 316 stainless steel Active face: LCP







- Stainless steel housing and sensor face withstand physical damage in industrial automation applications
- Sensor design dramatically extends life-in-application by a factor of 15 compared to plastic face sensors
- Extended sensing ranges increase distance between the sensor and target which increases uptime
- Permanent laser-etched part numbers will not wear off over time
- 360° ring LED for status indication

### Metal face technology design dramatically improves life-in-application and increases production uptime



Metal face technology can dramatically extend life-in-application for the sensor. In industrial automation applications, plastic sensors can fail from liquid ingress, damage from target impact, and overall wear from high shock and vibration.

ifm's non-contact, zero-leak, all-metal sensors are so robust that they may outlast the life of your machines! Our highly durable, stainless steel sensors are completely sealed against ingress and carry protection ratings of IP67, IP68 and IP69K.

ifm metal face sensors offer reliable performance and durability in tough industrial



applications. Stainless steel construction extends the sensor's life-in-application by a factor of 15 compared to teflon or plastic face sensors. ifm metal face sensors increase plant uptime, and its price point is the best value in the market.

The stainless steel sensors are subjected to a variety of tests that insure reliable performance in application.

- Stainless steel sensor face and housing withstand damage from machining process and moisture ingress.
- Sensor design extends life-in-application by a factor of 15.
- Extended sensing range increases the distance between the sensor and the target.

#### Can be used in oils and coolants

Stainless steel sensor face and housing withstand damage from impact, resulting in extended sensor life.

Extended sensing range increases the distance between the sensor and target.

Recessed inductive coil is surrounded with hard resin to protect the coil from damage.

PCB design for electronic components is encased by soft resin that allows the PCB to flex and contract with temperature fluctuations.

Weld field immune electronics ignores electromagnetic interference.

Permanent laser-etched part numbers will not wear off over time.

O-ring seal at connection point is covered by hard resin to prevent ingress and ensure zero-leak design.

360° ring LED design indicates power and output.



Cvlinder / valve

Distance / Ultrasonic lasers/fiber optics Application specific Speed monitors



2D/3D inspection





Company









Capacitive





72 - 111

Photoelectrics/







118 - 119

120 - 127

Encoders /









# **Product** + accessory selector

Туре	Dimensions Flush (mm)	Sensing Range	No. Wires	Output Function	Supply Voltage (V DC)	Switching Frequency (Hz)	Max Load Current (mA)	Electrical Connection	Part No.	List Price (1-pc.)
A	M8 / L = 50	2 mm flush	3	PNP, N.O.	1036	100	100	M8 Pico DC	IEC201	\$66.00
Ŧ	M8 / L = 50	2 mm flush	3	PNP, N.O.	1036	100	100	M8 Pico DC	IEC202	\$66.00
1	M8 / L = 60	2 mm flush	3	PNP, N.O.	1036	100	100	M8 Pico DC	IEC200	\$66.00
	M12 / L = 45	4 mm flush	3	PNP, N.O.	1030	100	100	M12 Micro DC	IFC275	\$64.00
4	M12 / L = 60	3 mm flush	3	PNP, N.O.	1036	100	100	M12 Micro DC	IFC258	\$64.00
THE STATE OF	M12 / L = 60	3 mm flush	3	NPN, N.O.	1036	100	100	M12 Micro DC	IFC266	\$64.00
	M12 / L = 70	6 mm nonflush	3	PNP, N.O.	1036	500	100	M12 Micro DC	IFT245	\$71.00
	M12 / L = 70	6 mm nonflush	3	NPN, N.O.	1036	500	100	M12 Micro DC	IFT246	\$71.00
	M18 / L = 45	8 mm flush	3	PNP, N.O.	1030	100	100	M12 Micro DC	IGC258	\$66.00
4	M18 / L = 70	5 mm flush	3	PNP, N.O.	1036	100	100	M12 Micro DC	IGC248	\$66.00
Till .	M18 / L = 70	5 mm flush	3	NPN, N.O.	1036	100	100	M12 Micro DC	IGC252	\$66.00
W	M18 / L = 70	12 mm nonflush	3	PNP, N.O.	1036	500	100	M12 Micro DC	IGT249	\$73.00
	M18 / L = 70	12 mm nonflush	3	NPN, N.O.	1036	500	100	M12 Micro DC	IGT250	\$73.00
	M30 / L = 50	15 mm flush	3	PNP, N.O.	1030	50	100	M12 Micro DC	IIC233	\$71.00
	M30 / L = 70	10 mm flush	3	PNP, N.O.	1036	50	100	M12 Micro DC	IIC224	\$71.00
	M30 / L = 70	10 mm flush	3	NPN, N.O.	1036	50	100	M12 Micro DC	IIC226	\$71.00
4	M30 / L = 70	25 mm nonflush	3	PNP, N.O.	1036	250	100	M12 Micro DC	IIT231	\$77.00
	M30 / L = 70	25 mm nonflush	3	NPN, N.O.	1036	250	100	M12 Micro DC	IIT232	\$77.00

#### **Cordsets**

Туре	Description	Part No.	List Price (1-pc.)
	M8 Pico DC (3-pin) 2 m, PUR	EVC141	\$14.00
<b>W</b>	M8 Pico DC (3-pin) 5 m, PUR	EVC142	\$17.00
	M8 Pico DC (3-pin) 2 m, PUR	EVC144	\$14.00
	M8 Pico DC (3-pin) 5 m, PUR	EVC145	\$17.00

Туре	Description	Part No.	List Price (1-pc.)
	M12 Micro DC (4-pin) 2 m, PUR	EVC001	\$11.00
0	M12 Micro DC (4-pin) 5 m, PUR	EVC002	\$15.00
60	M12 Micro DC (4-pin) 2 m, PUR	EVC004	\$11.00
-	M12 Micro DC (4-pin) 5 m, PUR	EVC005	\$15.00

#### Accessories see page 27

#### **Technical Specs**

Protection: Part Nos. IEC200, IEC201, IEC202, IFC258, ifC266, IGC248, IGC252, IIC224, IIC226: IP67 / IP68

Part Nos. IFC275, IFT245, IFT246, IGC258, IGT249, IGT250, IIT231, IIT232: IP68 / IP69K Part Nos. IEC200, IEC201, IEC202, IFC258, IFC266, IGC248: -13...158 °F (-25...70 °C)

Operating temp: Part Nos. IFT245, IFT246, IGT249, IGT250, IIT231, IIT232: 32... 212 °F (0... 100 °C)

Part Nos. IFC275, IGC258, IIC233: -40...185 °F (-40...85 °C)

Leakage current: Negligible

Housing material: Housing: high-grade stainless steel; Active face: high-grade stainless steel;

Lock nuts: high-grade stainless steel;

Connector housing: TPU

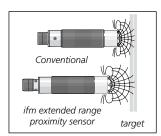
Connector coupling nut: nickel plated brass

Safety Technology	Process Sensors				Industrial Networks	5	ID Systems	Machine Condition	Power Supplies	Wiring Technology
Safety products	Pressure	Flow	Level	Temperature	AS-i network	Safety systems	RF identification systems	Diagnostic systems	Power supplies	Cordset solutions
			<b>F</b>			<b>&amp;</b>		•		
144 - 155	156 - 175	176 - 191	192 - 207	208 - 225	226 - 239	240 - 251	252 - 253	254 - 259	260 - 263	264 - 277



- Extended sensing ranges reduce failure from mechanical damage and increase uptime
- Available in both short and long body lengths
- Wider temperature range of -40...185 °F for greater application flexibility
- Robust industry standard housings are rated IP68 / IP69K and reliably perform in environments with oils and coolants
- Four bright LEDs provide 360-degree visibility for status indication and make troubleshooting in applications easy

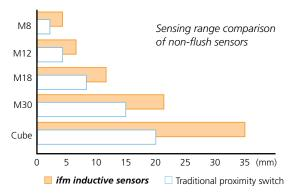
# Sensor with extended range reduces failures from mechanical damage

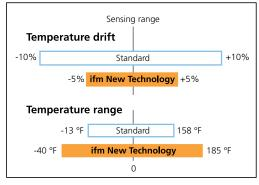


**NEW!** ifm's new line of inductive sensors offers an ideal combination of features, performance and value. A newly patented design provides less temperature drift over a wider temperature range. This improves sensing range tolerance to  $\pm 5\%$ .


The sensors resist shock, vibration and electrical noise. They are rated IP68/IP69K against water ingress and resist oils and coolants used in harsh applications.

ifm's new technology sensors incorporate extended sensing ranges that enable the sensor to be mounted farther away from a target. This prevents mechanical damage to the sensor from physical impact.





Many variables affect sensing range such as temperature. ifm's newly patented design provides a sensor with less temperature drift over a wider temperature range. This improves sensing range tolerance to  $\pm$  5% and enables more reliable detection of metal targets.







# **Product** + accessory selector

Dimensions Short body (mm)	Dimensions Long body (mm)	Sensing Range	No. of Wires	Output Function	Switching Frequency (Hz)	Part No. Short body	Part No. Long body	List Price (1-pc.)
-	M8 / L = 62	2 mm, flush	3	DC PNP, N.O.	1000	-	IE5312	\$49.00
-	M8 / L = 62	4 mm, nonflush	3	DC PNP, N.O.	300	-	IE5288	\$45.00
M12 / L = 45	M12 / L = 60	4 mm, flush	3	DC PNP, N.O.	700	IFS244	IFS240	\$46.00
M12 / L = 45	M12 / L = 60	7 mm, nonflush	3	DC PNP, N.O.	700	IFS245	IFS241	\$46.00
M12 / L = 45	M12 / L = 60	4 mm, flush	3	DC NPN, N.O.	700	IFS246	IFS242	\$46.00
M12 / L = 45	M12 / L = 60	7 mm, nonflush	3	DC NPN, N.O.	700	IFS247	IFS243	\$46.00
M18 / L = 45	M18 / L = 60	8 mm, flush	3	DC PNP, N.O.	400	IGS236	IGS232	\$48.00
M18 / L = 45	M18 / L = 60	12 mm, nonflush	3	DC PNP, N.O.	300	IGS237	IGS233	\$48.00
M18 / L = 45	M18 / L = 60	8 mm, flush	3	DC NPN, N.O.	400	IGS238	IGS234	\$48.00
M18 / L = 45	M18 / L = 60	12 mm, nonflush	3	DC NPN, N.O.	300	IGS239	IGS235	\$48.00
M30 / L = 50	M30 / L = 60	15 mm, flush	3	DC PNP, N.O.	100	IIS230	IIS226	\$58.00
M30 / L = 50	M30 / L = 60	22 mm, nonflush	3	DC PNP, N.O.	100	IIS231	IIS227	\$58.00
M30 / L = 50	M30 / L = 60	15 mm, flush	3	DC NPN, N.O.	100	IIS232	IIS228	\$58.00
M30 / L = 50	M30 / L = 60	22 mm, nonflush	3	DC NPN, N.O.	100	IIS233	IIS229	\$58.00

Note: PNP N.C. and NPN N.C. versions also available, call 800-441-8246.

#### **Optional Accessories**

Туре	Description	Part No.	List Price (1-pc.)
	Snap clamp for 8 mm sensor	E11521	\$8.00
	Snap clamp for 12 mm sensor	E11047	\$8.00
	Snap clamp for 18 mm sensor	E11048	\$8.00
	Snap clamp for 30 mm sensor	E11049	\$8.00
0	L-bracket for 8 mm sensor	U20304	\$6.00
	L-bracket for 12 mm sensor	U20301	\$6.00
-	L-bracket for 18 mm sensor	U20302	\$6.00
	L-bracket for 30 mm sensor	U20303	\$6.00

#### **Cordsets**

Туре	Description	Part No.	List Price (1-pc.)
	M12 Micro DC (4-pin) 2 m, PUR	EVC001	\$11.00
0	M12 Micro DC (4-pin) 5 m, PUR	EVC002	\$15.00
	M12 Micro DC (4-pin) 10 m, PUR	EVC003	\$19.00
	M12 Micro DC (4-pin) 2 m, PUR	EVC004	\$11.00
0	M12 Micro DC (4-pin) 5 m, PUR	EVC005	\$15.00
	M12 Micro DC (4-pin) 10 m, PUR	EVC006	\$19.00

#### **Technical Specs**

Operating voltage: 10... 30 VDC; except Part Nos. IE5288 and IE5312: 10...36 VDC Protection: IP65, IP67, IP68, IP69K; except Part Nos. IE 5288 and IE5312: IP67

Temperature: -40...185 °F (-40...85 °C); except Part Nos. IE5288 and IE5312: -13...158 °F (-25...70 °C)

Leakage current: Negligible

Housing materials: Brass plated with white bronze, PBT, PEI; except Part No. IE5288 brass plated with white bronze, CO-PC,

Part No. IE5312 brass plated with white bronze, LCP

Electrical connection: M12; except Part No. IE5288 200 mA and IE5312 250 mA

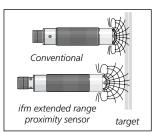
Maximum load current: 100mA

Safety Technology	Process Sensors				Industrial Networks	s	ID Systems	Machine Condition	Power Supplies	Wiring Technology
Safety products	Pressure	Flow	Level	Temperature	AS-i network	Safety systems	RF identification systems	Diagnostic systems	Power supplies	Cordset solutions
			<b>F</b>			<b>&amp;</b>		•		
144 - 155	156 - 175	176 - 191	192 - 207	208 - 225	226 - 239	240 - 251	252 - 253	254 - 259	260 - 263	264 - 277



- Extended sensing ranges reduce failure from mechanical damage and increase uptime
- Available in both short and long housing lengths
- Wider temperature range of -40...185 °F for greater application flexibility
- Robust industry standard housings are rated IP68 / IP69K and reliably perform in environments with oils and coolants
- Bright LED provides 360-degree visibility for status indication and make troubleshooting in applications easy

# Prewired sensors with extended range reduce failures from mechanical damage




**NEW!** ifm's new line of prewired inductive sensors offers an ideal combination of features, performance and value. A newly patented design provides less temperature drift over a wider temperature range. This improves sensing range tolerance to  $\pm 5\%$ .

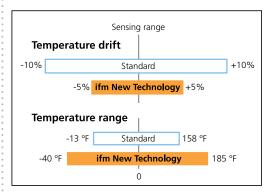
The sensors resist shock, vibration and electrical noise. They are rated IP68/IP69K against water ingress and resist oils and coolants used in harsh applications.

ifm's new technology sensors incorporate extended sensing


ranges that enable the sensor to be mounted farther away from a target. This prevents mechanical damage to the sensor from physical impact.



New bright LED offers excellent visibility of the LED from all directions.



Many variables affect sensing range such as temperature. ifm's newly patented design provides a sensor with less temperature drift over a wider temperature range. This improves sensing range tolerance to  $\pm$  5% and enables more reliable detection of metal targets.





# **Product** + accessory selector

Dimensions Short body (mm)	Dimensions Long body (mm)	Sensing Range	No. of Wires	Output Function	Switching Frequency (Hz)	Part No. Short body	Part No. Long body	List Price (1-pc.)
M12 / L = 40	M12 / L = 60	4 mm, flush	3	DC PNP, N.O.	700	IFS256	IFS252	\$48.00
M12 / L = 40	M12 / L = 60	7 mm, nonflush	3	DC PNP, N.O.	700	IFS257	IFS253	\$48.00
M12 / L = 40	M12 / L = 60	4 mm, flush	3	DC NPN, N.O.	700	IFS258	IFS254	\$48.00
M12 / L = 40	M12 / L = 60	7 mm, nonflush	3	DC NPN, N.O.	700	IFS259	IFS255	\$48.00
M18 / L = 40	M18 / L = 60	8 mm, flush	3	DC PNP, N.O.	400	IGS248	IGS244	\$50.00
M18 / L = 40	M18 / L = 60	12 mm, nonflush	3	DC PNP, N.O.	300	IGS249	IGS245	\$50.00
M18 / L = 40	M18 / L = 60	8 mm, flush	3	DC NPN, N.O.	400	IGS250	IGS246	\$50.00
M18 / L = 40	M18 / L = 60	12 mm, nonflush	3	DC NPN, N.O.	300	IGS251	IGS247	\$50.00
M30 / L = 45	M30 / L = 60	15 mm, flush	3	DC PNP, N.O.	100	IIS242	IIS238	\$60.00
M30 / L = 45	M30 / L = 60	22 mm, nonflush	3	DC PNP, N.O.	100	IIS243	IIS239	\$60.00
M30 / L = 45	M30 / L = 60	15 mm, flush	3	DC NPN, N.O.	100	IIS244	IIS240	\$60.00
M30 / L = 45	M30 / L = 60	22 mm, nonflush	3	DC NPN, N.O.	100	IIS245	IIS241	\$60.00

Note: PNP N.C. and NPN N.C. versions also available, call 800-441-8246

#### **Optional Accessories**

Туре	Description	Part No.	List Price (1-pc.)
	Snap clamp for 12 mm sensor	E11047	\$8.00
	Snap clamp for 18 mm sensor	E11048	\$8.00
	Snap clamp for 30 mm sensor	E11049	\$8.00
	L-bracket for 12 mm sensor	U20301	\$6.00
	L-bracket for 18 mm sensor	U20302	\$6.00
6	L-bracket for 30 mm sensor	U20303	\$6.00

#### **Technical Specs**

 Operating voltage:
 10... 30 VDC

 Protection:
 IP65, IP67, IP68, IP69K

 Temperature:
 -40...185 °F (-40...85 °C)


Leakage current: Negligible

Housing materials: Brass plated with white bronze, PBT, PEI

Electrical connection: 2 meter cable, PUR

Maximum load current: 100 mA







- Stainless steel sensor face and housing withstand damage from physical impact in the part loading process in manufacturing cells
- High temperature, weld slag resistant coating prevents weld slag from adhering to sensor
- Sensor design dramatically extends life-in-application by a factor of 15 compared to Teflon™ and plastic face sensors
- Permanent laser-etched part numbers will not wear off over time

### High performance at a good value

ifm's metal face sensors are designed and tested to provide reliable position detection in the toughest welding and metal stamping applications. The stainless steel sensor face and housing withstand damage from physical impact in the part loading process in manufacturing cells. A high temperature weld slag resistant coating prevents weld slag from adhering to the sensor, eliminating abrasive cleaning techniques.

#### The right combination of price and performance

Priced lower than competing metal-faced sensors, ifm's sensors are an exceptional benchmark for value. High performance, longer life-in-application and a low price point. The ifm metal face sensors can now be used as a plant standard – not just a solution for harsh applications.



**Challenge**Plastic and teflon sensors life expectancies are reduced from weld-slag

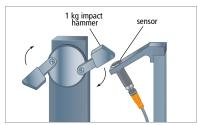
tancies are reduced from weld-slag build-up and physical impact from the part-loading process in manufacturing cells.



Solution

The ifm metal forming sensor's stainless steel construction and high temperature weld-slag resistant coating withstands damage from impact and weld slag build-up.

# Designed and tested to increase life-in-application




#### ifm Impact Test

Sensors are hit twice every second by a 1 kg hammer. This represents the force of a large part being loaded in a cell. ifm's sensors can withstand 500,000 impacts compared to plastic face sensors that failed after 32,000 impacts.



ifm Abrasion Test

Sensors are scoured with wire wheel brushes for 1 million passes to simulate abrasive cleaning processes.







# **Product** + accessory selector

Dimensions (mm)	Sensing Range	No. of Wires	Output Function	Supply Voltage (V DC)	Switching Frequency (Hz)	Max Load Current (mA)	Sensor Termination	Part No.	List Price (1-pc.)
M8 / L = 60	2 mm flush	3	PNP, N.O.	1036	100	100	M12 Micro DC	IER200	\$69.00
M8 / L = 60	2 mm flush	3	NPN, N.O.	1036	100	100	M12 Micro DC	IER201	\$69.00
M12 / L = 45	4 mm flush	3	PNP, N.O.	1030	2	100	M12 Micro DC	IFR207	\$65.00
M12 / L = 60	4 mm flush	3	NPN, N.O.	1036	2	100	M12 Micro DC	IFR202	\$65.00
M18 / L = 45	8 mm flush	3	PNP, N.O.	1030	2	100	M12 Micro DC	IGR207	\$67.00
M18 / L = 70	6 mm flush	3	NPN, N.O.	1036	2	100	M12 Micro DC	IGR202	\$67.00
M30 / L = 45	15 mm flush	3	PNP, N.O.	1030	2	100	M12 Micro DC	IIR207	\$70.00
M30 / L = 70	12 mm flush	3	NPN, N.O.	1036	2	100	M12 Micro DC	IIR202	\$72.00

#### **Optional Accessories**

Type	Description	Part No.	List Price (1-pc.)
-	L-bracket for 8 mm sensor	U20304	\$6.00
	L-bracket for 12 mm sensor	U20301	\$6.00
MINISTER A	L-bracket for 18 mm sensor	U20302	\$6.00
0	L-bracket for 30 mm sensor	U20303	\$6.00

#### **Cordsets**

Туре	Description	Part No.	List Price (1-pc.)
	M12 Micro DC (4-pin) 2 m, PUR	EVW001	\$17.00
000	M12 Micro DC (4-pin) 5 m, PUR	EVW002	\$22.00
	M12 Micro DC (4-pin) 10 m, PUR	EVW003	\$27.00
	M12 Micro DC (4-pin) 2 m, PUR	EVW004	\$17.00
	M12 Micro DC (4-pin) 5 m, PUR	EVW005	\$22.00
	M12 Micro DC (4-pin) 10 m, PUR	EVW006	\$27.00

ifm cordsets are designed and tested for metal forming applications. Cable material is rated for high temperatures and coupling nuts feature a weld-slag resistant coating.



Can't find the right sensor for your application, call 800-441-8246 or visit www.ifm.com/us

#### **Technical Specs**

Protection: IP67; except IFR207, IGR207, IIR207: IP68 / IP69K

Operating temperature: 32...185 °F (0...85 °C); except IFR207, IGR207, IIR207: -40...185 °F (-40... 85 °C)

Leakage current: Negligible

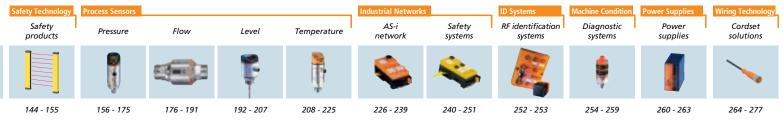
Housing material: Housing: high-grade stainless steel, weld-slag resistant coating

Active face: high-grade stainless steel, weld-slag resistant coating

Connector: PA

Lock nuts: high-grade stainless steel, weld-slag resistant coating







- Stainless steel sensor face and housing withstand damage from physical impact in the part loading process in manufacturing cells
- High temperature, weld slag resistant coating prevents weld slag from adhering to sensor
- 2-wire DC sensor with PNP or NPN programmable output
- Flexible wiring options directly replace 3-wire PNP and 3-wire NPN sensors

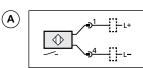
# Withstands damage from physical impact in manufacturing cells



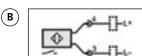
ifm's metal face sensors are designed and tested to provide reliable position detection in the toughest welding and metal stamping applications. The stainless steel sensor face and housing withstand damage from physical impact in the part loading process in manufacturing cells. A high temperature weld slag resistant coating prevents weld slag from adhering to the sensor, eliminating abrasive cleaning techniques.

#### **Directly replaces 3-wire sensors**

ifm has designed sensors to provide flexible wiring solutions for our customers. These 2-wire sensors can directly replace 3-wire sensors

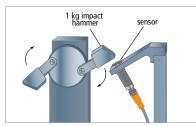


2-wire to directly replace 3-wire PNP



2-wire to directly replace 3-wire NPN

# Designed and tested to increase life-in-application



#### ifm Impact Test

Sensors are hit twice every second by a 1 kg hammer. This represents the force of a large part being loaded in a cell. ifm's sensors can withstand 500,000 impacts compared to plastic face sensors that failed after 32,000 impacts.



ifm Abrasion Test

Sensors are scoured with wire wheel brushes for 1 million passes to simulate abrasive cleaning processes.

2D/3D Photoelectrics/ Encoders / Cvlinder / valve Distance / Company 🔕 IO-l ink Inductive Capacitive Ultrasonic lasers/fiber optics Application specific Speed monitors inspection 22 - 55 56 - 61 72 - 111 112 - 117 118 - 119 120 - 127 128 - 143





# **Product** + accessory selector

Dimensions (mm)	Sensing Range	No. of Wires	Output Function	Supply Voltage (V DC)	Switching Frequency (Hz)	Max Load Current (mA)	Electrical Connection	Part No.	List Price (1-pc.)
A Uses Pins 1	and 4 · Can dir	ectly rep	lace 3-wire PNP	sensors					
M8 / L = 45	2 mm flush	2	PNP/NPN, N.O.	1036	150	100	M12 0.3 m pigtail	IER203	\$66.00
M12 / L = 40	4 mm flush	2	PNP/NPN, N.O.	1036	75	100	M12 0.3 m pigtail	IFR203	\$66.00
M18 / L = 40	6 mm flush	2	PNP/NPN, N.O.	1036	50	100	M12 0.3 m pigtail	IGR203	\$71.00
M30 / L = 40	12 mm flush	2	PNP/NPN, N.O.	1036	25	100	M12 0.3 m pigtail	IIR203	\$82.00
B Uses Pins 3	and 4 • Can di	rectly rep	lace 3-wire NPN	sensors					
M8 / L = 45	2 mm flush	2	PNP/NPN, N.O.	1036	150	100	M12 0.3 m pigtail	IER206	\$66.00
M12 / L = 40	4 mm flush	2	PNP/NPN, N.O.	1036	75	100	M12 0.3 m pigtail	IFR206	\$66.00
M18 / L = 40	6 mm flush	2	PNP/NPN, N.O.	1036	50	100	M12 0.3 m pigtail	IGR206	\$71.00
M30 / L = 40	12 mm flush	2	PNP/NPN, N.O.	1036	25	100	M12 0.3 m pigtail	IIR206	\$82.00

#### **Optional Accessories**

Туре	Description	Part No.	List Price (1-pc.)
	L-bracket for 8 mm sensor	U20304	\$6.00
	L-bracket for 12 mm sensor	U20301	\$6.00
MINISTER A	L-bracket for 18 mm sensor	U20302	\$6.00
10	L-bracket for 30 mm sensor	U20303	\$6.00

#### **Cordsets**

Туре	Description	Part No.	List Price (1-pc.)
W. Control	M12 Micro DC (4-pin) 2 m, PUR	EVW001	\$17.00
	M12 Micro DC (4-pin) 5 m, PUR	EVW002	\$22.00
	M12 Micro DC (4-pin) 10 m, PUR	EVW003	\$27.00
	M12 Micro DC (4-pin) 2 m, PUR	EVW004	\$17.00
	M12 Micro DC (4-pin) 5 m, PUR	EVW005	\$22.00
	M12 Micro DC (4-pin) 10 m, PUR	EVW006	\$27.00

ifm cordsets are designed and tested for metal forming applications. Cable material is rated for high temperatures and coupling nuts feature a weld-slag resistant coating.



Can't find the right sensor for your application, call 800-441-8246 or visit www.ifm.com/us

#### **Technical Specs**

Protection: IP67

Operating temperature: 32...185 °F (0...85 °C)

Leakage current: < 0.75 mA: Part Nos. IER203, IER206

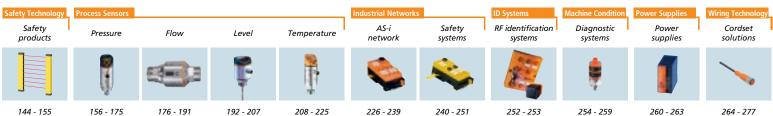
< 0.6 mA: Part Nos. IFR203, IFR206, IGR203, IGR206, IIR203, IIR206 Housing material: Housing: high-grade stainless steel, weld-slag resistant coating

Active face: high-grade stainless steel, weld-slag resistant coating

Connector: PA

Lock nuts: high-grade stainless steel, weld-slag resistant coating









- Inductive sensor with IO-Link precisely monitors target position with high linearity and repeatability
- Digital transmission of target distance eliminates analog signal drift and noise
- Additional features such as plug-and-play replacement, real-time recipe changes and diagnostic feedback
- Output function and polarity selectable via IO-Link
- Wider temperature range of -40...185 °F for greater application flexibility
- Rated IP 68 / IP 69K and reliably perform in oils and coolants environments

### Precise position sensing on machines

**NEW!** ifm's new inductive sensors with IO-Link incorporate several functions in one unit. They can be utilized as switching sensors with an adjustable switch point or target window.

The output signal can be set to normally open or normally closed and PNP or NPN switching. IO-Link also allows output on-delays and off-delays to be programmed. Additionally, these inductive sensors can be applied as a measuring system with the target distance value transmitted digitally via IO-Link.

#### **Highest precision**

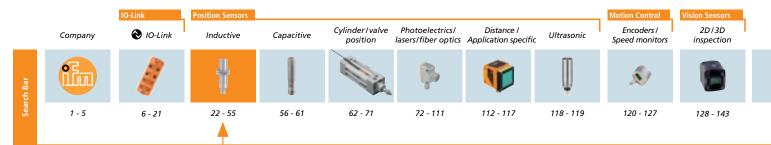
ifm's IO-Link inductive sensors can precisely detect minute changes in target position. Even spindle runout or the tension of circular or band saw blades is reliably detected.

An alarm can be set if the target leaves the target window or comes too close to the sensing face. All data acquired can be transmitted via IO-Link and recorded.

IO-Link provides the foundation for Industry 4.0 and allows the precise detection of the target with greater accuracy and maximizes overall equipment effectiveness.



Robust industry standard housings, ifm's new inductive sensors detect runout in rotating mechanical systems leading to improved tool life and higher quality manufactured parts.







Dimensions (mm)	Sensing Range (mm)	No. of Wires	Output Function Can be set via IO-Link	Supply Voltage (V DC)	Switching Frequency (Hz)	Max Load Current (mA)	Electrical Connection	Part No.	List Price (1-pc.)
M12 / L = 60	.3753.75 flush	3	PNP/NPN, N.O. / N.C.	1030	600	100	M12 DC	IF6123 😵	\$48.00
M12 / L = 60	0.77 nonflush	3	PNP/NPN, N.O. / N.C.	1030	600	100	M12 DC	IF6124 🔇	\$48.00
M18 / L = 60	0.757.5 flush	3	PNP/NPN, N.O. / N.C.	1030	300	100	M12 DC	IG6615 🗞	\$48.00
M18 / L = 60	1.313 nonflush	3	PNP/NPN, N.O. / N.C.	1030	300	100	M12 DC	IG6616 🔇	\$48.00
M30 / L = 65	1.313 flush	3	PNP/NPN, N.O. / N.C.	1030	100	100	M12 DC	115973 🔇	\$60.00
M30 / L = 65	2.323 nonflush	3	PNP/NPN, N.O. / N.C.	1030	100	100	M12 DC	115974 🔇	\$60.00
Rectangular	2.121 flush	3	PNP/NPN, N.O. / N.C.	1030	100	100	M12 DC	IM5172 🗞	\$65.00
40 x 40 mm	2.626 nonflush	3	PNP/NPN, N.O. / N.C.	1030	100	100	M12 DC	IM5173 🍣	\$65.00

## **Optional Accessories**

Туре	Description	Part No.	List Price (1-pc.)
0	L-bracket for 12 mm sensor	E10735	\$8.00
	L-bracket for 18 mm sensor	E10736	\$9.00
•	L-bracket for 30 mm sensor	E10737	\$9.00
	Snap clamp for 12 mm sensor	E11047	\$8.00
	Snap clamp for 18 mm sensor	E11048	\$8.00
	Snap clamp for 30 mm sensor	E11049	\$8.00

#### **Cordsets**

Туре	Description	Part No.	List Price (1-pc.)
	M12 Micro DC (4-pin) 2 m, PUR	EVC001	\$11.00
0	M12 Micro DC (4-pin) 5 m, PUR	EVC002	\$15.00
-	M12 Micro DC (4-pin) 2 m, PUR	EVC004	\$11.00
9	M12 Micro DC (4-pin) 5 m, PUR	EVC005	\$15.00



Can't find the right sensor for your application, call 800-441-8246 or visit www.ifm.com/us

## **Technical Specs**

Protection: IP 65, IP 66, IP 67, IP 68, IP 69K

Part Nos. IM5172 and IM5173: IP 67


Operating temperature: -40...185 °F (-40...85 °C)

Part Nos. IM5172 and IM5173: -13...176 ° F (-25...80 °C)

Leakage current: 10 mA Housing material: Coated brass

Part Nos. IM5172 and IM5173: PA

# Simple and comprehensive website Data sheets, application examples, software downloads, virtual product demos... just one click away. Place orders, tech support 800-441-8246 Visit our product catalog www.ifm.com/us Shop for products online Easy ordering via eShop





- Extended sensing ranges increase distance between the sensor and target which increases uptime
- Models with robust 316 stainless steel housings withstand aggressive oils and coolants
- Models with chip-resistant ceramic sensing faces
- K=1 sensing technology provides same sensing range for all target materials
- Industry standard M12 Micro DC connectors

## Robust sensors for oils and coolants



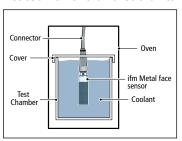
The oils and coolants used in metalworking applications can penetrate into the housing of a sensor resulting in component failure and sensing range fluctuations. Through research and experience, a number of oils and coolants were identified that were used by industry leaders.

ifm's sensors were completely submerged in these oils and coolants at a temperature of 176 °F. The sensor's zero-leak design was verified by measuring the sensing range after prolonged exposure in the chamber. The sensors passed this test with no change in sensing range characteristics.

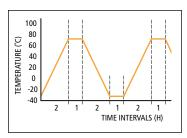
## K factor 1 sensing technology

Standard technology proximity sensors have correction factors for sensing ranges depending on the target material. For example, the range for an aluminum target compared to a mild steel target is reduced by 60%. The K=1 technology sensors have a correction factor of one for all metals. Therefore, these sensors have an equal range for aluminum and steel targets.


#### Tested for oils and coolants



High temperature IP68 coolant test Sensors are submerged in industrial oils and coolants at 176 °F. The sensors successfully pass the test and maintain sensing characteristics.



**1000-hour cycle test**Sensors are cycled between -30 °C and 70°C to apply stress on the electronic and mechanical components and to check overall design integrity.







Dimensions (mm)	Sensing Range	No. of Wires	Output Function	Supply Voltage (V DC)	Switching Frequency (Hz)	Max Load Current (mA)	Electrical Connection	Part No.	List Price (1-pc.)
Plastic face									
M12 / L = 45	4 mm flush	3	PNP, N.O.	1036	700	100	M12 Micro DC	IFC204	\$95.00
M12 / L = 60	4 mm flush	3	PNP, N.O.	1036	700	200	M12 Micro DC	IF5775	\$95.00
M12 / L = 50	7 mm nonflush	3	PNP, N.O.	1036	700	100	M12 Micro DC	IFC205	\$95.00
M12 / L = 60	7 mm nonflush	3	PNP, N.O.	1036	700	200	M12 Micro DC	IF5811	\$95.00
M18 / L = 46	8 mm flush	3	PNP, N.O.	1036	400	100	M12 Micro DC	IGC204	\$96.00
M18 / L = 72	8 mm flush	3	PNP, N.O.	1036	500	250	M12 Micro DC	IG5788	\$96.00
M18 / L = 51	12 mm nonflush	3	PNP, N.O.	1036	300	100	M12 Micro DC	IGC205	\$96.00
M18 / L = 70	12 mm nonflush	2/3	PNP/NPN, N.O.	1036	300	100	M12 Micro DC	IGC213	\$96.00
M18 / L = 72	12 mm nonflush	3	PNP, N.O.	1036	300	250	M12 Micro DC	IG5841	\$96.00
M30 / L = 50	15 mm flush	3	PNP, N.O.	1036	100	100	M12 Micro DC	IIC200	\$99.00
M30 / L = 50	22 mm nonflush	3	PNP, N.O.	1036	100	100	M12 Micro DC	IIC201	\$99.00
Ceramic face									
M12 / L = 45	4 mm flush	3	PNP, N.O.	1036	700	100	M12 Micro DC	IFC206	\$99.00
M12 / L = 70	4 mm flush	2/3	PNP/NPN, N.O.	1036	500	100	M12 Micro DC	IFC210	\$105.00
M18 / L = 46	8 mm flush	3	PNP, N.O.	1036	400	100	M12 Micro DC	IGC206	\$102.00
M18 / L = 70	8 mm flush	2/3	PNP/NPN, N.O.	1036	400	100	M12 Micro DC	IGC210	\$107.00
Ferrous only ser	nsors								
M12 / L = 60	2.5 mm flush	3	PNP, N.O.	1036	100	100	M12 Micro DC	IFC263	\$69.00
M12 / L = 60	2.5 mm flush	3	PNP, N.C.	1036	100	100	M12 Micro DC	IFC264	\$69.00
M18 / L = 70	4.5 mm flush	3	PNP, N.O.	1036	100	100	M12 Micro DC	IGC249	\$71.00
M18 / L = 70	4.5 mm flush	3	PNP, N.C.	1036	100	100	M12 Micro DC	IGC250	\$71.00

## **Optional Accessories**

Туре	Description	Part No.	List Price (1-pc.)
	Snap clamp for 12 mm sensor	E11047	\$8.00
-	Snap clamp for 18 mm sensor	E11048	\$8.00
	Snap clamp for 30 mm sensor	E11049	\$8.00
-	Quick-mount sleeve for 12 mm sensor	E11114	\$13.00
60	Quick-mount sleeve for 18 mm sensor	E11115	\$14.00
•	Quick-mount sleeve for 30 mm sensor	E10808	\$17.00
0	L-bracket for 12 mm sensor	U20301	\$6.00
6	L-bracket for 18 mm sensor	U20302	\$6.00
	L-bracket for 30 mm sensor	U20303	\$6.00

## Cordsets

Туре	Description	Part No.	List Price (1-pc.)
	M12 Micro DC (4-pin) 2 m, PUR	EVC001	\$11.00
O land	M12 Micro DC (4-pin) 5 m, PUR	EVC002	\$15.00
	M12 Micro DC (4-pin) 10 m, PUR	EVC003	\$19.00
	M12 Micro DC (4-pin) 2 m, PUR	EVC004	\$11.00
0	M12 Micro DC (4-pin) 5 m, PUR	EVC005	\$15.00
	M12 Micro DC (4-pin) 10 m, PUR	EVC006	\$19.00

## **Technical Specs**

Protection:

 $Operating \ temperature: \ -13...158\ ^{\circ}F\ (-25...70\ ^{\circ}C); \ -40...185\ ^{\circ}F\ (-40...85\ ^{\circ}C): IFS304, IFS306, IGS290, IGS292, IIS284$ Housing material: Special coated brass; 316 stainless steel: Part Nos. IGC232, IGC233, IIC218, IIC219; brass: Part No. IFC259

Active face; LCP: PBT: Part No. IIC219; ceramic: Part Nos. IFC206, IFC210, IGC206, IGC210

< 0.5 mA: Part Nos. IFC210, IGC210; < 0.9 mA: Part No. IGC213 when used in 2-wire operation Leakage current:

Safety Technology	Process Sensors				Industrial Networks	s	ID Systems	Machine Condition	Power Supplies	Wiring Technology
Safety products	Pressure	Flow	Level	Temperature	AS-i network	Safety systems	RF identification systems	Diagnostic systems	Power supplies	Cordset solutions
			<b>F</b>			<b>&amp;</b>		•		
144 - 155	156 - 175	176 - 191	192 - 207	208 - 225	226 - 239	240 - 251	252 - 253	254 - 259	260 - 263	264 - 277

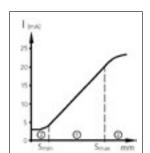


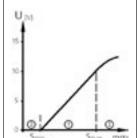
- Analog sensors with precise linear output signals
- 4...20 mA and 0...10 V analog output models in M12, M18 and M30 housings
- Four LEDs provide 360-degree visibility
- Wide temperature range enables sensors to withstand harsh conditions
- Use with ifm's ecolink M12 Micro DC cordsets

## **Analog sensors**

ifm efector's inductive proximity sensor family includes models with analog output. Both 4-20 mA and 0-10 V output versions are available in 12, 18 and 30 mm diameter body styles. The sensors feature a linearity error of  $\pm 1\%$  or  $\pm 3\%$  depending on the model.

Linearity describes how closely the actual analog output of the proximity sensor mirrors a straight line drawn from the start point of the operating range  $(s_{min})$  to the end point of the operating range  $(s_{max})$ .





- Operating range LED on
   Warning range LED flashes
- $S_{min}$  = start point of operating range  $S_{max}$  = end point of operating range

## **LED Indication**

The analog proximity sensor contains a single yellow LED. The LED is "on" when a target is within the specified operating range and the LED flashes when a target is not present or out of range. For example, the 30mm sensor has an operating range of 1mm ( $s_{min}$ ) to 15mm ( $s_{max}$ ). If the sensor is <1mm or >15mm from the target, the LED will flash. The LED will be "on" if the target is within the operating range (1mm to 15mm). Note: this example assumes a mild target. Standard material and size/shape correction factors apply to this sensor.

## Analog Sensors solve a variety of applications:


Converting linear motion into an analog signal: The distance between the sensor and target can be continuously monitored by an analog input card. Multiple switch points can be programmed if needed.

**Sorting product by material**: Targets with different material correction

factors will have different curves when the output (current or voltage) is plotted versus the sensing distance. If the sensing distance is constant, targets constructed of dissimilar material will give different outputs and can be distinguished.

**Sorting product by height**: Targets constructed of the same material, but with different heights or thickness, can easily be sorted.

Concentricity monitoring: Analog proximity sensors can determine if rotating concentric targets go "out of round."







Dimensions (mm)	Sensing Range	No. of Wires	Response Time (ms)	Linearity (%)	Repeatability (%)	Part No.	List Price (1-pc.)
420 mA output							
M12 / L = 70	2 mm, flush	3	< 10	± 3	± 2	IF6028	\$167.00
M12 / L = 70	4 mm, nonflush	3	< 10	± 3	± 2	IF6030	\$167.00
M18 / L = 60	5 mm, flush	3	< 20	± 3	± 2	IG6086	\$172.00
M18 / L = 60	8 mm, nonflush	3	< 10	± 1	± 1	IG6083	\$172.00
M30 / L = 70	10 mm, flush	3	< 10	± 3	± 2	115916	\$187.00
M30 / L = 70	15 mm, nonflush	3	< 20	± 1	± 1	115913	\$187.00
010 V DC output							
M12 / L = 70	2 mm, flush	3	< 10	± 3	± 2	IF6029	\$167.00
M12 / L = 70	4 mm, nonflush	3	< 10	± 3	± 2	IF6031	\$167.00
M18 / L = 60	5 mm, flush	3	< 10	± 3	± 2	IG6087	\$172.00
M18 / L = 60	8 mm, nonflush	3	< 10	± 1	± 1	IG6084	\$172.00
M30 / L = 70	10 mm, flush	3	< 10	± 3	± 2	115917	\$187.00
M30 / L = 70	15 mm, nonflush	3	< 20	± 1	± 1	115914	\$187.00

## **Optional Accessories**

Туре	Description	Part No.	List Price (1-pc.)
	Snap clamp for 12 mm sensor	E11047	\$8.00
-	Snap clamp for 18 mm sensor	E11048	\$8.00
	Snap clamp for 30 mm sensor	E11049	\$8.00
6	Quick-mount sleeve for 12 mm sensor	E11114	\$13.00
63	Quick-mount sleeve for 18 mm sensor	E11115	\$14.00
•	Quick-mount sleeve for 30 mm sensor	E10808	\$17.00
0	L-bracket for 12 mm sensor	U20301	\$6.00
0	L-bracket for 18 mm sensor	U20302	\$6.00
	L-bracket for 30 mm sensor	U20303	\$6.00

## **Cordsets**

Туре	Description	Part No.	List Price (1-pc.)
	M12 Micro DC (4-pin) 2 m, PUR	EVC001	\$11.00
0	M12 Micro DC (4-pin) 5 m, PUR	EVC002	\$15.00
	M12 Micro DC (4-pin) 10 m, PUR	EVC003	\$19.00
	M12 Micro DC (4-pin) 2 m, PUR	EVC004	\$11.00
0	M12 Micro DC (4-pin) 5 m, PUR	EVC005	\$15.00
	M12 Micro DC (4-pin) 10 m, PUR	EVC006	\$19.00

Can't find the right sensor for your application, call 800-441-8246 or visit www.ifm.com/us

## **Technical Specs**


Supply Voltage: 15...30 V DC Supply Current: < 20 mA Protection: IP67

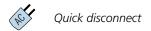
-13...176 °F (-25...80 °C) Operating Temperature:

Part Nos.: IF6028, IF6030, IG6083, IG6086, II5913 and II5916: 500  $\Omega$ Max. Load Resistance: Min. Load Resistance: Part Nos.: IF6029, IF6031, IG6084, IG6087, II5914 and II5917: 2000  $\Omega$ 

Leakage Current: Negligible









- Extended sensing ranges reduce failure from mechanical damage and increase uptime
- Models available in universal voltage with a range of 20...250 V ACIDC
- Industry standard M12, M18 and M30 diameter housings to fit a variety of industrial automation applications
- Available in quick disconnect and prewired options visit www.ifm.com/us for more sensor options
- Robust metal housings are designed and tested to withstand industrial automation applications

## Flexible mounting and quick installation



Sensor



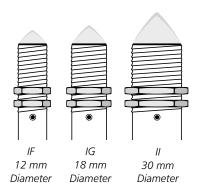




Cordset

**Bracket** 

A three-piece solution provides flexible mounting and quick installation. ifm has developed accessories and connectors to simplify the installation process for inductive proximity sensors. The overall installation time of a proximity sensor can be further reduced by utilizing ifm efector's quick disconnect cordset for "plug and play" wiring.



## Sensing range is determined by the physical size of the sensor

The strength of the radiated sensing field is a function of the size of the core in the sensor. Larger sensors have larger cores, and therefore, longer sensing ranges.

# Select from three brackets for installation flexibility



ifm's snap clamp allows quick replacement of a switch with no tools or mounting nuts. The clamp features a "positive stop" that provides exact placement every time.



Metal quick mount sleeve features a "positive stop" for

accurate placement

every time.



L-Bracket secures tubular sensors and mounts quickly.

Photoelectrics/ Encoders / 2D/3D Cvlinder / valve Distance / Company 🔕 IO-l ink Inductive Capacitive Ultrasonic lasers/fiber optics Application specific Speed monitors inspection 22 - 55 56 - 61 72 - 111 118 - 119 120 - 127 128 - 143





Dimensions (mm)	Sensing Range	No. of Wires	Output Function	Supply Voltage (V AC/DC)	Switching Frequency (Hz) AC/DC	Max Load Current (mA) AC/DC	Electrical Connection	Part No.	List Price (1-pc.)
M12 / L = 62	4 mm flush	2	N.O.	20140	25 / 200	200	1/2" Micro AC	IF0311	\$108.00
M12 / L = 62	7 mm nonflush	2	N.O.	20140	25 / 90	200	1/2" Micro AC	IF0312	\$108.00
M18 / L = 72	8 mm flush	2	N.O.	20250	25 / 60	250 / 100	1/2" Micro AC	IG0344	\$114.00
M18 / L = 72	12 mm nonflush	2	N.O.	20250	25 / 90	250 / 100	1/2" Micro AC	IG0345	\$114.00
M30 / L = 72	15 mm flush	2	N.O.	20250	25 / 40	350 / 100	1/2" Micro AC	110340	\$119.00
M30 / L = 72	22 mm nonflush	2	N.O.	20250	25 / 70	350 / 100	1/2" Micro AC	110341	\$119.00

## **Optional Accessories**

Туре	Description	Part No.	List Price (1-pc.)
-	Snap clamp for 12 mm sensor	E11047	\$8.00
	Snap clamp for 18 mm sensor	E11048	\$8.00
	Snap clamp for 30 mm sensor	E11049	\$8.00
6	Quick-mount sleeve for 12 mm sensor	E11114	\$13.00
63	Quick-mount sleeve for 18 mm sensor	E11115	\$14.00
•	Quick-mount sleeve for 30 mm sensor	E10808	\$17.00
0	L-bracket for 12 mm sensor	U20301	\$6.00
6	L-bracket for 18 mm sensor	U20302	\$6.00
	L-bracket for 30 mm sensor	U20303	\$6.00

## Cordsets

Туре	Description	Part No.	List Price (1-pc.)
-	1/2" Micro AC (3-pin) 2 m, PVC	E18212	\$15.00
•	1/2" Micro AC (3-pin) 5 m, PVC	E18213	\$19.00
	1/2" Micro AC (3-pin) 2 m, PVC	E18214	\$15.00
All and a second	1/2" Micro AC (3-pin) 5 m, PVC	E18215	\$19.00



Can't find the right sensor for your application, call 800-441-8246 or visit www.ifm.com/us

## **Technical Specs**

Protection: IP67

Operating Temperature: -13...158 °F (-25...70 °C)

Leakage Current: < 0.8 mA: Part Nos. IF0311, IF0312


< 1 mA @ 250 VAC: Part Nos. IG0344, IG0345, II0340, II0341

Housing materials: Special coated brass; active face; PBT: Part Nos. IF0311,

IF0312, II0340, II0341

Special coated brass; active face; PA, PBT: Part Nos. IG0344, IG0345







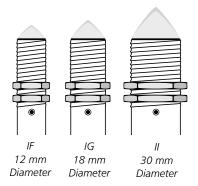
- Extended sensing ranges reduce failure from mechanical damage and increase uptime
- Models available in universal voltage with a range of 20...250 V AC/DC
- Industry standard M12, M18 and M30 diameter housings to fit a variety of industrial automation applications
- 2 meter high-flex PVC cable
- Available in quick disconnect and prewired options visit www.ifm.com/us for more sensor options

# Robust housings designed and tested for industrial automation



ifm's prewired tubular sensors provide reliable position detection throughout the industrial automation process. The robust, metal housings are ideal for tough applications found in robotics, packaging, assembly automation and material handling.

Extended sensing ranges allow the sensors to be placed farther away from a target which reduces the chance of damage from physical impact. The sensor's high-flex PVC cable can withstand repetitive movement.



# Sensing range is determined by the physical size of the sensor

The strength of the radiated sensing field is a function of the size of the core in the sensor. Larger sensors have larger cores, and therefore, longer sensing ranges.

# Select from three brackets for installation flexibility



ifm's snap clamp allows quick replacement of a switch with no tools or mounting nuts. The clamp features a "positive stop" that provides exact placement every time.



Metal quick mount sleeve features a "positive stop" for accurate placement every time.



L-bracket secures tubular sensors and mounts quickly.

Encoders / 2D/3D Cvlinder/valve Photoelectrics/ Distance / Company 🔕 IO-l ink Inductive Capacitive Ultrasonic lasers/fiber optics Application specific Speed monitors inspection 22 - 55 56 - 61 72 - 111 118 - 119 120 - 127





Dimensions (mm)	Sensing Range	No. of Wires	Output Function	Supply Voltage (VAC / VDC)	Switching Frequency (Hz) AC/DC	Max Load Current (mA) AC/DC	Electrical Connection	Part No.	List Price (1-pc.)
M12 / L = 71	2 mm flush	2	N.O.	20250	25	250	Prewired 2 m cable	IF0303	\$99.00
M12 / L = 71	4 mm nonflush	2	N.O.	20250	25	250	Prewired 2 m cable	IF0302	\$99.00
M18 / L = 80	5 mm flush	2	N.O.	20250	25 / 50	350 / 100	Prewired 2 m cable	IG0305	\$100.00
M18 / L = 80	8 mm nonflush	2	N.O.	20250	25 / 50	350 / 100	Prewired 2 m cable	IG0307	\$100.00
M30 / L = 81	10 mm flush	2	N.O.	20250	25 / 50	350 / 100	Prewired 2 m cable	110272	\$104.00
M30 / L = 81	15 mm nonflush	2	N.O.	20250	25 / 50	350 / 100	Prewired 2 m cable	110274	\$104.00

## **Optional Accessories**

Туре	Description	Part No.	List Price (1-pc.)
-	Snap clamp for 12 mm sensor	E11047	\$8.00
	Snap clamp for 18 mm sensor	E11048	\$8.00
	Snap clamp for 30 mm sensor	E11049	\$8.00
6	Quick-mount sleeve for 12 mm sensor	E11114	\$13.00
-	Quick-mount sleeve for 18 mm sensor	E11115	\$14.00
•	Quick-mount sleeve for 30 mm sensor	E10808	\$17.00
0	L-bracket for 12 mm sensor	U20301	\$6.00
2	L-bracket for 18 mm sensor	U20302	\$6.00
	L-bracket for 30 mm sensor	U20303	\$6.00



Can't find the right sensor for your application, call 800-441-8246 or visit www.ifm.com/us

## **Technical Specs**

Protection: IP67

Operating Temperature: -13...176 °F (-25...80 °C) Leakage Current: < 2 mA: Part Nos. IF0302, IF0303


< 2.5 mA: Part Nos. IG0305, IG0307, II0272, II0274


Housing materials: Special coated brass; active face; PC: Part Nos. IF0302, IF0303, IG0305, IG0307

Special coated brass: Part Nos. II0272, II0274

Special coated brass; active face; PBT: Part Nos. II0272, II0274







- Small package, large sensing range! Compact design is ideal for applications with limited mounting space
- Sensors retrofit V3 mechanical switches which increases uptime and reduces installation time
- Wiring flexibility sensors available with quick disconnect or prewired 300 mm cable with M8 Pico connector
- Robust industry standard housings designed and tested to withstand industrial automation environments
- Plastic and metal housings to suit application needs

## Compact sensors with powerful performance



ifm efector's small rectangular proximity sensors are ideal for sensing the "open" and "closed" positions of a rising stem valve. The housing design of the IS Series family is a direct replacement for V3 style mechanical devices. The sensors are based on standard inductive technology and are mounted in the valve top for non-contact sensing of

ifm proximity sensors are designed as a sensor "system" with surface-mounted components on flexible polyamide film. All elements are carefully matched to expand and contract together, minimizing the effects of thermal shock. Sensors with an IP67 rating are constructed to withstand washdown conditions

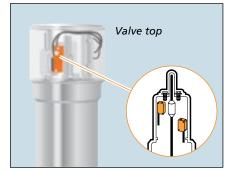
## Retrofits V3 style mechanical switches



V3 style mechanical device



ifm Series IS non-contact sensor



Compact rectangular sensors can be mounted in the valve top for non-contact sensing of the stem.

Company 🔕 IO-l ink







56 - 61



Cvlinder / valve



Photoelectrics/



Distance /



Ultrasonic







72 - 111

118 - 119 120 - 127







	Dimensions (mm)	Sensing Range	No. of Wires	Output Function	Supply Voltage (V DC)	Switching Frequency (Hz)	Max Load Current (mA)	Electrical Connection	Part No.	List Price (1-pc.)
A	52 x 8 x 8	2 mm flush	3	PNP, N.O.	1036	2000	250	M8 Pico	IL5004	\$93.00
B	28 x 10 x 16	2 mm flush	3	PNP, N.O.	1036	800	200	M8 Pico	IS5035	\$102.00
<b>(c)</b>	28 x 10 x 16	2 mm flush	3	PNP, N.O.	1036	800	200	Prewired 2 m cable	IS5001	\$81.00
	28 x 10 x 16	2 mm flush	3	NPN, N.O.	1036	800	200	Prewired 2 m cable	IS5003	\$81.00
	28 x 10 x 16	2 mm flush	2	PNP/NPN, N.O. / N.C.	1036	2000	200	Prewired 2 m cable	IS5026	\$84.00
	28 x 10 x 16	2 mm flush	3	PNP, N.O.	1036	800	200	Pigtail 0.3 m cable w/ M8 Pico	IS5068	\$105.00
D	40 x 12 x 26	2 mm flush	3	PNP, N.O.	1036	1400	250	M8 Pico	IN5230	\$108.00
	40 x 12 x 26	4 mm nonflush	3	PNP, N.O.	1036	1300	250	M8 Pico	IN5212	\$108.00
	40 x 12 x 26	2 mm flush	3	PNP, N.O.	1036	1400	250	Prewired 2 m cable	IN5121	\$88.00
	40 x 12 x 26	2 mm flush	3	NPN, N.O.	1036	1400	250	Prewired 2 m cable	IN5125	\$88.00
	40 x 12 x 26	4 mm nonflush	3	PNP, N.O.	1036	1300	250	Prewired 2 m cable	IN5129	\$88.00
<b>\</b>	40 x 12 x 26	4 mm nonflush	3	NPN, N.O.	1036	1300	250	Prewired 2 m cable	IN5133	\$88.00
E	60 x 36 x 10	8 mm nonflush	. 3	PNP, N.O.	1036	300	250	M8 Pico	IW5064	\$103.00
<b>\</b>	60 x 36 x 10	8 mm nonflush	3	NPN, N.O.	1036	120	250	Prewired 2 m cable	IW5008	\$92.00

## Cordsets

Туре	Description	Part No.	List Price (1-pc.)
	M8 Pico DC (3-pin) 2 m, PUR	EVC141	\$14.00
603	M8 Pico DC (3-pin) 5 m, PUR	EVC142	\$17.00
	M8 Pico DC (3-pin) 10 m, PUR	EVC143	\$24.00
	M8 Pico DC (3-pin) 2 m, PUR	EVC144	\$14.00
6	M8 Pico DC (3-pin) 5 m, PUR	EVC145	\$17.00
	M8 Pico DC (3-pin) 10 m, PUR	EVC146	\$24.00



Can't find the right sensor for your application, call 800-441-8246 or visit www.ifm.com/us

## **Technical Specs**

Protection: IP65: Part Nos. IL5004, IN5212, IW5064

IP67: Part Nos. IN5121, IN5125, IN5129, IN5230, IN5133, IS5001, IS5003, IS5026, IS5035, IW5008

Operating Temperature: -13...158 °F (-25...70 °C): Part Nos. IL5004, IS5001

-13...176 °F (-25...80 °C): Part Nos. IN5121, IN5125, IN5129, IN5133,

IN5212, IS5003, IS5026, IS5035, IW5008, IS5068 -4...176 °F (-20...80 °C): Part Nos. IN5230, IW5064

Leakage Current: Negligible; < 0.8 mA: Part No. IS5026

Housing materials: Special coated brass; active face; LCP: Part No. IL5004

PBT: Part Nos. IS5026, IN5121, IN5125, IN5129, IN5133, IN5212, IN5230,

IS5001, IS5003, IS5035, IS5068, IW5008 and IW5064







Pressure





Flow





Temperature



AS-i



Safety









Power



156 - 175

Level

208 - 225











264 - 277

192 - 207

226 - 239

240 - 251



- Robust industry standard miniature housing for applications with limited mounting space
- Sensors retrofit V3 style mechanical switches which increases uptime and reduces installation time
- Corrosion resistant plastic housing designed and tested to withstand industrial automation environments
- Wide dual voltage range of 20...250 AC/DC
- 2 m cable with PVC jacket options

## Compact sensors with powerful performance



ifm efector's small rectangular proximity sensors are ideal for sensing the "open" and "closed" positions of a rising stem valve. The housing design of the Series IS family is a direct replacement for V3 style mechanical devices. The sensors are based on standard inductive technology and are mounted in the valve top for non-contact sensing of the stem.

ifm proximity sensors are designed as a sensor "system" with surface-mounted components on flexible polyamide film. All elements are carefully matched to expand and contract together, minimizing the effects of thermal shock. Sensors with an IP67 rating are constructed to withstand washdown conditions.

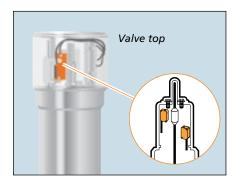
## Retrofits V3 style mechanical switches



V3 style mechanical device



ifm Series IS non-contact sensor



Compact rectangular sensors can be mounted in the valve top for non-contact sensing of the stem.

Company 🔕 IO-l ink







Cylinder / valve



Photoelectrics/



Distance /



Ultrasonic













56 - 61

72 - 111

118 - 119





Dimensions (mm)	Sensing Range	No. of Wires	Output Function	Supply Voltage (V) AC/DC	Switching Frequency (Hz)	Max Load Current (mA)	Electrical Connection	Part No.	List Price (1-pc.)
28 x 10 x 16	2 mm flush	2	N.O.	20140 AC / 10140 DC	25	200	Prewired 0.3 m cable	IS3501	\$89.00
28 x 10 x 16	2 mm flush	2	N.C.	20140 AC / 10140 DC	25	200	Prewired 0.3 m cable	IS0008	\$89.00
40 x 12 x 26	2 mm flush	2	N.O.	20250	25 / 50	350 / 250	Prewired 2 m cable	IN0097	\$96.00
40 x 12 x 26	4 mm nonflush	2	N.O.	20250	25 / 50	350 / 250	Prewired 2 m cable	IN0098	\$96.00



Can't find the right sensor for your application, call 800-441-8246 or visit www.ifm.com/us

## **Technical Specs**

Protection: IP67

Operating Temperature: -4...176 °F (-20...80 °C): Part Nos. IS3501, IS0008 -13...176 °F (-25...80 °C): Part Nos. IN0097, IN0098

Leakage Current [mA]: < 0.8: Part Nos. IS3501, IS0008

< 2.0 (AC 250 V) / < 1.3 (AC 110 V) / < 0.8 (DC 24 V): Part Nos. IN0097, IN0098

Housing material: PB



Safety Technology	<b>Process Sensors</b>				<b>Industrial Networks</b>	5	ID Systems	<b>Machine Condition</b>	Power Supplies	Wiring Technology
Safety products	Pressure	Flow	Level	Temperature	AS-i network	Safety systems	RF identification systems	Diagnostic systems	Power supplies	Cordset solutions
			<b>F</b>			<b>&amp;</b>		•		
144 - 155	156 - 175	176 - 191	192 - 207	208 - 225	226 - 239	240 - 251	252 - 253	254 - 259	260 - 263	264 - 277



- ID and IM Series feature extended sensing ranges that reduce failure from mechanical damage and increase uptime
- IM Series "cube" sensing face can rotate in one of five different directions for application versatility
- IM "cube" easily retrofits limit switches using only half the space
- K=1 sensing technology provides same sensing range for all target materials
- ID unit with terminal chamber offers convenient wiring of various lengths

## **Rugged housing for industrial applications**

IM rectangular inductive proximity sensors feature extended sensing ranges for rugged industrial automation applications. The sensor can be placed farther away from the target which provides protection against mechanical damage in applications such as conveying.

Ideal for packaging lines and conveying applications, the IM "Cube" sensor offers two corner-mounted LEDs to indicate power and output.

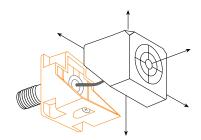
## Compact size, long sensing range

The compact sensor "cube" measures  $40 \times 40 \times 66$  mm and features a sensing face that rotates in one of five different directions. An integrated mounting bracket offers simple installation and the sensor can be rotated in one of five directions for application versatility.

The ID unit is ideal for floor conveyor applications. The ID also has a "mechanical quick disconnect" feature; it snaps onto a mounting bracket, or DIN rail, so any damaged sensor can be replaced in seconds.



## Flexible mounting options




The IMC "Cube" sensor can rotate in one of five different directions for application versatility.



#### PNP to NPN converter cordset

This cordset converts PNP outputs to NPN outputs.

Part no.: EVC01E (5 meters) List price (1-pc): \$19.00







Dimensions (mm)	Sensing Range	No. of Wires	Output Function	Supply Voltage (V DC)	Switching Frequency (Hz)	Max Load Current (mA)	Sensor Termination	Part No.	List Price (1-pc.)
40 x 40 x 66	20 mm flush	3	PNP, N.O.	1036	100	200	M12 Micro DC	IM5115	\$51.00
40 x 40 x 66	35 mm nonflush	3	PNP, N.O.	1036	80	200	M12 Micro DC	IM5116	\$51.00
40 x 40 x 66	40 mm nonflush	3	PNP, N.O.	1036	80	200	M12 Micro DC	IM5117	\$92.00
92 x 80 x 40	50 mm flush*	3	PNP, N.O.	1036	70	250	M12 Micro DC	ID5055	\$170.00
105 x 80 x 40	60 mm nonflush	3	PNP, N.O.	1036	100	250	M12 Micro DC	ID5046	\$221.00
C factor 1 techn	ology								
40 x 40 x 66	20 mm flush	3	PNP, N.O.	1036	200	200	M12 Micro DC	IM5128	\$102.00
40 x 40 x 66	40 mm nonflush	3	PNP, N.O.	1036	200	200	M12 Micro DC	IM5131	\$96.00

<sup>\*</sup>When mounted nonflush, operating distance of Part No. ID 5055 is 35 mm

## **Optional Accessories**

Type	Description	Part No.	List Price (1-pc.)
-	Limit switch adapter bracket	U20200	\$21.00
P	Protective Bracket for ID	E10730	\$12.00

#### Cordsets

Туре	Description	Part No.	List Price (1-pc.)
	M12 Micro DC (4-pin) 2 m, PUR	EVC001	\$11.00
000	M12 Micro DC (4-pin) 5 m, PUR	EVC002	\$15.00
	M12 Micro DC (4-pin) 10 m, PUR	EVC003	\$19.00
	M12 Micro DC (4-pin) 2 m, PUR	EVC004	\$11.00
0	M12 Micro DC (4-pin) 5 m, PUR	EVC005	\$15.00
	M12 Micro DC (4-pin) 10 m, PUR	EVC006	\$19.00



Can't find the right sensor for your application, call 800-441-8246 or visit www.ifm.com/us

## **Technical Specs**

Protection: IP67

Operating Temp: -13...158 °F (-25...70 °C)

-13...176 °F (-25...80 °C): Part No. ID5046

Leakage Current: Negligible Housing material: PA (polyamide)





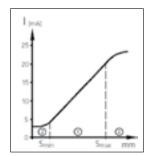


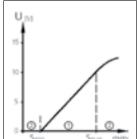
- Analog sensors with precise linear output signals
- 4...20 mA and 0...10 V analog output models
- Two corner-mounted LEDs indicate power and switching status
- "Cube" sensor features sensing face that rotates in one of five directions
- Use with ifm's ecolink M12 Micro DC cordsets

## **Analog sensors**

ifm efector's inductive proximity sensor family includes models with analog output. Both 4-20 mA and 0-10 V output versions are available in rectangular housings. The sensors feature a linearity error of  $\pm 1\%$  or  $\pm 3\%$  depending on the model.

Linearity describes how closely the actual analog output of the proximity sensor mirrors a straight line drawn from the start point of the operating range  $(s_{min})$  to the end point of the operating range  $(s_{max})$ .





Operating range – LED on
 Warning range – LED flashes

 $S_{min}$  = start point of operating range  $S_{max}$  = end point of operating range

## **LED Indication**

The analog proximity sensor contains a single yellow LED. The LED is "on" when a target is within the specified operating range and the LED flashes when a target is not present or out of range. For example, the 30mm sensor has an operating range of 1mm ( $s_{min}$ ) to 15mm ( $s_{max}$ ). If the sensor is <1mm or >15mm from the target, the LED will flash. The LED will be "on" if the target is within the operating range (1mm to 15mm). Note: this example assumes a mild target. Standard material and size/shape correction factors apply to this sensor.


## Analog Sensors solve a variety of applications:

Converting linear motion into an analog signal: The distance between the sensor and target can be continuously monitored by an analog input card. Multiple switch points can be programmed if needed.

Sorting product by material: Targets with different material correction factors will have different curves when the output (current or voltage) is plotted versus the sensing distance. If the sensing distance is constant, targets constructed of dissimilar material will give different outputs and can be distinguished.

**Sorting product by height**: Targets constructed of the same material, but with different heights or thickness, can easily be sorted.

Concentricity monitoring: Analog proximity sensors can determine if rotating concentric targets go "out of round."







Dimensions (mm)	Sensing Range	No. of Wires	Response Time (ms)	Linearity (%)	Repeatability (%)	Part No.	List Price (1-pc.)
420 mA output							
40 x 40 x 66	15 mm flush	3	< 20	± 3	± 2	IM5139	\$184.00
40 x 40 x 66	26 mm nonflush	3	< 20	± 3	± 2	IM5141	\$184.00
010 V DC output							
40 x 40 x 66	14 mm flush	3	< 20	± 3	± 2	IM5140	\$184.00
40 x 40 x 66	26 mm nonflush	3	< 20	± 3	± 3	IM5142	\$184.00

## **Optional Accessories**

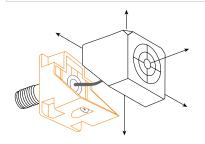
Туре	Description	Part No.	List Price (1-pc.)
*	Limit switch adapter bracket	U20200	\$21.00



Can't find the right sensor for your application, call 800-441-8246 or visit www.ifm.com/us

#### Cordsets

Туре	Description	Part No.	List Price (1-pc.)
	M12 Micro DC (4-pin) 2 m, PUR	EVC001	\$11.00
0.00	M12 Micro DC (4-pin) 5 m, PUR	EVC002	\$15.00
	M12 Micro DC (4-pin) 10 m, PUR	EVC003	\$19.00
	M12 Micro DC (4-pin) 2 m, PUR	EVC004	\$11.00
9	M12 Micro DC (4-pin) 5 m, PUR	EVC005	\$15.00
	M12 Micro DC (4-pin) 10 m, PUR	EVC006	\$19.00



## Flexible mounting options


The IMC "Cube" sensor can rotate in one of five different directions for application versatility.

## **Technical Specs**

Supply Voltage: 15...30 V DC Supply Current: < 20 Protection: IP67

Leakage Current: Negligible







- ID and IM Series feature extended sensing ranges that reduce failure from mechanical damage and increase uptime
- IM Series "cube" sensing face can rotate in one of five different directions for application versatility
- IM "cube" easily retrofits limit switches using only half the space
- IM "cube" with two corner-mounted bright LEDs indicate power and switching status
- ID unit with terminal chamber offers convenient wiring of various lengths

## Robust rectangular sensors easily retrofit limit switches



Smaller and more robust that traditional limit switches, ifm's IM Series rectangular inductive proximity sensors feature extended sensing ranges for industrial automation applications. Both ID and IM Series sensors offer extended sensing ranges that allow them to be placed farther away from the target which provides protection against mechanical damage. Ideal for packaging lines and conveying applications, the sensors offer bright LEDs to indicate power and output.

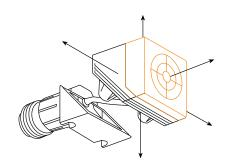


Traditional limit switches are large with moving parts.



IM Cube is compact with no moving parts.

## **Application flexibility**



The IM "Cube" sensor can rotate in one of five different directions for application versatility.

Company 🔕 IO-l ink











72 - 111

Photoelectrics/



Distance /



Ultrasonic











56 - 61

Capacitive



Cvlinder / valve













118 - 119 120 - 127





Dimensions (mm)	Sensing Range	No. of Wires	Output Function	Supply Voltage (V) AC/DC	Switching Frequency (Hz) AC/DC	Max Load Current (mA) AC/DC	Sensor Termination	Part No.	List Price (1-pc.)
40 x 40 x 66	20 mm flush	2	N.O.	20140	25 / 100	450	1/2" Micro AC	IM0055	\$102.00
40 x 40 x 66	35 mm nonflush	2	N.O.	20140	25 / 100	350	1/2" Micro AC	IM0041	\$102.00
40 x 40 x 120	15 mm flush	2	Programmable N.O. / N.C.	20250	20 / 55	350 (50°C), 250 (80°C) / 100	1/2" NPT Terminal Chamber	IM0020	\$109.00
40 x 40 x 120	20 mm nonflush	2	Programmable N.O. / N.C.	20250	20 / 55	350 (50°C), 250 (80°C) / 100	1/2" NPT Terminal Chamber	IM0013	\$109.00
40 x 80 x 112	50 mm flush*	2	N.O.	20140 AC/ 10140 DC	25	450	1/2" Micro AC	ID0039	\$176.00
40 x 80 x 92	50 mm flush*	2	N.O.	20140 AC/ 10140 DC	25	450	7/8" Mini AC	ID0038	\$176.00
40 x 80 x 105	60 mm nonflush	2	Programmable N.O. / N.C.	20250	4	350 (50°C), 250 (80°C)/100	1/2" NPT Terminal Chamber	ID0036	\$203.00

<sup>\*</sup>When mounted nonflush, operating distance of Part Nos. ID 0039 and ID 0038 is 35 mm

## **Optional Accessories**

Туре	Description	Part No.	List Price (1-pc.)
-	Limit switch adapter bracket	U20200	\$21.00
P	Protective Bracket for ID	E10730	\$12.00

## **Cordsets**

Туре	Description	Part No.	List Price (1-pc.)
Wash.	1/2" Micro AC (3-pin) 2 m, PVC	E18212	\$15.00
	1/2" Micro AC (3-pin) 5 m, PVC	E18213	\$19.00
	1/2" Micro AC (3-pin) 2 m, PVC	E18214	\$15.00
Car S	1/2" Micro AC (3-pin) 5 m, PVC	E18215	\$19.00
1	7/8" Mini AC (3-pin) 4 m, PVC	W80610	\$25.00
1	7/8" Mini AC (3-pin) 4 m, PVC	W80632	\$25.00



Can't find the right sensor for your application, call 800-441-8246 or visit www.ifm.com/us

## **Technical Specs**

Protection: IP67

Operating Temp: -13...158 °F (-25...70 °C)

Leakage Current [mA]: < 1.7: Part Nos. IM0055, IM0041, ID0039, ID0038

< 2.5 (250 V AC) / < 1.3 (110 V AC) / < 0.8 (24 V DC): Part Nos. IM0020, IM0013

< 2.5 (250 V AC) / < 1.3 (110 V AC) / < 1 (24 V DC): Part No. ID0036

Housing material: PF

Active face: PPE

End cap: diecast zinc

Connector housing: special coated brass Bracket; diecast zinc; PPE: Part No. IM0055

Connector housing: brass

Bracket; diecast zinc: Part No. IM0041









- Ring and tube inductive sensors detect metal objects inside tubing
- Static and dynamic versions with extremely quick response times
- High resolution even steel balls with 0.6 mm diameters can be detected
- Pulse stretching and sensitivity adjustable via potentiometer
- Normally open and normally closed options available in varying diameters and connection options

## ifm's ring and tube inductive sensors are ideal for feeder process applications

ifm's ring and tube inductive sensors detect small metal objects that pass through tubing. These sensors are ideal for assembly automation applications that include feeder processes and parts counting. Two output versions are available: static and dynamic.

#### Static and dynamic operating principal

Static sensors operate like an inductive proximity sensor and generate an output signal when there is metal in the detection zone. These sensors can be used for a variety of feed applications that include detecting falling screws or monitoring for jams. Static-style sensors are also used in wire-brake detection applications.

Dynamic sensors are used when very small parts with low mass or fast-moving parts need to be detected. When the sensor detects a part, it generates an output, which is adjustable from 0.1 to 150 ms. The resolution is also adjustable for the application needs and will remain stable, even in the case of metal contamination in the tube.

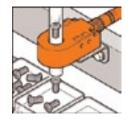
## Ring and tube sensors with high resolution

Ideal for assembly automation applications that include feeder processes and parts counting.

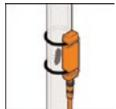




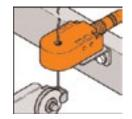
## **Application solutions**



Rina sensor detects parts in hoses



Tube sensor detects parts in feed hose



Wire break detection

Company






🔕 IO-l ink





Capacitive



Cvlinder / valve



Photoelectrics/



112 - 117

Distance /



Ultrasonic







72 - 111





118 - 119









Ring Diameter (mm)	Sensing Range (mm)	No. of Wires	Output Function	Operating Principle	Resolution Steel Ball (Ø mm)	Electrical Connection	Pulse Stretching (ms)	Response Time/ Fall Time (ms)	Part No.	List Price (1-pc.)
Ring senso	ors									
10.1	-	3	PNP, N.O. / N.C.	Static	1.5	M12 Micro	10150	0.5 / 10	17R201	\$188.00
10.1	_	3	NPN, N.O. / N.C.	Static	1.5	M12 Micro	10150	0.5 / 10	17R202	\$188.00
15.1	_	3	PNP, N.O. / N.C.	Static	2	M12 Micro	10150	0.5 / 10	17R205	\$188.00
15.1	-	3	NPN, N.O. / N.C.	Static	2	M12 Micro	10150	0.5 / 10	17R206	\$188.00
20.1	_	3	PNP, N.O. / N.C.	Static	2.5	M12 Micro	10150	0.5 / 10	17R209	\$188.00
20.1	_	3	NPN, N.O. / N.C.	Static	2.5	M12 Micro	10150	0.5 / 10	I7R210	\$188.00
25.1	_	3	PNP, N.O. / N.C.	Static	3	M12 Micro	10150	0.5 / 10	I7R213	\$188.00
25.1	-	3	NPN, N.O. / N.C.	Static	3	M12 Micro	10150	0.5 / 10	17R214	\$188.00
51	_	3	PNP, N.O. / N.C.	Static	6	M12 Micro	10150	0.5 / 10	I7R217	\$262.00
10.1	_	3	PNP, N.O. / N.C.	Dynamic	0.6	M12 Micro	0.1150	0.2 / 0.2	17R203	\$198.00
10.1	-	3	NPN, N.O. / N.C.	Dynamic	0.6	M12 Micro	0.1150	0.2 / 0.2	17R204	\$198.00
15.1	_	3	PNP, N.O. / N.C.	Dynamic	0.8	M12 Micro	0.1150	0.2 / 0.2	17R207	\$198.00
15.1	_	3	NPN, N.O. / N.C.	Dynamic	0.8	M12 Micro	0.1150	0.2 / 0.2	17R208	\$198.00
20.1	-	3	PNP, N.O. / N.C.	Dynamic	1	M12 Micro	0.1150	0.2 / 0.2	I7R211	\$198`.00
20.1	-	3	NPN, N.O. / N.C.	Dynamic	1	M12 Micro	0.1150	0.2 / 0.2	I7R212	\$198.00
25.1	_	3	PNP, N.O. / N.C.	Dynamic	1.2	M12 Micro	0.1150	0.2 / 0.2	I7R215	\$188.00
25.1	-	3	NPN, N.O. / N.C.	Dynamic	1.2	M12 Micro	0.1150	0.2 / 0.2	I7R216	\$188.00
Tube sense	ors									
-	14	3	PNP, N.O.	Static	3	M8 Pico	100	0.5 / 100	185000	\$188.00
_	14	3	NPN, N.O.	Static	3	M8 Pico	100	0.5 / 100	185001	\$188.00

#### **Cordsets**

Туре	Description	Part No.	List Price (1-pc.)
	M8 Pico DC (3-pin) 2 m, PUR	EVC141	\$14.00
<b>(1)</b>	M8 Pico DC (3-pin) 5 m, PUR	EVC142	\$17.00
	M8 Pico DC (3-pin) 2 m, PUR	EVC144	\$14.00
Charles of the Charle	M8 Pico DC (3-pin) 5 m, PUR	EVC145	\$17.00

Туре	Description	Part No.	List Price (1-pc.)
	M12 Micro DC (4-pin) 2 m, PUR	EVC001	\$11.00
<b>S</b>	M12 Micro DC (4-pin) 5 m, PUR	EVC002	\$15.00
	M12 Micro DC (4-pin) 2 m, PUR	EVC004	\$11.00
3	M12 Micro DC (4-pin) 5 m, PUR	EVC005	\$15.00

## **Technical Specs**

Operating voltage: 10...35 VDC Current rating: 200 mA

Current consumption: Ring sensors: static < 11 mA; dynamic: < 20 mA Tube sensors: static < 15 mA; dynamic: < 25 mA

Voltage drop: < 2 V < 35 ms Part speed:

Ring sensors: PA (polyamide); ring: POM Housing material:

Tube sensors: polycarbonate -13...158 °F (-25...70 °C)

Ambient temperature: Protection:

Safety AS-i network systems

RF identification

Diagnostic systems

Power supplies

Simple and comprehensive website

Data sheets, application examples,

demos... just one click away.

www.ifm.com/us Shop for products online Easy ordering via eShop

software downloads, virtual product

Place orders, tech support 800-441-8246

Visit our product catalog

Cordset solutions

products

Safety



Pressure



Flow



Level



Temperature













208 - 225

240 - 251

264 - 277



- Ideal for sensing non-metallic objects such as plastic, glass, wood and paper
- Robust stainless steel housing withstands harsh industrial environments
- Potentiometer enables easy sensitivity setting
- High performance PEEK sensing face
- 4-port LED for 360° visibility

# Capacitive proximity sensors detect the position of non-metallic objects

Capacitive proximity sensors use non-contact sensing and solid state circuitry to ensure durability in the most aggressive environments.

In contrast to inductive sensors, which detect metallic objects, capacitive sensors can detect almost any material. They are used in the wood, paper, glass, plastic, food, and chemical industries.

#### **Potentiometer adjustment**

The sensors feature a potentiometer that adjusts the sensitivity of the sensor. This feature allows the sensor to be precisely tuned for a specific application.



## Improved noise immunity

Switching power supplies, variable frequency motor drives, and high-powered communication devices are found in most industrial plants. These devices can generate high noise levels contributing to erratic sensor operation.


As a result, ifm's patented "charge balance" circuit design offers reliable noise immunity and enables ifm capacitive sensors to perform effectively in high noise level environments.



## PNP to NPN converter cordset

This cordset converts PNP outputs to NPN outputs.

Part no.: EVC01E (5 meters) List price (1-pc): \$19.00







Dimensions (mm)	Sensing Range	No. of Wires	Output Function	Supply Voltage (V DC)	Switching Frequency (Hz)	Max Load Current (mA)	Electrical Connection	Part No.	List Price (1-pc.)
M12 / L = 60	4 mm flush	3	PNP, N.O.	1036	50	100	M12 Micro	KF5001	\$138.00
M12 / L = 61	8 mm nonflush	3	PNP, N.O.	1036	50	100	M12 Micro	KF5002	\$138.00

## **Optional Accessories**

Туре	Description	Part No.	Unit Price (1-pc.)
CA.	Quick-mount sleeve for 12 mm sensor with hex nut (M16 x 1)	E11114	\$13.00
-	Snap clamp for 12 mm sensor	E11047	\$8.00
0	L-bracket for 12 mm sensor	U20301	\$6.00

## **Cordsets**

Туре	Description	Part No.	Unit Price (1-pc.)
	M12 Micro DC (4-pin) 2 m, PUR	EVC001	\$11.00
	M12 Micro DC (4-pin) 5 m, PUR	EVC002	\$15.00
•	M12 Micro DC (4-pin) 10 m, PUR	EVC003	\$19.00
	M12 Micro DC (4-pin) 2 m, PUR	EVC004	\$11.00
0	M12 Micro DC (4-pin) 5 m, PUR	EVC005	\$15.00
	M12 Micro DC (4-pin) 10 m, PUR	EVC006	\$19.00
	M12 Micro DC (4-pin) 2 m, PUR, LED	EVC007	\$13.00
0	M12 Micro DC (4-pin) 5 m, PUR, LED	EVC008	\$16.00
	M12 Micro DC (4-pin) 10 m, PUR, LED	EVC009	\$20.00



Can't find the right sensor for your application, call 800-441-8246 or visit www.ifm.com/us

## **Technical Specs**


Operating voltage: 10...36 VDC Voltage drop: 2.5 V Supply current: < 12 mA

Operating temperature: -13...158 °F (-25...70 °C) Housing material: stainless steel, PEEK

Protection: IP65 Switchpoint drift of Sr: ± 20 %

Correction factors: water 1, glass 0.6, ceramics 0.5, PVC 0.4









- A reliable alternative to mechanical and optical touch sensors using dynamic and static sensing principles
- Sensor is actuated with a light touch of a single finger
- Housing is resistant to impact and wear, rated IP69K for water ingress
- Dynamic sensing principle ignores build-up on sensing face
- M22 x 1.5 threads allows direct mounting in many areas

# Cylindrical capacitive touch sensitive sensors for machine start / stop with light finger touch

The KT Series capacitive touch sensors are used for starting and stopping machinery, assembly lines and processes. When compared to mechanical pushbuttons, the KT Series sensors offer many advantages. Utilizing the capacitive principle, the KT Series sensors are electronic sensors with no moving parts to wear out. The completely sealed device is rated IP69K, prevents oil ingress and ignores build-up on the sensing face. KT Series sensors use roughly half the space of mechanical pushbuttons freeing up valuable space behind panels.

# **Dynamic, static and latching sensing principles provide reliable operation** ifm offers three types of devices for start / stop control.


- KT sensors utilizing the dynamic principle give a 300 mS output signal when touched. This principle allows the sensor to ignore build up on the sensing face and suppress interference such as water, layers of ice, or particles that can stick to the sensor face. Even if the operator is wearing a glove, the sensor will trigger.
- The output for KT sensors using the static principle remain on for as long as the sensing face it touched.
- When touched, the output of KT latching sensors changes state and remains in that state until touched again.

#### Versatile and simple mounting

The KT Series capacitive touch sensors have a M22 thread along the entire length of the housing. Simply screw the sensor into a M22 tapped hole until it bottoms out. There is no need to worry about the alignment of the sensing face as the symbol disc is snapped in place after mounting. KT Series capacitive touch sensors may also be mounted in through holes 22.5 mm or larger by using the supplied lock nut.



Mechanical machine start/stop buttons are susceptible to wear and tear. ifm's cylindrical touch sensitive sensors operate without wear because they react to light contact for actuation and therefore provide a long life-in-application.







Operating Principle	Output Function	Connection	Part No.	List Price (1-pc.)
Dynamic	PNP, N.O.	2 m PUR cable	KT5111	\$73.00
Dynamic	PNP, N.O.	0.3 m PUR with M12 pigtail	KT5102	\$73.00
Static	PNP, N.O.	2 m PUR cable	KT5110	\$73.00
Static	PNP, N.O.	0.3 m PUR with M12 pigtail	KT5106	\$73.00
Latching	PNP, N.O.	2 m PUR cable	KT5150*	\$68.00
Latching	PNP, N.O.	0.3 m PUR with M12 pigtail	KT5151*	\$68.00

<sup>\*</sup>With controllable red LED via pin 2.

## Required accessories (sold as pairs)

Туре	Description	Part No.	Unit Price (1-pc.)
-	Cover disc lettering: START	E12377	\$8.00
-	Cover disc lettering: STOP	E12378	\$8.00
	Cover disc symbol: on	E12379	\$8.00
0	Cover disc symbol: off	E12380	\$8.00
	Cover disc transparent	E12386	\$7.00

#### **Cordsets**

Туре	Description	Part No.	Unit Price (1-pc.)
	M12 Micro DC (4-pin) 2 m, PUR	EVC001	\$11.00
0	M12 Micro DC (4-pin) 5 m, PUR	EVC002	\$15.00
6	M12 Micro DC (4-pin) 2 m, PUR	EVC004	\$11.00
	M12 Micro DC (4-pin) 5 m, PUR	EVC005	\$15.00



Can't find the right sensor for your application, call 800-441-8246 or visit www.ifm.com/us

#### **Technical Specs**

Operating voltage: Part Nos.: KT5102 and KT 5106: 12...30 V DC

Part Nos.: KT5110, KT5111, KT5150 and KT5151: 24 V DC  $\pm$  20%

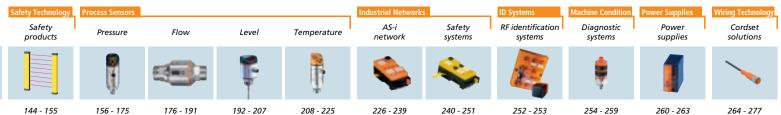
Supply current: 30 mA Current rating: 500 mA

Operating temperature: -40...185 °F (-40...85 °C)

Housing material: PA

Protection: IP65, IP67, IP69K (on the front)







- A reliable alternative to mechanical and optical touch sensors using dynamic and static sensing principles
- Ergonomic design allows sensor to be actuated with a single finger or hand
- Robust polycarbonate housing is resistant to impact and wear, rated IP69K
- Dynamic sensing principle ignores build-up on sensing face
- Optical feedback provided by switching status LEDs

# Capacitive touch sensitive sensors for machine start / stop with light hand touch

Machine operators often require simple start / stop control of their plant machinery by simply pushing or pressing a large button. Traditional mechanical start / stop buttons are often used but these devices are susceptible to wear and tear. ifm now introduces the KT Series capacitive touch sensitive sensor that operates using non-contact sensing and solid state circuitry. With this design, the KT touch sensors will respond with simply a single finger or light touch of the hand, providing an ergonomic advantage.

#### Designed to provide long-life in application

The KT's robust housing is made of scratch-resistant polycarbonate. The completely sealed device is rated IP69K, prevents oil ingress, and ignores build-up on the sensing face.

#### Dynamic and static sensing principles for reliable operation

ifm offers two types of devices for start / stop control.

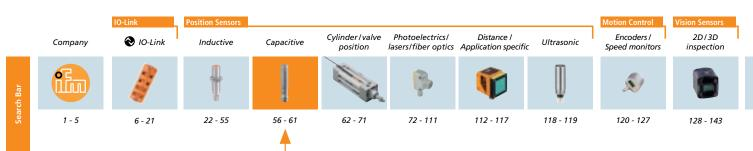
- KT sensors utilizing the dynamic principle give a 300 mS output signal when touched. This principle allows the sensor to ignore build up on the sensing face and suppress interference such as water, layers of ice, or particles that can stick to the sensor face. Even if the operator is wearing a glove, the sensor will trigger.
- The output for KT sensors using the static principle remains on for as long as the sensing face it touched.

#### **Easy mounting**

KT sensors are easily mounted directly to a wall or in other areas with an L-bracket specifically designed to fit the KT. Cover rings in a variety of colors are also available for function association.



Mechanical machine start/stop buttons are susceptible to wear and tear. ifm's KT Series touch sensitive sensors operate without wear because they react to light contact for actuation and therefore provide a long life-in-application.







 Operating Principle	Output Function	Connection	Part No.	List Price (1-pc.)
Dynamic	PNP, N.O.	2 m PUR cable	KT5001	\$152.00
Dynamic	PNP, N.O.	2 m PUR cable, green LEDs controlled via pin 2	KT5009	\$152.00
Dynamic	PNP, N.O.	0.3 m PUR cable with M8 pigtail	KT5002	\$164.00
Dynamic	NPN, N.O.	0.3 m PUR cable with M8 pigtail	KT5007	\$168.00
Static	PNP, N.O.	2 m PUR cable	KT5005	\$166.00
Static	PNP, N.O.	0.3 m PUR cable with M8 pigtail	KT5006	\$175.00

A green cover ring is included. Optional rings can be purchased.

## **Optional accessories (sold as pairs)**

Туре	Description	Part No.	Unit Price (1-pc.)
0	Cover ring, yellow	E80372	\$8.00
0	Cover ring, green	E80373	\$8.00
0	Cover ring, red	E80374	\$8.00
0	Cover ring, blue	E80375	\$8.00
0	Cover ring, orange	E80376	\$8.00
	L-bracket for KT with mounting screws	UK0009	\$26.00

#### **Cordsets**

Туре	Description	Part No.	Unit Price (1-pc.)
	M8 Pico DC (4-pin), 2 m, PUR	EVC150	\$15.00
6	M8 Pico DC (4-pin), 5 m, PUR	EVC151	\$18.00
	M8 Pico DC (4-pin), 2 m, PUR	EVC153	\$15.00
	M8 Pico DC (4-pin), 5 m, PUR	EVC154	\$18.00

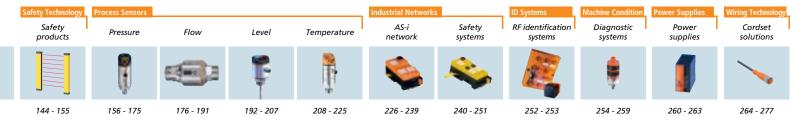
Can't find the right sensor for your application, call 800-441-8246 or visit www.ifm.com/us

## **Technical Specs**

Operating voltage: 12...36 V DC

Supply current: 30 mA
Operating temperature: -40...185 °F (-40...85 °C)
Protection: IP67 / IP69K (on the front)

# Simple and comprehensive website Data sheets, application examples, software downloads, virtual product demos... just one click away. Place orders, tech support 800-441-8246 Visit our product catalog www.ifm.com/us Shop for products online Easy ordering via eShop







- Magnetic T-slot sensors offer significant advantages over Reed switch technology
- Mounts into any cylinder type smooth, tie rod, dovetail and integrated profile – using ifm mounting accessories
- Quick installation! Sensors mount directly from the top of the cylinder – no need to remove end caps
- Excellent repeatability and fast response times enable increased uptime
- Unlimited number of switching cycles extends life-in-application

## Compact housing, simple mounting

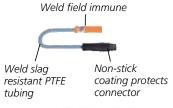
ifm offers miniature T-slot cylinder sensors that easily fit into slot-style cylinders to provide a low-profile mounting. The sensors sit flush against the cylinder slot which prevents physical damage in harsh industrial environments.

## **Technology comparison**

recimology companison						
	Reed	ifm Solid State	Solid State Advantages			
Durability	Low (1-2 M cycles)	High (unlimited cycles)	ifm cylinder sensor has unlimited number of cycles. Typically, a reed switch is replaced many times during the life of a cylinder.			
Repeatability	Low	High	Provides excellent repeatability. Mechanical wear in reed switches can cause the switch point to drift.			
Response Time	Low	High	Fast response time. Reed switches with slower response times cannot maintain their accuracy in high speed applications.			
Sensitivity	Low	High	Can operate reliably with weak magnetic fields. Reed switches require great magnetic strength for sensing.			
Temperature Stability	High	High	Extremely stable operating characteristics over a wide temperature range.			
Longevity	Low	High	Immunity from long-term effects of magnetic fields. Contacts on reed switches can become permanently magnetized over time.			

#### MK sensor for welding

Weld field immune sensor's PTFE tubing protects cable damage due to weld slag.



#### MK dual sensors reduce wiring


Two cylinder sensors per port allows more points and less wiring.



## Mounting comparison



Conventional sensors: Cable and mounting screw are placed at opposite ends of the housing. If the cable is pulled, the sensor can be dislodged.



ifm top-loading sensors:

Cable and mounting screw are at the same end. If the cable is pulled, the sensor stays put.







🔕 IO-l ink



22 - 55

Inductive



56 - 61



Cvlinder / valve



72 - 111

Photoelectrics/





Distance /



118 - 119

Ultrasonic





Encoders /

Speed monitors

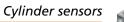


2D/3D

120 - 127



62







Туре	No. of Wires	Output Function	Supply Voltage	Switching Frequency (Hz)	Max Load Current (mA)	Electrical Connection	Part No.	List Price (1-pc.)
	3	PNP, N.O.	1030 VDC	6000	100	Prewired 2 m cable	MK5140	\$55.00
	3	PNP, N.C.	1030 VDC	6000	100	Prewired 2 m cable	MK5156	\$55.00
	3	NPN, N.O.	1030 VDC	10000	100	Prewired 2 m cable	MK5114	\$55.00
	2	PNP/NPN, N.O.	1030 VDC	4000	100	Prewired 2 m cable	MK5103	\$55.00
	3	PNP, N.O.	1030 VDC	6000	100	M8 Snap-fit 0.3 m pigtail	MK5138	\$55.00
	3	PNP, N.C.	1030 VDC	6000	100	M8 Snap-fit 0.3 m pigtail	MK5155	\$55.00
	3	NPN, N.O.	1030 VDC	6000	100	M8 Snap-fit 0.3 m pigtail	MK5137	\$55.00
	2	PNP/NPN, N.O.	1030 VDC	4000	100	M8 Snap-fit 0.3 m pigtail	MK5104	\$55.00
	3	PNP, N.O.	1030 VDC	6000	100	M8 Threaded 0.3 m pigtail	MK5159	\$55.00
	3	NPN, N.O.	1030 VDC	10000	100	M8 Threaded 0.3 m pigtail	MK5152	\$55.00
	3	PNP, N.O.	1030 VDC	6000	100	M12 Threaded 0.3 m pigtail	MK5139	\$55.00
	3	NPN, N.O.	1030 VDC	6000	100	M12 Threaded 0.3 m pigtail	MK5186	\$57.00
	4	PNP, N.O.	1030 VDC	6000	100	M8 Threaded 0.3 m pigtail	MK5208	\$106.00
Dual sensor	4	PNP, N.O.	1030 VDC	6000	100	M12 Threaded 0.3 m pigtail	MK5209	\$106.00
	3	PNP, N.O.	1030 VDC	10000	100	M8 Snap-fit 0.3 m pigtail	MK5215	\$65.00
WFI with protective tubing for welding	3	PNP, N.O.	1030 VDC	10000	100	M12 Threaded 0.3 m pigtail	MK5214	\$66.00

#### **Cordsets**

Туре	Description	Part No.	List Price (1-pc.)
	M8 Pico DC (3-pin) 2 m, PUR	EVC141	\$14.00
<b>W</b>	M8 Pico DC (3-pin) 5 m, PUR	EVC142	\$17.00
	M8 Pico DC (4-pin) 2 m, PUR	EVC150	\$15.00
4	M8 Pico DC (4-pin) 5 m, PUR	EVC151	\$18.00

#### **Cordsets**

Туре	Description	Part No.	List Price (1-pc.)
	M12 Micro DC (4-pin) 2 m, PUR	EVC001	\$11.00
<b>6</b>	M12 Micro DC (4-pin) 5 m, PUR	EVC002	\$15.00



See page 56 and 57 for mounting accessories.

## **Technical Specs**

Voltage drop: 2.5 V; except Part Nos. MK5103: 4.5 V; MK5104: 3.5 V Min. load current: N/A; except Part Nos. MK5103 and MK5104: 5 mA

Leakage current: negligible; except Part Nos.

MK5103, MK5104: < 0.8 mA Operating temperature: -13...185 °F (-25...85 °C)

Protection rating: IP67

Cable jacket material: Magnetic sensitivity:

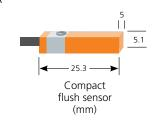
2.0 mT; except Part Nos. MK5103, MK5104, MK5114, MK5152,

MK5192, MK5196: 2.8 mT

Travel speed: max > 10 m/sRepeatability: < 0.2 mm

Pressure

Housing material: PA (polyamide); stainless steel











Flow



Level



Temperature



AS-i




Safety












208 - 225

240 - 251

264 - 277

Cylinder Type	Accessory Type		Accessory Description	Part No.	List Price (1-pc.)
		_	Outside Ø 1119 mm Bore size 7/16 to 9/16" (10-16 mm)	E11975	\$9.00
		_	Outside Ø 1829 mm Bore size 7/8 to 1-1/16" (20-25 mm)	E11976	\$9.00
Smooth	Protective Bracket	_	Outside Ø 2839 mm Bore size 1-1/4" (32 mm)	E11977	\$10.00
Cylinder			Outside Ø 3849 mm Bore size 1-1/2" (40 mm)	E11978	\$10.00
			Outside Ø 4859 mm Bore size 1-3/4" to 2" (50 mm)	E11979	\$10.00
		_	Outside Ø 5869 mm Bore size 2-1/2" (63 mm)	E11980	\$10.00
		_	Outside Ø 7889 mm Bore size 3" (80 mm)	E11981	\$11.00
			Outside Ø 98109 mm Bore size 4" (100 mm)	E11982	\$11.00
	Mounting Adapter		Bore size 5/16 to 1/2" (8, 10, 12 mm)	E11816	\$8.00
	Mounting Adapter		Bore size 9/16 to 7/8" (16 & 20 mm)	E11817	\$8.00
			Bore size 1-1/16 to 1-1/4" (25 & 32 mm)	E11818	\$8.00
	3.0		Bore size 1-1/2" (40 mm)	E11819	\$9.00
		Apr.	Bore size 1-3/4 to 2" (50 mm)	E11820	\$9.00
		-	Bore size 2-1/2" (63 mm)	E11821	\$9.00
		-	Bore size 3" (80 mm)	E11822	\$9.00
			Bore size 4" (100 mm)	E11823	\$9.00
Tie-Rod Cylinder	Protective Bracket		Diameter tie-rod 37 mm	E11913	\$10.00
9 9			Diameter tie-rod 57 mm	E11912	\$10.00
			Diameter tie-rod 511 mm	E11797	\$9.00
	C		Diameter tie-rod 915 mm	E11799	\$10.00
Dovetail Cylinder	Trapezoidal Slot	-	Trapezoidal slot for 12 mm and 1/2" slots	E11796	\$9.00







Cylinder Type	Accessory Type		Accessory Description	Part No.	List Price (1-pc.)
Integrated Profile Cylinders	Integrated Profile Bracket		Integrated profile thickness diameter 915 mm	E11799	\$10.00
		Integrated profile thickness diameter 1420 mm		E11801	\$12.00
			Protective adapter for T-slot cylinder sensors	E12259	\$8.00
Standard Cylinders		Standard T-slot cylinders and C-slot cylinders typically do not require adapters.	If you have a nonstandard cylinder, please contact Technical Support. Call 800-441-8246.	-	-



 $Can't\ find\ the\ right\ sensor\ for\ your\ application,\ call\ 800-441-8246\ or\ visit\ www.ifm.com/us$ 



- For smooth body cylinders, measure the outside diameter of the cylinder with a micrometer. Select a fixing strap and adapter.
- For tie-rod and integrated profile cylinders, measure the rod on the cylinder. Select an adapter.



Safety Technology	Process Sensors				Industrial Network	S	ID Systems	<b>Machine Condition</b>	Power Supplies	Wiring Technology
Safety products	Pressure	Flow	Level	Temperature	AS-i network	Safety systems	RF identification systems	Diagnostic systems	Power supplies	Cordset solutions
			<b>F</b>			<b>&amp;</b>		•		
144 - 155	156 - 175	176 - 191	192 - 207	208 - 225	226 - 239	240 - 251	252 - 253	254 - 259	260 - 263	264 - 277





- Magnetic C-slot sensors offer reliable sensing with no moving parts
- Fits all standard cylinders with 4 mm diameter C-slots
- Quick installation! Sensors easily slide into the top of the cylinder no need to remove end caps
- Excellent repeatability and fast response times enable increased uptime
- Unlimited number of switching cycles extends life-in-application
- Dual cylinder sensor versions simplify wiring 2 sensor elements

## Compact housing, simple mounting

ifm offers miniature C-slot cylinder sensors that are available in flush mount and non-flush mount models. Flush mount sensors are designed for standard C-slot cylinders. Non-flush mount sensors easily fit into small grippers and short stroke cylinders.

**Technology comparison** 

. Company company							
	Reed	ifm Solid State	Solid State Advantages				
Durability	Low (1-2 M cycles)	High (unlimited cycles)	ifm cylinder sensor has unlimited number of cycles. Typically, a reed switch is replaced many times during the life of a cylinder.				
Repeatability	Low	High	Provides excellent repeatability. Mechanical wear in reed switches can cause the switch point to drift.				
Response Time	Low	High	Fast response time. Reed switches with slower response times cannot maintain their accuracy in high speed applications.				
Sensitivity	Low	High	Can operate reliably with weak magnetic fields. Reed switches require great magnetic strength for sensing.				
Temperature Stability	High	High	Extremely stable operating characteristics over a wide temperature range.				
Longevity	Low	High	Immunity from long-term effects of magnetic fields. Contacts on reed switches can become permanently magnetized over time.				

## MK dual sensors reduce wiring



Two cylinder sensors per port allow more points and less wiring.

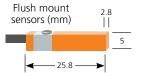
## **Mounting comparison**

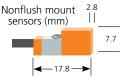


Conventional sensors: Cable and mounting screw are placed at opposite ends of the housing. If the cable is pulled, the sensor can be dislodged.



ifm top-loading sensors: Cable and mounting screw are at the same end. If the cable is pulled, the sensor stays put.









Company





22 - 55



56 - 61





72 - 111



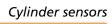
112 - 117



118 - 119











	Туре	No. of Wires	Output Function	Supply Voltage (V DC)	Switching Frequency (Hz)	Max Load Current (mA)	Electrical Connection	Part No.	List Price (1-pc.)
		3	PNP, N.O.	1030	5000	100	M8 Snap fit 0.3 m pigtail	MK5326	\$58.00
Florale measure		3	NPN, N.O.	1030	10,000	100	M8 Snap fit 0.3 m pigtail	MK5308	\$58.00
Flush mount sensors for standard		3	PNP, N.O.	1030	5000	100	M8 Threaded 0.3 m pigtail	MK5328	\$58.00
C-slot cylinders		3	PNP, N.O.	1030	10,000	100	M12 Threaded 0.3 m pigtail	MK5314	\$58.00
5/		3	PNP, N.O.	1030	5000	100	Prewired 2 m cable	MK5325	\$58.00
-		3	NPN, N.O.	1030	10,000	100	Prewired 2 m cable	MK5309	\$58.00
		3	PNP, N.O.	1030	5000	100	M8 Threaded 0.3 m pigtail	MK5350	\$103.00
	Dual sensor	3	PNP, N.O.	1030	5000	100	M12 Threaded 0.3 m pigtail	MK5351	\$103.00
	Protective tubing for welding	3	PNP, N.O.	1030	10,000	100	M8 Snap-fit 0.3 m pigtail	MK5353	\$62.00
		3	PNP, N.O.	1030	5000	100	M8 Snap fit 0.3 m pigtail	MK5330	\$58.00
Nonflush mount sensors for small		3	NPN, N.O.	1030	10,000	100	M8 Snap fit 0.3 m pigtail	MK5307	\$58.00
grippers and short stroke cylinders		3	PNP, N.O.	1030	5000	100	M8 Threaded 0.3 m pigtail	MK5331	\$58.00
		3	PNP, N.O.	1030	10,000	100	M12 Threaded 0.3 m pigtail	MK5304	\$58.00
-	-4	3	PNP, N.O.	1030	5000	100	Prewired 2 m cable	MK5329	\$58.00
0		3	NPN, N.O.	1030	10,000	100	Prewired 2 m cable	MK5306	\$58.00
	Protective tubing for welding	3	PNP, N.O	1030	10,000	100	M8 Snap fit 0.3 m pigtail	MK5352	\$62.00

## **Cordsets**

Туре	Description	Part No.	List Price (1-pc.)
	M8 Pico DC (3-pin) 2 m, PUR	EVC141	\$14.00
<b>**</b>	M8 Pico DC (3-pin) 5 m, PUR	EVC142	\$17.00
	M8 Pico DC (4-pin) 2 m, PUR	EVC150	\$15.00
	M8 Pico DC (4-pin) 5 m, PUR	EVC151	\$18.00
	M12 Micro DC (4-pin) 2 m, PUR	EVC001	\$11.00
<b>S</b>	M12 Micro DC (4-pin) 5 m, PUR	EVC002	\$15.00

## **Technical Specs**

Voltage drop: 2.5 V
Min. load current: N/A
Leakage current: negligible

Operating temperature: -13...185 °F (-25...85 °C)

Protection rating: IP67 Cable jacket material: PUR

Magnetic sensitivity: 2.0 mT; except Part Nos. MK5304, MK5306, MK5307, MK5308, MK5309, MK5314: 2.8 mT

Travel speed: max > 10 m/sRepeatability: < 0.2 mm

Housing material: PA (polyamide); stainless steel

Can't find the right sensor for your application, call 800-441-8246 or visit www.ifm.com/us

Safety Technology	Process Sensors				Industrial Network	S	ID Systems	Machine Condition	Power Supplies	Wiring Technology
Safety products	Pressure	Flow	Level	Temperature	AS-i network	Safety systems	RF identification systems	Diagnostic systems	Power supplies	Cordset solutions
			<b>F</b>			<b>&amp;</b>		•		
144 - 155	156 - 175	176 - 191	192 - 207	208 - 225	226 - 239	240 - 251	252 - 253	254 - 259	260 - 263	264 - 277





- Inductive sensing technology provides non-contact detection of valve position
- One sensor provides two separate outputs indicating open/ closed position
- Sensor and target puck feature low-profile design that's 1/4 the size of switchboxes
- Bright LEDs on sensor indicates open/closed valve position
- No open cavities, completely sealed against the effects of liquids

## Quarter-turn valve position sensors

Quarter-turn valves with pneumatic actuators are used for process control in industrial automation. Typical applications for these devices include tank farms, diverter valves, valve skids and valve banks.

Traditional valve position feedback solutions can include large switchboxes. These high-maintenance packages are mounted on top of the actuator and use mechanical devices and cams to indicate valve position. Since the mechanical arm must make physical contact with the cam, it can stick, bounce, or actually break. If the switchbox fills with water, other problems can occur including corrosion, loss of signal, and short circuits.

ifm efector's IN Series proximity sensors work on a non-contact sensing principle, and because there are no moving parts, they are less likely to become misaligned, wear out, or break. The IN Series is also unaffected by water ingress because of its completely sealed construction.



Challenge: Limit switches physically contact cams to indicate valve position. These mechanical switches can stick, break and wear.




**Solution:** ifm efector's inductive sensing technology provides non-contact sensing of valve position. With no physical contact, the sensor has a long life-in-application.

How does it work?



An ifm valve position feedback solution includes a sensor, cable assembly and a rotating target puck.



Step 1 Select an ifm valve position sensor

Step 2 Select a target puck

Step 3 Select a cordset

A rotating puck, which is mounted on the actuator stem, contains two stainless steel targets positioned 90° apart on the puck at different heights.

As the valve opens and closes, the puck rotates, moving a target in front of the sensor providing valve position feedback.

Cvlinder / valve Photoelectrics/ Distance / Encoders / Company 🔕 IO-l ink Inductive Capacitive Ultrasonic lasers/fiber optics Application specific Speed monitors 22 - 55 56 - 61 62 - 71 72 - 111 112 - 117 118 - 119



2D/3D

inspection





1 Туре	Dimensions	Output Function	Solenoid Control Output	Supply Voltage (V)	Switching Frequency (Hz)	Max. Load Current (mA)	Electrical Connection	Part No.	List Price (1-pc.)
4	40 x 26 x 47	2 x PNP, N.O.	no	1036	1300	250	1 x M12	IN5327	\$164.00
WEW;	60 x 33 x 92	2 x PNP, N.O.	yes	1030	500	100	2 x M12*	IN5417	\$213.00
	40 x 26 x 92	2 x N.O.	no	20140 AC / 10140 DC	25	200	1 x 7/8"	IN0117	\$175.00
	60 x 33 x 92	2 x PNP, N.O.	yes	1030	500	100	2 x terminal chamber	IN5409	\$213.00
WEW,	60 x 33 x 92	2 x N.O.	yes	20250 AC / DC	25 AC / 50 DC	350 AC / 100 DC	2 x terminal chamber	IN0131	\$185.00

<sup>\* 1</sup> male M12 connector and 1 female M12 connector. Sensing range: 4 mm nonflush, Protection: IP67, Operating temp: -13...176 °F (-25...80 °C) except Part No. IN0131: -13...158 °F (-25...70 °C)

ifm's new target pucks for position feedback on quarter-turn actuators reduce installation complexity. The pucks are visible from a distance thanks to bright yellow position indicators.

#### ifm offers:



Basic puck version for standard 90 degree applications

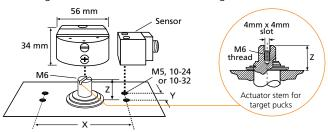


144 - 155

Adjustable puck for applications with different position of the target

## Selecting a puck kit

Select a puck kit according to the dimensions of your ISO Namur actuator. The X and Y dimensions are the position of the actuator mounting holes. The Z dimension is the height of the actuator stem.



	Dimensions XxYxZ (mm)	Puck Style	Puck mounting screw thread	Sensor mounting screw thread	Part No.	List Price (1-pc.)
	80 x 30 x 20	basic	M6	10-24, 10-32, M5	UV0019	\$35.00
⋚	80 x 30 x 20	adjustable	M6	10-24, 10-32, M5	UV0021	\$45.00
Æ	80 x 30 x 30	basic	M6	10-24, 10-32, M5	UV0020	\$35.00
	80 x 30 x 30	adjustable	M6	10-24, 10-32, M5	UV0022	\$45.00
	130 x 30 x 30	basic	M6	10-24, M5	U20114	\$49.00
	130 x 30 x 50	basic	M6	10-24, M5	U20118	\$60.00

176 - 191

192 - 207

208 - 225

#### **Cordsets**

<b>3</b> Туре	Description	Part No.	List Price (1-pc.)
Female	M12 Micro DC (4-pin), 5 m, PVC	EVT001	\$20.00
	M12 Micro DC (4-pin), 10 m, PVC	EVT002	\$24.00
	M12 Micro DC (4-pin), 25 m, PVC	EVT003	\$37.00
Female	7/8" Mini AC (5-pin) 2 m, PVC	E18042	\$37.00
	7/8" Mini AC (5-pin) 4 m, PVC	E18043	\$50.00
Male	M12 Micro DC (4-pin), 5 m, PVC	EVT072	\$22.00
6	M12 Micro DC (4-pin), 10 m, PVC	EVT073	\$23.00

## **Accessories for IN5409 and IN0131**

Туре	Description	Part No.	List Price (1-pc.)
	Cable gland · M20 x 1.5 Housing materials: PA 6.6	E12208	\$4.00
	Protective cap · M20 x 1.5 Housing materials: PA 6.6	E12209	\$4.00
	Protective cover for screw slots (10 pack)	E12212	\$6.00

Safety Technology	Process Sensors				Industrial Networks		ID Systems	<b>Machine Condition</b>	Power Supplies	Wiring Technology
Safety products	Pressure	Flow	Level	Temperature	AS-i network	Safety systems	RF identification systems	Diagnostic systems	Power supplies	Cordset solutions
			F			<b>&amp;</b>		•		

226 - 239

240 - 251

264 - 277





- Actuator Sensor-interface networks an entire system of valves
- Non-contact sensor detects open and closed position of quarter-turn valves
- AS-i networking connects up to 62 quarter-turn and 62 solenoid valves
- Connects to DeviceNet, Profibus, and Ethernet
- Parallel wiring is replaced by a 2-wire cable carrying both data and power

# Integrated AS-i networking connection for pneumatic valves



Valve applications such as tank farms and valve skids require a large number of feedback devices. These devices are connected back to a PLC which monitors valve position. With the growing number of valves being used and minimal plant floor space available, wiring has become time-consuming and difficult to troubleshoot. To reduce wiring, a simple solution is to apply the AS-i networking system.

AS-i networks an entire system of valves with only one 2-wire cable, completely eliminating wire bundles. Valve position sensors with AS-i connectivity provide an integrated connection for the solenoid valve. Connection to the control unit is made with a 2-wire AS-i cable.

This solution provides remote indication of valve status and can connect to higher level bus systems via DeviceNet, Profibus, and Ethernet. Up to 62 quarter-turn valve feedback devices and 62 solenoids can be connected to one AS-i master.

- Connects to higher-level bus systems
- Provides non-contact valve position
- Sensor and puck feature low-profile design that is one-quarter the size of a switchbox
- The valve sensor uses an integrated output for the solenoid valve.
- Mounts on all ISO standard type actuators.

Please refer to pages 202-217 for more details and products for AS-i networking.

An ifm AS-i valve feedback solution includes a sensor, cable assembly, rotating target puck and AS-i cable



Step 1 Select an ifm valve position sensor

Step 2 Select a target puck

Step 3 Select a DIN-style connector

Photoelectrics/ 2D/3D Cvlinder / valve Distance / Encoders / IO-Link Company Inductive Capacitive Ultrasonic lasers/fiber optics Application specific Speed monitors inspection 22 - 55 56 - 61 62 - 71 72 - 111 112 - 117 118 - 119 120 - 127

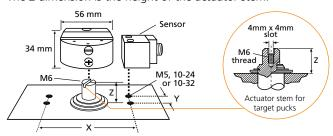




1 Туре	Dimensions	Sensing Range (mm)	Material	Supply Voltage (V DC)	Protection	Switching Frequency (Hz)	Max. Load Current (mA)	Part No.	List Price (1-pc.)	
AS-i connect	AS-i connection · M12 connector · 2 inputs									
	55 x 60 x 35	4 nf	PBT (Pocan)	26.531.6	IP67	-	-	AC2315	\$235.00	
AS-i connec	tion · M12 connect	or · 2 inputs / '	1 output · Output	function transis	tor PNP					
	55 x 60 x 35	4 nf	PBT (Pocan)	26.531.6	IP67	-	100	AC2316	\$252.00	
AS-i connec	AS-i connection · M12 connector · 2 inputs / 2 outputs · Output function transistor PNP									
	55 x 60 x 35	4 nf	PBT (Pocan)	26.531.6	IP67	-	100	AC2317	\$277.00	

## Selecting a puck kit

Select a puck kit according to the dimensions of your ISO Namur actuator. The X and Y dimensions are the position of the actuator mounting holes. The Z dimension is the height of the actuator stem.



Dimensions XxYxZ (mm)	Puck Style	Puck mounting screw thread	Sensor mounting screw thread	Part No.	List Price (1-pc.)
80 x 30 x 20	basic	M6	10-24, 10-32, M5	UV0019	\$35.00
80 x 30 x 20	adjustable	M6	10-24, 10-32, M5	UV0021	\$45.00
80 x 30 x 30	basic	M6	10-24, 10-32, M5	UV0020	\$35.00
80 x 30 x 30	adjustable	M6	10-24, 10-32, M5	UV0022	\$45.00
130 x 30 x 30	basic	M6	10-24, M5	U20114	\$49.00
130 x 30 x 50	basic	M6	10-24, M5	U20118	\$60.00
	XxYxZ (mm) 80 x 30 x 20 80 x 30 x 20 80 x 30 x 30 80 x 30 x 30 130 x 30 x 30	XxYxZ (mm)         Style           80 x 30 x 20         basic           80 x 30 x 20         adjustable           80 x 30 x 30         basic           80 x 30 x 30         adjustable           130 x 30 x 30         basic	Dimensions XxYxZ (mm)         Puck Style         mounting screw thread           80 x 30 x 20         basic         M6           80 x 30 x 20         adjustable         M6           80 x 30 x 30         basic         M6           80 x 30 x 30         basic         M6           80 x 30 x 30         adjustable         M6           130 x 30 x 30         basic         M6	Dimensions XxYxZ (mm)         Puck Style         mounting screw thread         mounting screw thread           80 x 30 x 20         basic         M6         10-24, 10-32, M5           80 x 30 x 20         adjustable         M6         10-24, 10-32, M5           80 x 30 x 30         basic         M6         10-24, 10-32, M5           80 x 30 x 30         adjustable         M6         10-24, 10-32, M5           80 x 30 x 30         basic         M6         10-24, 10-32, M5           130 x 30 x 30         basic         M6         10-24, M5	Dimensions XxYxZ (mm)         Puck Style         mounting screw thread         mounting screw thread         mounting screw thread         Part No.           80 x 30 x 20         basic         M6         10-24, 10-32, M5         UV0019           80 x 30 x 20         adjustable         M6         10-24, 10-32, M5         UV0021           80 x 30 x 30         basic         M6         10-24, 10-32, M5         UV0020           80 x 30 x 30         adjustable         M6         10-24, 10-32, M5         UV0022           130 x 30 x 30         basic         M6         10-24, M5         U20114

**NEW!** ifm's new target pucks for position feedback on quarter-turn actuators reduce installation complexity. The pucks are visible from a distance thanks to bright yellow position indicators.

#### ifm offers:



Basic puck version for standard 90 degree applications



Adjustable puck for applications with different position of the target

## **6** DIN patchcords

Туре	Description	Part No.	List Price (1-pc.)
	DIN A (18 mm) to M12 Micro DC patchcords, 0.3 m	E11416	\$29.00
	DIN B (10 mm) to M12 Micro DC patchcords, 0.3 m	E11421	\$29.00
	DIN C (8 mm) to M12 Micro DC patchcords, 0.3 m	E11426	\$31.00

Safety Technology	Process Sensors				Industrial Network	5	ID Systems	<b>Machine Condition</b>	Power Supplies	Wiring Technology
Safety products	Pressure	Flow	Level	Temperature	AS-i network	Safety systems	RF identification systems	Diagnostic systems	Power supplies	Cordset solutions
			<b>F</b>			<b>&amp;</b>		•		
144 - 155	156 - 175	176 - 191	192 - 207	208 - 225	226 - 239	240 - 251	252 - 253	254 - 259	260 - 263	264 - 277





- Industry standard 12 mm diameter housing provides simple mounting
- LEDs indicate power, output and marginal signal for easy installation and maintenance
- Durable metal housing resists mechanical damage
- Adjustable sensitivity enables greater accuracy for reliable target detection
- Alarm output alerts user when signal is marginal due to sensor misalignment or cleaning

## Simplified alignment and maintenance

OF photoelectric sensors include signal strength monitoring capabilities with LED indications that simplify installation, identify fault conditions, and provide output status. The sensor provides predictive maintenance to increase uptime throughout the production process. In applications where dust, dirt or moisture accumulates on the lenses, the OF sensor continuously monitors the strength of the received signal.



#### Ease of installation

For quick setup and alignment, the OF sensor will indicate a green LED when mounting is optimal and when power is on.

#### Ease of predictive maintenance

Quickly identify fault conditions that can cause downtime in your production process. The strength of the returned signal can be seriously degraded in applications where dust, dirt or moisture accumulates. Under marginal operating conditions, a red LED provides a visual warning.

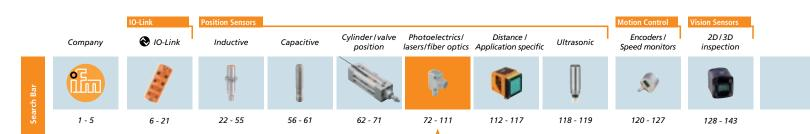
#### Ease of setup

The OF photoelectric has a yellow LED that indicates the status of the sensor output. If an overload or short circuit fault occurs at the sensor output, the yellow LED will flash at a 3 Hz frequency.

#### Compact and reliable



Designed for industrial automation applications, the robust OF photoelectric sensor features a metal housing with bright LEDs for simple alignment and fault indication.







Functio	on	Range	Output	Spot Ø at max range	SupplyCurrent	Switching Frequency	Light Source	Part No.	List Price (1-pc.)
D:((		1400 mm	LO/DO PNP	185 mm	35 mA	400 Hz	Infrared 880 nm	OF5027	\$122.00
Diffuse	<b>2</b>	1400 mm	LO/DO NPN	185 mm	35 mA	400 Hz	Infrared 880 nm	OF5060	\$122.00
Polarized	7	200800 mm	LO/DO PNP	70 mm	35 mA	400 Hz	Red light 660 nm	OF5025	\$117.00
retro-reflective		<del>(</del>	200800 mm	LO/DO NPN	70 mm	35 mA	400 Hz	Red light 660 nm	OF5062
Thru-beam receiver	<b>→</b>	04 m	LO/DO PNP	-	30 mA	400 Hz	-	OF5022	\$88.00
Thru-beam transmitter	<b>→</b>	04 m	-	700 mm	25 mA	-	Infrared 880 nm	OF5021	\$77.00

#### **Optional Accessories**

Туре	Description	Part No.	List Price (1-pc.)
Sin	Short swivel bracket for OF	E20860	\$11.00
5	Tall swivel bracket for OF	E20856	\$12.00
1	50 mm reflector	E20956	\$9.00
W	80 mm reflector	E20005	\$8.00
9	Swivel bracket with 50 mm reflector	E20997	\$16.00
	Swivel bracket with 80 mm reflector	E20995	\$24.00

#### Cordsets

Type	Description	Part No.	List Price (1-pc.)
W	M12 Micro DC (4-pin) 2 m, PUR	EVC001	\$11.00
	M12 Micro DC (4-pin) 5 m, PUR	EVC002	\$15.00
	M12 Micro DC (4-pin) 2 m, PUR	EVC004	\$11.00
9	M12 Micro DC (4-pin) 5 m, PUR	EVC005	\$15.00
	M12 Micro DC (4-pin) 2 m, PUR, LED	EVC007	\$13.00
	M12 Micro DC (4-pin) 5 m, PUR, LED	EVC008	\$16.00



Can't find the right sensor for your application, call 800-441-8246 or visit www.ifm.com/us

#### **Technical Specs**

Supply voltage: 10...36 VDC

No. of wires: 3-wire; Part No. OF5021: 2-wire


Maximum load current: 200 mA Voltage drop: <2.5 V Leakage current: Negligible Connector: M12

Housing material: Optalloy-plated brass

Lens material: PMMA

Operating temperature: -13...140 °F (-25...60 °C)









- Robust photoelectric resists mechanical damage
- Metal M18 mounting threads will not strip eliminating a common problem with plastic threads
- Long sensing range in a small package offers more application flexibility
- Powerful visible red light source with large spot diameter enables easy alignment and quick setup
- Industry standard M12 connector withstands high torquing and provides easy maintenance

## **Durable metal housings with** long sensing ranges

ifm's OG Series photoelectrics are stronger and more durable than traditional plastic housings. The sensor's durable metal M18 mounting threads will not strip – a common problem with plastic threads. Its standard M12 connector withstands high torquing and provides quick wiring.



OG sensors are more durable than plastic housings that can wear or break over time.


## Black Grev White 40 \* OGH280

#### Reliable performance regardless of target color

\* The 100 mm sensing range background suppression model is rated for ±10% of nominal sensing range for all target colors.

#### **High performance** background suppression

The OG background suppression sensor uses diode array technology that enables the sensor to differentiate between the target and the background regardless of background color.











Cylinder/valve



Photoelectrics/



112 - 117



















Distance /



Encoders /



22 - 55

56 - 61 62 - 71

72 - 111

118 - 119 120 - 127





Function		Range	Output	Spot Ø at max range	Supply Current	Switching Frequency	Light Source	Part No.	List Price (1-pc.)
Diffuse background		100 mm	LO PNP	7 mm	25 mA	1000 Hz	Red light 624 nm	OGH280	\$83.00
suppression		100 mm	LO NPN	7 mm	25 mA	1000 Hz	Red light 624 nm	OGH282	\$82.00
Diffuse background		200 mm	LO PNP	13 mm	25 mA	1000 Hz	Red light 624 nm	OGH281	\$83.00
suppression		200 mm	LO NPN	13 mm	25 mA	1000 Hz	Red light 624 nm	OGH283	\$84.00
Diffuse background		15200 mm	LO/DO PNP	13 mm	25 mA	1000 Hz	Red light 624 nm	OGH580	\$86.00
suppression with pushbutton adjustment	<b>(</b>	15200 mm	LO/DO NPN	13 mm	25 mA	1000 Hz	Red light 624 nm	OGH581	\$86.00
Polarized	<b></b> 1	0.14 m	DO PNP	160 mm	20 mA	1000 Hz	Red light 624 nm	OGP280	\$75.00
retro-reflective	7	0.14 m	DO NPN	160 mm	20 mA	1000 Hz	Red light 624 nm	OGP282	\$75.00
Thru-beam		020 m	DO PNP	-	20 mA	1000 Hz	_	OGE280	\$72.00
receiver	<b>→</b>	020 m	DO NPN	_	20 mA	1000 Hz	_	OGE282	\$72.00
Thru-beam transmitter	<b>→</b>	020 m	_	800 mm	20 mA	_	Red light 624 nm	OGS280	\$64.00

<b>.</b>	
Optional	Accessories
- p	

Туре	Description	Part No.	List Price (1-pc.)
49	Extended rail bracket for OG sensor	UE0002	\$13.00
	50 mm reflector	E20956	\$9.00
9	80 mm reflector	E20005	\$8.00
Q p	Extended rail bracket w/ 50 mm reflector	UE0004	\$23.00
	Extended rail bracket w/ 80 mm reflector	UE0005	\$27.00

#### **Cordsets**

Туре	Description	Part No.	List Price (1-pc.)
	M12 Micro DC (4-pin) 2 m, PUR	EVC001	\$11.00
<b>S</b>	M12 Micro DC (4-pin) 5 m, PUR	EVC002	\$15.00
_	M12 Micro DC (4-pin) 2 m, PUR	EVC004	\$11.00
0	M12 Micro DC (4-pin) 5 m, PUR	EVC005	\$15.00
	M12 Micro DC (4-pin) 2 m, PUR, LED	EVC007	\$13.00
-	M12 Micro DC (4-pin) 5 m, PUR, LED	EVC008	\$16.00



Can't find the right sensor for your application, call 800-441-8246 or visit www.ifm.com/us

#### **Technical Specs**

Supply voltage: 10...30 VDC

No. of wires: 3-wire; Part No. OGS280: 2-wire


Maximum load current: 200 mA Voltage drop: <2.5 V Leakage current: Negligible Connector: M12

Housing material: Metal alloy, PA, LCP, EPDM

Lens material: PMMA

Operating temperature: -13...140 °F (-25...60 °C)









- 316 stainless steel housing designed and tested to withstand industrial automation applications
- Industry standard 18 mm diameter photoelectric suits a variety of applications
- Extremely long sensing ranges for application flexibility
- Innovative two-pushbutton 'Teach Mode' offers simple adjustment for quick setup
- Flexible mounting bracket system simplifies installation

#### Innovative teach mode

ifm's OG M18 tubular sensors are designed to provide reliable position detection in factory automation applications. The sensor's innovative two-pushbutton 'Teach Mode' operation establishes light-on / dark-on programming with the press of a button. This functionality eliminates traditional teach programming that can be complicated and difficult to apply.



The innovative teach method eliminates complex programming. The sensor features one button each for teaching a precise on and off state for the sensor signal. For example:

#### **OUT-off**

Mount and align the sensor in the application.
The sensor's visible red light simplifies adjustment.
Press the OUT-off (output off) button for two seconds.



#### **OUT-on**


Position the object to be detected. Press the OUT-on *(output on)* button. The sensor is now ready for operation.

For precise sensing applications, the background suppression models provide high accuracy. The sensor's microprocessor provides automatic calibration and can differentiate between the target and the background which is ideal for conveying applications.

# Bracket system offers accurate alignment



Innovative mounting brackets offer quick installation and setup. The bracket rotates 360° in each of two axes to achieve the most accurate alignment.







Function		Range	Output	Spot Ø at max range	Supply Current	Switching Frequency	Light Source	Part No.	List Price (1-pc.)	
Diffuse background		15300 mm	LO/DO PNP	25 mm	25 mA	1000 Hz	Red light 624 nm	OGH500	\$118.00	
suppression	<b>—</b>	15300 mm	LO/DO NPN	25 mm	25 mA	1000 Hz	Red light 624 nm	OGH502	\$118.00	
Diffuse	2	2800 mm	LO/DO PNP	66 mm	25 mA	2000 Hz	Red light 624 nm	OGT500	\$114.00	
Polarized	<b>→</b> 1	0.035 m	LO/DO PNP	200 mm	20 mA	2000 Hz	Red light 624 nm	OGP500	\$114.00	
retro-reflective	7	<del>(</del>	0.035 m	LO/DO NPN	200 mm	20 mA	2000 Hz	Red light 624 nm	OGP503	\$114.00
Thru-beam		025 m	LO/DO PNP	_	11 mA	1000 Hz	_	OGE500	\$98.00	
receiver		<b>→</b>	025 m	LO/DO NPN	-	11 mA	1000 Hz	_	OGE503	\$98.00
Thru-beam transmitter	<b>→</b>	025 m	-	1000 mm	20 mA	-	Red light 624 nm	OGS500	\$80.00	

#### **Optional Accessories**

Туре	Description	Part No.	List Price (1-pc.)
	Short swivel bracket for OG, die cast zinc	E20718	\$12.00
	Tall swivel bracket for OG, die cast zinc	E20719	\$11.00
400	50 mm reflector	E20956	\$9.00
0	80 mm reflector	E20005	\$8.00
9	Swivel bracket with 50 mm reflector	E20997	\$16.00
	Swivel bracket with 80 mm reflector	E20995	\$24.00

#### **Cordsets**

Туре	Description	Part No.	List Price (1-pc.)
	M12 Micro DC (4-pin) 2 m, PUR	EVC001	\$11.00
0	M12 Micro DC (4-pin) 5 m, PUR	EVC002	\$15.00
-	M12 Micro DC (4-pin) 2 m, PUR	EVC004	\$11.00
3	M12 Micro DC (4-pin) 5 m, PUR	EVC005	\$15.00
	M12 Micro DC (4-pin) 2 m, PUR, LED	EVC007	\$13.00
-	M12 Micro DC (4-pin) 5 m, PUR, LED	EVC008	\$16.00



Can't find the right sensor for your application, call 800-441-8246 or visit www.ifm.com/us

#### **Technical Specs**

Supply voltage: 10...36 VDC

No. of wires: 3-wire; Part No. OGS500: 2-wire Maximum load current: 200 mA (60°C) / 150 mA (80°C)


Voltage drop: <2.5 V Leakage current: Negligible Connector: M12

Housing material: 316 stainless steel, PA, LCP, EPDM, TPU

Lens material: PMMA

Operating temperature: -13...176°F (-25...80°C)










- Class 1 laser light source detects small objects and provides visual indication of beam alignment
- 316 stainless steel housing designed and tested to withstand industrial automation applications
- Extremely long sensing ranges for application flexibility
- Innovative two-pushbutton 'Teach Mode' offers simple adjustment for quick setup
- Flexible mounting bracket system simplifies installation

# Class 1 laser sensors detect small parts at long distances

Laser sensors are used where detection of small objects or precise positioning is required. Laser light consists of light waves of a single wavelength, high in energy and power density because the waves are in phase with each other. This results in a tightly focused, almost parallel light beam that can detect very small objects at long ranges.

An important feature of the laser is that the light beam is visible, and during set-up of the sensor, the laser power is increased. This provides a bright light spot clearly visible even in the daylight which aids alignment. ifm efector also offers fine adjustment mounting brackets that allow the laser sensors to be precisely aligned for optimum performance.

The OG Series laser sensors are listed as FDA Class I Laser Products and comply with the international standard IEC60825 and European standard EN60825 which describe the operation of laser sensors.



#### Innovative teach mode




The innovative teach mode eliminates complex programming. The sensor features one button each for teaching a precise on and off state for the sensor signal.



#### PNP to NPN converter cordset

This cordset converts PNP outputs to NPN outputs.

Part no.: EVC01E (5 meters) List price (1-pc): \$19.00







Function		Range	Output	Spot Ø at max range	Supply Current	Switching Frequency	Light Source	Part No.	List Price (1-pc.)	
Diffuse background suppression		20200 mm	LO/DO PNP	1.2 mm	15 mA	1000 Hz	Class 1 laser	OGH700	\$266.00	
Polarized	<b></b>	0.215 m	LO/DO PNP	40 mm	15 mA	2000 Hz	Class 1 laser	OGP700	\$263.00	
retro-reflective		<del></del>	0.22 m	LO/DO PNP	5 mm	15 mA	2000 Hz	Class 1 laser	OGP701	\$263.00
Thru-beam	<b>→</b>	060 m	LO/DO PNP	-	11 mA	1000 Hz	Class 1 laser	OGE700	\$142.00	
receiver			02 m	LO/DO PNP	-	11 mA	1000 Hz	Class 1 laser	OGE701	\$142.00
Thru-beam transmitter	<b>→ →</b>	060 m	-	150 mm	13 mA	-	Class 1 laser	OGS700	\$206.00	
		02 m	_	5 mm	13 mA	_	Class 1 laser	OGS701	\$206.00	

#### **Optional Accessories**

Туре	Description	Part No.	List Price (1-pc.)
	Fine adjust swivel bracket for OG laser	E20987	\$47.00
The same	Rail mount package, fine adjust swivel bracket for OG laser	E20868	\$58.00
	10 x 50 mm reflector	E20988	\$16.00
	50 x 50 mm reflector	E20722	\$15.00
	10 mm reflector	E20990	\$12.00
	19 mm reflector	E20993	\$12.00

#### **Cordsets**

Туре	Description	Part No.	List Price (1-pc.)
	M12 Micro DC (4-pin) 2 m, PUR	EVC001	\$11.00
<b>6</b>	M12 Micro DC (4-pin) 5 m, PUR	EVC002	\$15.00
_	M12 Micro DC (4-pin) 2 m, PUR	EVC004	\$11.00
0.	M12 Micro DC (4-pin) 5 m, PUR	EVC005	\$15.00
	M12 Micro DC (4-pin) 2 m, PUR, LED	EVC007	\$13.00
0	M12 Micro DC (4-pin) 5 m, PUR, LED	EVC008	\$16.00



Can't find the right sensor for your application, call 800-441-8246 or visit www.ifm.com/us

#### **Technical Specs**

Supply voltage: 10...36 VDC
Light source: Red light 655 nm
No. of wires: 3-wire
Maximum load current: 200 mA
Voltage drop: <2.5 V
Leakage current: Negligible
Connector: M12

Housing material: 316 stainless steel

Lens material: PMMA


Operating temperature: 14...140 °F (-10...60 °C)

Protection: IP67

CLASS 1 LASER PRODUCT IEC60825-1:2007 IEC60825-1:2014 21CFR PART1040

Class 1 Laser









- Compact M18 diameter photoelectrics withstand harsh environments
- Simple two-wire AC design does not require grounding wire allowing quick installation
- Tubular versions offer application flexibility
- Long sensing ranges reduce failure from mechanical damage and increase uptime
- Integrated microprocessor-based electronics offer high performance in the toughest applications

## **Compact solutions for industrial environments**

ifm's M18 diameter sensors are designed to provide reliable position detection in harsh industrial applications.


The product family offers long sensing ranges that increase the distance between the sensor and the target, preventing failures from physical damage. Integrated microprocessor-based electronics offer high performance in the toughest applications.



- Industry standard 18 mm diameter tubular housing
- Automatic pushbutton provides easy setup adjustment and simplifies installation
- One-piece molded unit is completely sealed against environment
- Electronic lock prevents unauthorized adjustments



The OG tubular's 2-wire design simplifies wiring. No ground wire is required.







Function		Range	Output	Spot Ø at max range	Min. Load Current	Switching Frequency	Light Source	Part No.	List Price (1-pc.)		
D:tt	<b>2</b>		1600 mm	LO	169 mm	5 mA	25 Hz	Infrared 880 nm	OG0035	\$103.00	
Diffuse	<b>—</b>		1600 mm	DO	169 mm	5 mA	25 Hz	Infrared 880 nm	OG0041	\$103.00	
Polarized =			0.13 m	LO	262 mm	5 mA	25 Hz	Red Light 660 nm	OG0044	\$103.00	
retro-reflectiv	re 🛨		0.13 m	DO	262 mm	5 mA	25 Hz	Red Light 660 nm	OG0033	\$103.00	
Thru-beam	am 📦			015 m	LO	_	5 mA	25 Hz	-	OG0031	\$89.00
receiver		<u>-</u>	015 m	DO	-	5 mA	25 Hz	_	OG0039	\$89.00	
Thru-beam transmitter	<b>→→</b>		015 m	-	2000 mm	5 mA	_	Infrared 880 nm	OG0030	\$72.00	

#### **Optional Accessories**

Туре	Description	Part No.	List Price (1-pc.)
GW.	Short swivel bracket for OG tubular, die cast zinc	E20718	\$12.00
	Tall swivel bracket for OG tubular, die-cast zinc	E20719	\$11.00
100	50 mm reflector	E20956	\$9.00
9	80 mm reflector	E20005	\$8.00
(P)	Extended rail bracket w/ 50 mm reflector	UE0004	\$23.00
	Extended rail bracket w/ 80 mm reflector	UE0005	\$27.00
(P)	Swivel bracket with 50 mm reflector	E20997	\$16.00
	Swivel bracket with 80 mm reflector	E20995	\$24.00

#### **Cordsets**

Туре	Description	Part No.	List Price (1-pc.)
	1/2" Micro AC, (3-pin), 5 m, PVC	E18212	\$15.00
	1/2" Micro AC, (3-pin), 10 m, PVC	E18213	\$19.00
	1/2" Micro AC, (3-pin), 5 m, PVC	E18214	\$15.00
	1/2" Micro AC, (3-pin), 10 m, PVC	E18215	\$19.00

Can't find the right sensor for your application, call 800-441-8246 or visit www.ifm.com/us

#### **Technical Specs**

Supply voltage: 20...250 V AC (47... 63 Hz)

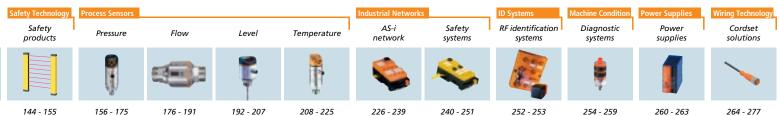
No. of wires: 2-wire


Maximum load current: 180 mA (40°C) / 90 mA (80 °C)

Voltage drop: < 8 V
Leakage current: 1.7 mA
Connector: 1/2" Micro AC
Housing material: PBT
Lens material: PMMA

Lens material: PMMA
Operating temperature: -13...176 °F (-25...80 °C)







- PMD "time-of-flight" technology enables long sensing ranges up to 2 meters (6.5 ft) and eliminates need for sensors with reflectors
- Superior optical performance independent of target color
- Additional features such as plug-and-play replacement, real-time recipe changes and diagnostic feedback
- Digital transmission of target distance
- Reliable background suppression with no false triggers from highly reflective objects such as stainless steel
- M30 diameter, Class 1 and Class 2 laser

## OID with easy-turn setup applies "Time-of-Flight" measurement via PMD Technology



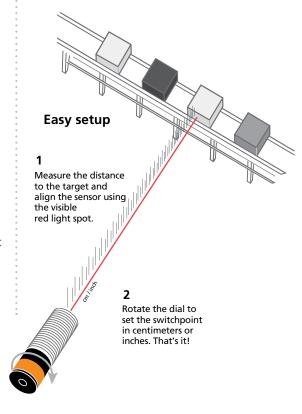
**NEW!** The OID Series photoelectric sensors integrate "Time of Flight" sensing principle with PMD technology to provide reliable sensing in industrial automation applications. The advantages of PMD technology include extremely long sensing ranges, reliable background suppression, visible red light spot for setup and high excess gain. The OID's sensing range can reach up to 2 meters.

The OID Series sensors offer reliable optical performance independent of target color. Whether shiny, matte, dark or light objects, the OID provides superior background suppression.

Models OID200, OID202 and OID250 feature a rotatable ring for guickly setting the switchpoint. Parameters may also be set via the IO-Link LineRecorder Device software. Models OID204 and 254 are designed with a one-piece, completely sealed stainless steel housing. These robust sensors are ideal for harsh environments. The parameters are set using IO-Link.



The OID allows you to select the setpoint in inches and centimeters by turning the rotatable setting ring. A visible red light spot helps to align the sensor. No power is required for simple bench setup.



Time of flight principle This principle measures a distance based on the time it takes light to travel to an object and back to the

receiver.

Company

🔕 IO-l ink

2D/3D Cvlinder / valve Photoelectrics/ Distance / Encoders / Inductive Capacitive Ultrasonic lasers/fiber optics Application specific Speed monitors inspection 22 - 55 56 - 61 62 - 71 72 - 111 112 - 117 118 - 119 120 - 127





Туре	Range	Output	Spot Ø at Max. Range	Supply Current	Switching Frequency	Light Source	Unit of Measurement	Adjustment Method	Part No.	List Price (1-pc.)
-	0.032 m	Complementary LO / DO, PNP	< 5 mm	< 75 mA	11 Hz	Class 2 laser Red light 650 nm	cm and inch	Setting ring	OID200 🍣	\$146.00
	0.032 m	Complementary LO / DO, NPN	< 5 mm	< 75 mA	11 Hz	Class 2 laser Red light 650 nm	cm and inch	Setting ring	OID202 🍣	\$146.00
	0.032 m	Complementary LO / DO, PNP	< 5 mm	< 75 mA	11 Hz	Class 1 laser Red light 650 nm	cm and inch	Setting ring	OID250 🏖	\$146.00
	0.032 m	Complementary LO / DO, PNP	< 5 mm	< 75 mA	11 Hz	Class 2 laser Red light 650 nm	cm and inch	N/A	OID204 🏖	\$141.00
-	0.032 m	Complementary LO / DO, PNP	< 5 mm	< 75 mA	11 Hz	Class 1 laser Red light 650 nm	cm and inch	N/A	OID254 🍣	\$141.00

#### **Optional Accessories**

Туре	Description	Part No.	List Price (1-pc.)
<b>40</b>	Short swivel bracket, diecast zinc	E20873	\$13.00
å	Short swivel bracket, 316 SS	E20874	\$18.00
	LineRecorder Device, software for parameter setting (requires E30390 cable)	QA0011	\$110.00
0-10	USB IO-Link master cable for parameter setting	E30390	\$367.00
•	Memory plug to store sensor's parameters for easy upload without a computer	E30398	\$51.00

For more information on IO-Link, see pages 6 - 21.

#### **Cordsets**

Туре	Description	Part No.	List Price (1-pc.)					
For Part Nos. C	For Part Nos. OID200, OID202, OID250, OID201, OID251							
	M12 Micro DC (4-pin) 2 m, PUR	EVC001	\$11.00					
0	M12 Micro DC (4-pin) 5 m, PUR	EVC002	\$15.00					
4	M12 Micro DC (4-pin) 2 m, PUR	EVC004	\$11.00					
9	M12 Micro DC (4-pin) 5 m, PUR	EVC005	\$15.00					
For Part Nos. C	)ID204, OID254							
	M12 Micro (5-pin) 2 m, PUR cable	EVC073	\$16.00					
4	M12 Micro (5-pin) 5 m, PUR cable	EVC074	\$19.00					
	M12 Micro (5-pin) 5 m, PVC cable	EVT013	\$26.00					

#### **Technical Specs**

Dimensions: Operating voltage: Switching status indication: Operation: Switchpoint setting: Output function:

Current rating: Protection:

Operating temperature:

Housing material:

Front panel material:

M30 x 90 mm 10...30 VDC yellow LED green LED radial ring OUT1: LO OUT2: DO 2 x 100 mA IP65, IP67

Part Nos. OID204, OID254: IP69K -13...140 °F (-25...60 °C) stainless steel, PTB, PC, FPM

Part Nos. OID204, OID254: stainless steel

**PMMA** 

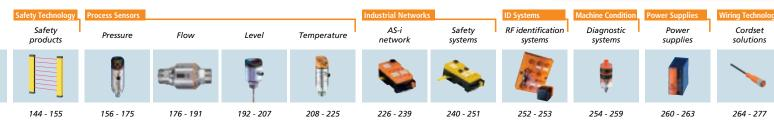


Class 1 Laser



Class 2 Laser

## Simple and comprehensive website Data sheets, application examples, software downloads, virtual product demos... just one click away. Place orders, tech support 800-441-8246 Visit our product catalog www.ifm.com/us **Shop for products online** Easy ordering via eShop





- Miniature photoelectric with sensing range that can be set to the nearest millimeter for precise detection of small components
- Additional features such as plug-and-play replacement, real-time recipe changes and diagnostic feedback
- Selectable light-on and dark-on mode
- Adjustable switch-on and switch-off delays
- Integrated metal frame with mounting thru-holes will not bend or break
- Compact design and 45° cable exit is ideal for applications with limited mounting space

## Miniature photoelectric reliably detects small objects

**NEW!** The O8 Series of photoelectric sensor, while small in size, contains a powerful LED light source that allows it to detect targets up to 80 mm away regardless of their color or surface finish. Whether flat, shiny, matte, dark or light, the O8 offers reliable optical performance independent of target color. Designed with extremely reliable background suppression, it can precisely detect very small targets.

#### Setup is easy.

The sensor features a visible red light spot that helps to align it. The sensing distance is set to the nearest millimeter using IO-Link. Two highly visible LEDs indicate switching status and power.


The compact design is well suited for mounting in tight areas. The sensor's integrated robust metal frame with thru-holes will not bend or break during installation.

The O8's price/performance value makes it ideal for assembly automation, packaging, and robotic applications – or wherever very small sensors are required.

# Miniature sensor mounts in tight areas



Whether flat, shiny, matte, dark or light, the O8 offers reliable optical performance independent of target color and is ideal for assembly automation and robotic applications.







DC	Type		Light Spot Diameter [mm]	Output	Prewired 2 m cable <b>Part No</b> .	3-pin PICO connector <b>Part No.</b>	4-pin PICO connector IO-Link Part No.	List price (USD)
		30	4	3-wire DC PNP Light-on	O8H206 <b>⊘</b>	O8H208 <b>♦</b>	O8H210 <b>❷</b>	\$87.00
	Diffuse	30	4	3-wire DC NPN Light-on	O8H207	O8H209	O8H211	\$87.00
<del></del>	background – suppression	80	4.5	3-wire DC PNP Light-on	O8H218 <b>⊘</b>	O8H220 <b>♦</b>	O8H222 <b>❸</b>	\$87.00
		80	4.5	3-wire DC NPN Light-on	O8H219	O8H221	O8H223	\$87.00
	1 Diffuse	180	18	3-wire DC PNP Light-on	O8T200 <b>⊘</b>	O8T202 <b>❸</b>	O8T204 <b>♦</b>	\$73.00
<del>(</del>	reflection	180	18	3-wire DC NPN Light-on	O8T201	O8T203	O8T205	\$73.00
<b>-</b>	D-+	1800	120	3-wire DC PNP Dark-on	O8P200 <b>⊘</b>	O8P202 <b>❸</b>	O8P204 <b>❸</b>	\$75.00
2	Retro-reflective —	1800	120	3-wire DC NPN Dark-on	O8P201	O8P203	O8P205	\$75.00
<b>→</b>	Through-beam transmitter	3000	200	2-wire DC	O85200	O8S201	O8S202	\$53.00
	Through-beam	3000	-	3-wire DC PNP Dark-on	O8E200 <b>ூ</b>	O8E202 <b>⊘</b>	O8E204 <b>❸</b>	\$61.00
<b>→</b>	receiver	3000	_	3-wire DC NPN Dark-on	O8E201	O8E203	O8E205	\$61.00

#### **Optional Accessories**

Туре	Description	Part No.	List Price (1-pc.)
	Mounting set for clamp mounting, stainless steel (requires mounting rod below)	E21237	\$21.00
2277	Mounting rod, 120 mm M8 thread, Ø 10mm, stainless steel	E21081	\$13.00
7	Mounting set for free-standing mounting, stainless steel	E21238	\$24.00
4	Mounting set for free-standing mounting with fine adjustment, stainless steel	E21239	\$29.00
80	Mounting set with ball joint, galvanized, stainless steel	E21240	\$12.00
400	25 mm reflector	E20953	\$8.00
	50 mm reflector	E20956	\$9.00

#### **Cordsets**

Туре	Description	Part No.	List Price (1-pc.)
	M8 Pico (3-pin) 2 m, PUR cable	EVC141	\$14.00
	M8 Pico (3-pin) 5 m, PUR cable	EVC142	\$17.00

#### **Technical Specs**

Operating voltage: 10...30 V DC No. of wires: 3-wire (O7S200: 2-wire) Maximum load current: 100 mA

Voltage drop: < 2.5 V Leakage current: negligible


Connector: 0.2 m pigtail with M8 connector

Housing materials: PA Lens material: PMMA

Operating temp: -13...140 °F (-25...60 °C)

Safety Technology	Process Sensors				Industrial Networks	5	ID Systems	<b>Machine Condition</b>	Power Supplies	Wiring Technology
Safety products	Pressure	Flow	Level	Temperature	AS-i network	Safety systems	RF identification systems	Diagnostic systems	Power supplies	Cordset solutions
			F			<b>&amp;</b>		•		
144 - 155	156 - 175	176 - 191	192 - 207	208 - 225	226 - 239	240 - 251	252 - 253	254 - 259	260 - 263	264 - 277





- Miniature housing provides reliable part detection in tight spaces
- Diffuse background suppression model's precise light spot accurately senses small targets and are interference immune
- Visible red light for easy alignment and setup
- Thru-beam, retro-reflective and diffuse background suppression sensors with fixed sensing ranges for quick setup
- Ideal for position detection in part feeding and material handling applications

## Powerful photoelectric in a miniature housing

The O7 Series of photoelectric sensors are specifically designed for small part detection or when there is minimal mounting space for sensors. The sensor's well-defined light spot enables the precise detection of small objects over long distances. Typical applications are part feeding and material handling technologies.


#### Fixed sensing ranges enable quick setup

Fixed sensing ranges make the sensors plug-and-play and ready for operation immediately after installation. Visible red light allows fast and simple alignment.


Diffuse sensors with background suppression are available with 30, 50 or 100 mm ranges. Other models include polarized retro-reflective with 1 meter ranges and thru-beam pairs with 1.5 meter ranges.

22 - 55

The miniature O7 photoelectric sensor is ideal for position detection in part feeding and material handling applications.



#### Miniature sensor mounts in tight areas





56 - 61

62 - 71

72 - 111

112 - 117

118 - 119





2D/3D

inspection





Function	1	Range	Output	Spot Ø at max range	Supply Current	Switching Frequency	Light Source	Part No.	List Price (1-pc.)
Diffuse background		130 mm	LO PNP	2.5 mm	20 mA	750 Hz	red light 633 nm	O7H200	\$111.00
suppression		130 mm	DO PNP	2.5 mm	20 mA	750 Hz	red light 633 nm	O7H201	\$11100
Diffuse background		130 mm	LO NPN	2.5 mm	20 mA	750 Hz	red light 633 nm	O7H206	\$11100
suppression	<b>#</b>	130 mm	DO NPN	2.5 mm	20 mA	750 Hz	red light 633 nm	O7H207	\$11100
Diffuse background		050 mm	LO PNP	2.5 mm	20 mA	750 Hz	red light 633 nm	O7H202	\$11100
suppression	<b>#</b>	050 mm	DO PNP	2.5 mm	20 mA	750 Hz	red light 633 nm	O7H203	\$11100
Diffuse background		050 mm	LO NPN	2.5 mm	20 mA	750 Hz	red light 633 nm	O7H208	\$11100
suppression	<b>2</b>	050 mm	DO NPN	2.5 mm	20 mA	750 Hz	red light 633 nm	O7H209	\$11100
Diffuse background	<b>2</b>	0100 mm	LO PNP	7 mm	20 mA	750 Hz	red light 633 nm	O7H204	\$11100
suppression		0100 mm	DO PNP	7 mm	20 mA	750 Hz	red light 633 nm	O7H205	\$11100
Diffuse background		0100 mm	LO NPN	7 mm	20 mA	750 Hz	red light 633 nm	O7H210	\$11100
suppression		0100 mm	DO NPN	7 mm	20 mA	750 Hz	red light 633 nm	O7H211	\$11100
Polarized	<b>—</b> 1	0.031 m	DO PNP	55 mm	20 mA	1000 Hz	red light 633 nm	O7P200	\$105.00
retro-reflective	7	0.031 m	LO PNP	55 mm	20 mA	1000 Hz	red light 633 nm	O7P201	\$105.00
Polarized	<b>—</b> 1	0.031 m	DO NPN	55 mm	20 mA	1000 Hz	red light 633 nm	O7P202	\$105.00
retro-reflective	7	0.031 m	LO NPN	55 mm	20 mA	1000 Hz	red light 633 nm	O7P203	\$105.00
Thru-beam		01.5 m	DO PNP	_	10 mA	1000 Hz	red light 633 nm	O7E200	\$90.00
receiver	<b>→</b>	01.5 m	LO PNP	_	10 mA	1000 Hz	red light 633 nm	O7E201	\$90.00
Thru-beam		01.5 m	DO NPN	_	10 mA	1000 Hz	red light 633 nm	O7E202	\$90.00
receiver	<b>→</b>	01.5 m	LO NPN	_	10 mA	1000 Hz	red light 633 nm	O7E203	\$90.00
Thru-beam transmitter	<b>→</b>	01.5 m	_	90 mm	20 mm	-	red light 633 nm	O7S200	\$73.00

#### **Optional Accessories**

Туре	Description	Part No.	List Price (1-pc.)
	Mounting set for clamp mounting, stainless steel (requires mounting rod below)	E21237	\$21.00
	Mounting rod, 120 mm M8 thread, Ø 10mm, stainless steel	E21081	\$13.00
٦	Mounting set for free-standing mounting, stainless steel	E21238	\$24.00
l.	Mounting set for free-standing mounting with fine adjustment, stainless steel	E21239	\$29.00
80	Mounting set with ball joint, galvanized, stainless steel	E21240	\$12.00
4000	25 mm reflector	E20953	\$8.00
	50 mm reflector	E20956	\$9.00

#### Cordsets

Туре	Description	Part No.	List Price (1-pc.)
W.	M8 Pico (3-pin) 2 m, PUR cable	EVC141	\$14.00
	M8 Pico (3-pin) 5 m, PUR cable	EVC142	\$17.00

#### **Technical Specs**

Operating voltage: 10...30 V DC

No. of wires: 3-wire (O7S200: 2-wire)

Maximum load current: 100 mA Voltage drop: < 2.5 V

Leakage current: negligible
Connector: negligible 0.2 m pigtail with M8 connector

Housing materials: PA Lens material: PMMA

Operating temp: -13...140 °F (-25...60 °C)

Safety Technology	Process Sensors				Industrial Networks	5	ID Systems	Machine Condition	Power Supplies	Wiring Technology
Safety products	Pressure	Flow	Level	Temperature	AS-i network	Safety systems	RF identification systems	Diagnostic systems	Power supplies	Cordset solutions
			<b>F</b>			<b>&amp;</b>		•		
144 - 155	156 - 175	176 - 191	192 - 207	208 - 225	226 - 239	240 - 251	252 - 253	254 - 259	260 - 263	264 - 277



- Suitable for use in factory automation applications
- Best-in-class optical features
- Precise background suppression sensing independent of target color
- Rectangular plastic housing is industry standard size
- Dual potentiometer design for adjustment and light-on/ dark-on selection

## Miniature photoelectrics for industrial automation

ifm introduces a new line of miniature photoelectrics that are designed for a variety of applications in industrial automation.

The O6 Series Photoelectric Sensors feature a simple adjustment potentiometer and a visible red light source that allows the sensor to be set up in the application quickly and easily. The potentiometers are double-sealed and, like the lens, are embedded flush to allow for residue-free cleaning. The transparent black cover ensures that the sensor's

two LEDs are highly visible even in bright lighting conditions. The coated lens is made of resistant, shatterproof PMMA plastic.

The O6 sensor line is available in diffuse, diffuse with background suppression, polarized retro-reflective and throughbeam pairs.



Easy alignment – Powerful visible red light source with precise spot enables easy alignment and quick setup.





The "high performance" O6 Series photoelectric is designed and tested to withstand tough industrial automation applications.







DC	Туре	Range [mm]	Light Spot Diameter [mm]		Prewired 2 m cable Red Light Part No.	0.3 m PVC cable M12 connector Red Light Part No.	3-pin M8 connector Red Light Part No.	4-pin M8 connector Red Light Part No.	4-pin M8 connector Infrared Part No.	List Price (1-pc.)
	Diffuse	2200	8	3-wire DC PNP	O6H200	O6H201	O6H202	O6H203	-	\$84.00
<b>—</b>	background suppression	2200	8	3-wire DC NPN	O6H204	O6H205	O6H206	O6H207	-	\$84.00
	☐ Diffuse	5500	15	3-wire DC PNP	O6T200	O6T201	O6T202	O6T203	O6T215	\$77.00
	☐ reflection	5500	15	3-wire DC NPN	O6T204	O6T205	O6T206	O6T207	O6T216	\$77.00
<b></b>	Polarized	505000	* 150	3-wire DC PNP	O6P200	O6P201	O6P202	O6P203	-	\$77.00
<b>—</b>	retro-reflective	505000	* 150	3-wire DC NPN	O6P204	O6P205	O6P206	O6P207	-	\$77.00
<b>→</b>	Through-beam transmitter	010000	300	2-wire DC	O6S200	O6S201	O6S202	O6S203	O6S215	\$41.00
	☐ Through-beam	010000	) –	3-wire DC PNP	O6E200	O6E201	O6E202	O6E203	O6E215	\$49.00
<b> </b>	receiver	010000	) –	3-wire DC NPN	O6E204	O6E205	O6E206	O6E207	O6E216	\$49.00

<sup>\*</sup> referred to reflector Ø 80 mm

#### **Optional Accessories**

Туре	Description	Part No.	List Price (1-pc.)
	Mounting set for clamp mounting, stainless steel (requires mounting rod)	E21272	\$20.00
	Swivel bracket mounting rod, stainless steel	E21081	\$13.00
	Bracket for free-standing mounting, stainless steel	E21271	\$8.00
	50 mm reflector	E20956	\$9.00
0	80 mm reflector	E20005	\$8.00
900	Swivel bracket with 50 mm reflector	E20997	\$16.00
	Swivel bracket with 80 mm reflector	E20995	\$24.00

#### **Technical Specs**

Type of light: Red light 633 nm

Infrared light 850 nm Operating voltage: 10...30 VDC


Current consumption: 20 mA
Switching frequency: 1000 Hz
Switching status indication: Yellow LED
Operation: Green LED
Current rating: 100 mA
Voltage drop: < 2.5 V

Protection rating: IP65, IP67 Ambient temperature: 14...140 °F (-25...60 °C)

Housing material: ABS Lens material: PMMA



For M8 and M12 Micro DC connectors, see pages 265, 271.





- Suitable for use in both factory automation and harsh applications
- Additional features such as plug-and-play replacement, real-time recipe changes and diagnostic feedback
- Precise background suppression sensing independent of target color
- Robust 316 stainless steel rectangular housing is industry standard size
- Dual potentiometer design for adjustment and light-on / dark-on selection

## **Robust photoelectrics for harsh environments**

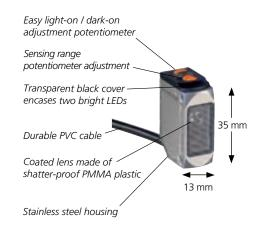
ifm introduces a new line of robust photoelectrics with stainless steel housings that are designed for a variety of industrial automation applications as well as sanitary environments. The O6 Series Photoelectric Sensors provide reliable position sensing in harsh environments.

The sensors feature a simple adjustment potentiometer and a visible red light source that sets up the sensor in an application quickly and easily. The potentiometers are double-sealed and, like the lens, are embedded flush to allow for residue-free cleaning. The transparent black cover ensures that the sensor's two LEDs are highly visible even in bright lighting conditions. The coated lens is made of resistant, shatterproof PMMA plastic.

The O6 sensor line is available in diffuse, diffuse with background suppression, polarized retro-reflective and through-beam pairs.



The sensor can automatically adapt to the changing environmental conditions in a plant such as water and steam.



Small but mighty – The robust O6 photoelectric sensors are designed to perform in the harshest environments.

2D/3D Cvlinder / valve Photoelectrics/ Distance / Encoders / Company 🔕 IO-l ink Inductive Capacitive Ultrasonic lasers/fiber optics Application specific Speed monitors inspection 22 - 55 56 - 61 62 - 71 72 - 111 112 - 117 118 - 119 120 - 127





DC	Туре	Range [mm]	Light Spot Diameter [mm]	Output	Prewired 2 m cable <b>Part No</b> .	0.3 m PVC cable M12 connector Part No.	3-pin M8 connector <b>Part No.</b>	4-pin M8 connector <b>Part No.</b>	4-pin M8 connector IO-Link Part No.	List price (USD)
	Diffuse	2200	8	3-wire DC PNP	O6H300	O6H301	O6H302	O6H303	О6Н309 �	\$115.00
	background suppression	2200	8	3-wire DC NPN	O6H304	O6H305	О6Н306	O6H307	-	\$115.00
2	☐ Diffuse	5500	15	3-wire DC PNP	O6T300	O6T301	O6T302	O6T303	О6Т309 🍣	\$98.00
	reflection	5500	15	3-wire DC NPN	O6T304	O6T305	O6T306	O6T307	-	\$98.00
<b>-</b>	Polarized	505000*	150	3-wire DC PNP	O6P300	O6P301	O6P302	O6P303	O6P309 🍣	\$103.00
<del>(</del>	retro-reflective	505000*	150	3-wire DC NPN	O6P304	O6P305	O6P306	O6P307	-	\$103.00
<b>→</b>	Through-beam transmitter	010000	300	2-wire DC	O6S300	O6S301	O6S302	O6S303	O6S305 🏵	\$78.00
	Through-beam	010000	-	3-wire DC PNP	O6E300	O6E301	O6E302	O6E303	O6E309 🏵	\$83.00
	receiver	010000	_	3-wire DC NPN	O6E304	O6E305	O6E306	O6E307	-	\$83.00

<sup>\*</sup> referred to reflector Ø 80 mm

#### **Accessories**

Туре	Description	Part No.	List Price (1-pc.)
" C	Mounting set for clamp mounting, stainless steel (requires mounting rod)	E21272	\$20.00
	Swivel bracket mounting rod, stainless steel	E21081	\$13.00
	Bracket for free-standing mounting, stainless steel	E21271	\$8.00
	50 mm reflector	E20956	\$9.00
0	80 mm reflector	E20005	\$8.00
900	Swivel bracket with 50 mm reflector	E20997	\$16.00
	Swivel bracket with 80 mm reflector	E20995	\$24.00
	LineRecorder Device, software for parameter setting (requires E30390 cable)	QA0011	\$110.00
0=10	USB IO-Link master cable for parameter setting	E30390	\$367.00
-	Memory plug to store sensor's parameters for easy upload without a computer	E30398	\$51.00

#### **Technical Specs**

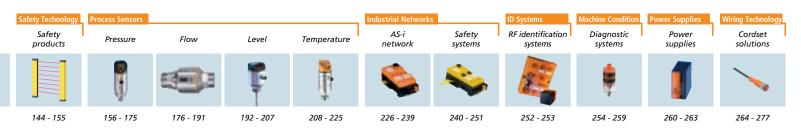
Type of light: Red light 633 nm
Operating voltage: 10...30 VDC
Current consumption: 20 mA
Switching frequency: 1000 Hz
Switching status indication: Yellow LED
Operation: Green LED
Current rating: 100 mA
Voltage drop: < 2.5 V

Protection rating: IP65, IP67, IP68, IP69K Ambient temperature: -13...176 °F (-25...80 °C)

Housing material: High-grade stainless steel (1.4404 / 316L)

Lens material: PMMA

For more information on IO-Link, see pages 6 - 21.





- Suitable for use in coolant applications
- Precise background suppression sensing independent of target color
- Robust 316 stainless steel rectangular housing is industry standard size
- Dual potentiometer design for adjustment and light-on / dark-on selection

## Robust photoelectrics for coolant applications

ifm introduces a coolant line of robust photoelectrics with stainless steel housings. The O6 Series Photoelectric Sensors provide reliable position sensing in harsh environments. Thanks to a specific material used in the construction of the sensors, they are extremely durable in applications where coolants are used.

The sensors feature a simple adjustment potentiometer and a visible red light source that sets up the sensor in an application quickly and easily. The potentiometers are double-sealed and, like the lens, are embedded flush to allow for residue-free cleaning. The transparent black cover ensures that the sensor's two LEDs are highly visible even in bright lighting conditions. The coated lens is made of resistant, shatterproof PMMA plastic.

The O6 sensor line is available in diffuse, diffuse with background suppression, polarized retro-reflective and throughbeam pairs.



Small but mighty – The robust O6 photoelectric sensors are designed to perform in coolant applications.

#### **Application solutions**



These products offer an ideal combination of features, performance and value for all industrial automation and metalworking applications!

2D/3D Cvlinder / valve Photoelectrics/ Distance / Encoders / Company 🔕 IO-l ink Inductive Capacitive Ultrasonic lasers/fiber optics Application specific Speed monitors inspection 22 - 55 56 - 61 62 - 71 72 - 111 112 - 117 118 - 119 120 - 127





рс Туре		Range [mm]	Light Spot Diameter [mm]	Output	Prewired 5 m cable <b>Part No.</b>	0.3 m PUR cable M12 connector <b>Part No.</b>	4-pin M8 connector <b>Part No</b> .	List price (USD)
	Diffuse	2200	8	3-wire DC PNP	O6H402	O6H404	O6H400	\$122.00
	background suppression	2200	8	3-wire DC NPN	O6H403	O6H405	O6H401	\$122.00
	Diffuse	5500	15	3-wire DC PNP	O6T402	O6T404	O6T400	\$111.00
<b>—</b>	reflection	5500	15	3-wire DC NPN	O6T403	O6T405	O6T401	\$111.00
<b>-</b>	Polarized	505000*	150	3-wire DC PNP	O6P402	O6P404	O6P400	\$111.00
<b>—</b>	retro-reflective	505000*	150	3-wire DC NPN	O6P403	O6P405	O6P401	\$111.00
<b>→</b>	Through-beam transmitter	010000	300	2-wire DC	O6S401	O6S402	O6S400	\$80.00
7	Through-beam	010000	-	3-wire DC PNP	O6E402	O6E404	O6E400	\$90.00
	receiver	010000	_	3-wire DC NPN	O6E403	O6E405	O6E401	\$90.00

#### Accessories

Туре	Description	Part No.	List Price (1-pc.)
	Mounting set for clamp mounting, stainless steel (requires mounting rod)	E21272	\$20.00
******	Swivel bracket mounting rod, stainless steel	E21081	\$13.00
200000	Protective bracket	E20938	\$11.00
0	80 mm reflector	E20005	\$8.00
1400	Protective bracket	E21273	\$11.00
	48 x 48 mm reflector	E20744	\$16.00
	95 x 95 reflector	E20454	\$24.00

#### **Technical Specs**

Type of light: Red light 633 nm Operating voltage: 10...30 VDC Current consumption: 20 mA 1000 Hz Switching frequency: Switching status indication: Yellow LED Operation: Green LED Current rating: 100 mA < 2.5 V Voltage drop: Protection rating: IP65, IP67, IP68

Ambient temperature: -13...140 °F (-25...60 °C)
Housing material: High-grade stainless steel (1.4404 / 316L)

Lens material: PMM.

Safety Technology	Process Sensors				Industrial Networks	S	ID Systems	Machine Condition	Power Supplies	Wiring Technology
Safety products	Pressure	Flow	Level	Temperature	AS-i network	Safety systems	RF identification systems	Diagnostic systems	Power supplies	Cordset solutions
			F			<b>&amp;</b>		•		
144 - 155	156 - 175	176 - 191	192 - 207	208 - 225	226 - 239	240 - 251	252 - 253	254 - 259	260 - 263	264 - 277



- Small package, long range! Compact design is ideal for applications with limited mounting space
- Advanced microprocessor provides powerful signal processing and enables automatic adjustments to maximize safety margin
- Ideal for sensing small components and features 500 µs response time for high-speed applications
- Sensor continuously monitors the strength of received signals and provides a visual LED alert under marginal operating conditions
- Programmable light-on / dark-on for application flexibility

## Compact size and automatic setup

OJ photoelectric sensors use visible LEDs as the light source and measure only  $24 \times 45 \times 11$  mm. With switching speeds up to 2000 Hz, the sensors are fast enough to be used in most high-speed applications. A wide variety of mounting brackets allow the OJ to be adapted to most mounting configurations.


An advanced microprocessor provides powerful signal processing and analysis capabilities. This enables the OJ to learn the characteristics of both the target and the background in a specific application.

During initial installation, the automatic calibration will determine the light conditions of both the target-present and target-not-present conditions. The sensitivity of the OJ will then be automatically adjusted so there is a maximum safety margin under each condition.



#### Diode array sensing technology

The OJ incorporates diode array technology that enables the sensor to differentiate between the target and the background.



The sensing element contains 63 diode receivers that are placed on an integrated circuit. The array is extremely small allowing it to fit inside the OJ's miniature housing.

2D/3D Cvlinder / valve Photoelectrics/ Distance / Encoders / Company 🔕 IO-l ink Inductive Capacitive Ultrasonic lasers/fiber optics Application specific Speed monitors inspection 22 - 55 56 - 61 62 - 71 72 - 111 112 - 117 118 - 119 120 - 127 128 - 143





Function		Range	Output	Spot Ø at max range	SupplyCurrent	Switching Frequency	Light Source	Part No.	List Price (1-pc.)
Diffuse background		15400 mm	LO/DO PNP	48 mm	25 mA	1000 Hz	Red light 660 nm	OJ5048	\$97.00
suppression		15400 mm	LO/DO NPN	48 mm	25 mA	1000 Hz	Red light 660 nm	OJ5049	\$97.00
		1600 mm	LO/DO PNP	60 mm	22 mA	2000 Hz	Red light 660 nm	OJ5022	\$97.00
Diffuse	<b>2</b>	1600 mm	LO/DO NPN	60 mm	22 mA	2000 Hz	Red light 660 nm	OJ5023	\$97.00
		11000 mm	LO/DO PNP	150 mm	32 mA	2000 Hz	Infrared 880 nm	OJ5071	\$97.00
Polarized		02 m	LO/DO PNP	64 mm	22 mA	2000 Hz	Red light 660 nm	OJ5026	\$97.00
retro-reflective	<b>—</b>	02 m	LO/DO NPN	64 mm	22 mA	2000 Hz	Red light 660 nm	OJ5027	\$97.00
Thru-beam	<b>→</b>	010 m	LO/DO PNP	-	12 mA	1200 Hz	_	OJ5031	\$76.00
receiver		010 m	LO/DO NPN	_	12 mA	1200 Hz	-	OJ5032	\$76.00
Thru-beam transmitter	<b>→</b>	010 m	-	1000 mm	19 mA	-	Red light 660 nm	OJ5030	\$57.00

#### **Optional Accessories**

Туре	Description	Part No.	List Price (1-pc.)
1	Ball and socket bracket	E20974	\$13.00
G.	Swivel bracket for side sensing OJ	E20968	\$16.00
1	50 mm reflector	E20956	\$9.00
9	80 mm reflector	E20005	\$8.00
	Swivel bracket with 50 mm reflector	E20997	\$16.00
	Swivel bracket with 80 mm reflector	E20995	\$24.00

#### Cordsets

Туре	Description	Part No.	List Price (1-pc.)
	M8 Pico DC (4-pin) 2 m, PUR	EVC150	\$15.00
	M8 Pico DC (4-pin) 5 m, PUR	EVC151	\$18.00
	M8 Pico DC (4-pin) 2 m, PUR	EVC153	\$15.00
	M8 Pico DC (4-pin) 5 m, PUR	EVC154	\$18.00



OJ sensors are available in two lens configurations, side sensing and front sensing. Visit www.ifm.com/us

#### **Technical Specs**

Supply voltage: 10...30 VDC

No. of wires: 3-wire; Part No. OJ5030: 2-wire

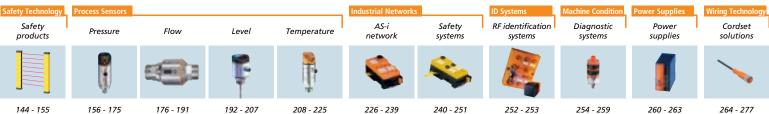
Maximum load current: 200 mA Voltage drop: <2.5 V Leakage current: Negligible Connector: M8

Housing material: ABS, die-cast zinc, SEPS


Lens material: Glass; Part Nos. OJ5048 and OJ5049: PMMA

Operating temperature: -13...140 °F (-25...60 °C)









- Bright red Class 1 laser light source provides visual indication of beam alignment
- Small package, long range! Compact design is ideal for applications with limited mounting space
- Advanced microprocessor provides powerful signal processing and enables automatic adjustments to maximize safety margin in an application
- Sensor continuously monitors the strength of the received signal and provides a visual LED alert under marginal operating conditions
- Programmable light-on / dark-on for application flexibility

# Differentiates target from background at less than 0.5 mm

High resolution background suppression laser sensors are ideal for precise sensing applications. The sensor can differentiate between the target and the background at less than 0.5 mm. This type of accuracy is critical for assembly automation applications such as part present and inspection. The OJ's collimated laser beam provides the same beam width up to a distance of 200 mm.


An advanced microprocessor provides powerful signal processing and analysis capabilities. This enables the OJ to learn the characteristics of both the target and the background in a specific application.

During initial installation, the automatic calibration will determine the light conditions of both the target-present and target-not-present conditions. The sensitivity of the OJ will then be automatically adjusted so there is a maximum safety margin under each condition.

For application versatility, OJ sensors are available in two lens configurations, side sensing and front sensing.




#### Diode array sensing technology



The OJ incorporates diode array technology that enables the sensor to differentiate between the target and the background.

The sensing element contains 63 diode receivers that are placed on an integrated circuit. The array

is extremely small allowing it to fit inside the OJ's miniature housing.







Function	1	Range	Output	Switching Frequency	Spot Ø at Max. Range	Supply Current	Light Source	Part No.	List Price (1-pc.)
Diffuse background suppression	<b>2</b>	7150 mm	LO/DO, PNP	1000 Hz	0.8 mm	13 mA	Class 1 Laser	OJ5058	\$248.00
Diffuse background	7	15200 mm	LO/DO, PNP	1000 Hz	1 x 2 mm	13 mA	Class 1 Laser	OJ5054	\$24800
suppression		15200 mm	LO/DO, NPN	1000 Hz	1 x 2 mm	13 mA	Class 1 Laser	OJ5055	\$24800
Polarized retro-reflective		08 m	LO/DO, PNP	2000 Hz	12 mm	15 mA	Class 1 Laser	OJ5036	\$221.00
Thru-beam receiver	<b>→→</b>	01 m	LO/DO, PNP	1200 Hz	_	12 mA	Class 1 Laser	OJ5042	\$102.00
Thru-beam transmitter	<b>→</b>	01 m	-	_	4 mm	12 mA	Class 1 Laser	OJ5041	\$166.00
Thru-beam receiver	<b>→</b>	015 m	LO/DO, PNP	1200 Hz	-	12 mA	Class 1 Laser	OJ5039	\$102.00
Thru-beam transmitter	<b>→</b>	015 m	_	_	24 mm	12 mA	Class 1 Laser	OJ5038	\$166.00

#### **Optional Accessories**

Туре	Description	Part No.	List Price (1-pc.)
	Fine adjust bracket for OJ sensor	E20976	\$27.00
	Ball and socket bracket for OJ	E20974	\$13.00
1	10 x 50 mm reflector	E20988	\$16.00
	50 x 50 mm reflector	E20722	\$15.00
4	10 mm reflector	E20990	\$12.00
-	19 mm reflector	E20993	\$12.00

#### **Cordsets**

Туре	Description	Part No.	List Price (1-pc.)
	M8 Pico DC (4-pin) 2 m, PUR	EVC150	\$15.00
<b>6</b>	M8 Pico DC (4-pin) 5 m, PUR	EVC151	\$18.00
	M8 Pico DC (4-pin) 2 m, PUR	EVC153	\$15.00
9	M8 Pico DC (4-pin) 5 m, PUR	EVC154	\$18.00



OJ sensors are available in two lens configurations, side sensing and front sensing. Visit www.ifm.com/us

#### **Technical Specs**

Lens material: Glass; except Part Nos. OJ5054, OJ5055, OJ5058: PMMA

Light source: Red light, 650 nm Housing material: ABS, Fixture: die cast zinc

LED window: SEPS Push button: SEPS 10...30 VDC

Supply voltage: 10...30 VDC Max Load current: 200 mA Voltage drop: <2.5 V Leakage current: negligible

Operating temperature: 14...140 °F (-10...60 °C)

Protection: IP67

CLASS 1 LASER PRODUCT IEC60825-1:2007 IEC60825-1:2014 21CFR PART1040

Class 1 Laser

# Simple and comprehensive website Data sheets, application examples, software downloads, virtual product demos... just one click away. Place orders, tech support 800-441-8246 Visit our product catalog www.ifm.com/us Shop for products online Easy ordering via eShop

#### Safety RF identification Safety AS-i Diagnostic Power Cordset Pressure Flow Level Temperature products network systems supplies solutions systems systems 144 - 155 156 - 175 208 - 225 240 - 251 264 - 277





- Visible red light technology provides precise alignment and simplifies adjustment
- Extremely long sensing ranges up to 1.8 meters for background suppression models; 10 meters for polarized models
- Innovative two-pushbutton 'Teach mode' simplifies setup
- Protective metal frame withstands mechanical damage in industrial automation applications
- Durable rotating connector rotates 270° and easy-to-use bracket system reduces inventory for cordsets

## Rugged design and versatile mounting

ifm's O5 photoelectric sensors offer extremely long sensing ranges in a small housing. The sensors offer a simple two pushbutton 'Teach Mode' that provides high accuracy and extreme resolution for precise applications.



Protective metal frame

22 - 55

Installation is easy. The sensor's connector rotates 270° for alignment in multiple directions. A variety of brackets are available for versatile mounting.

The O5 sensor can be mounted above its target – up to 1.8 meters for background suppression models.

With its combination of sensing range, compact housing and simple setup, the O5 sensor family is a price / performance benchmark.

Actual size

56 - 61

#### Innovative 'Teach Mode' operation



Step 1: OUT-off
Mount and align the
sensor in the application.
The sensor's visible red

sensor in the application.
The sensor's visible red
light simplifies adjustment.
Press the OUT-off
(output off) button for
two seconds.



118 - 119

Step 2: OUT-on

Position the object to be detected. Press the OUT-on (output on) button. The sensor is now ready for operation.



62 - 71

72 - 111

112 - 117

120 - 127





Function	n	Range	Output	Spot Ø at max range	Supply Current	Switching Frequency	Light Source	Part No.	List Price (1-pc.)
Diffuse background	round	501800 mm	LO/DO PNP	90 mm	25 mA	1000 Hz	Red light 624 nm	O5H500	\$119.00
suppression		501800 mm	LO/DO NPN	90 mm	25 mA	1000 Hz	Red light 624 nm	O5H504	\$119.00
Polarized	<b>→</b> 1	0.07510 m	LO/DO PNP	250 mm	20 mA	2000 Hz	Red light 624 nm	O5P500	\$108.00
retro-reflective	7	0.07510 m	LO/DO NPN	250 mm	20 mA	2000 Hz	Red light 624 nm	O5P502	\$108.00
Thru-beam	<b>→</b>	025 m	LO/DO PNP	-	11 mA	1000 Hz	_	O5E500	\$99.00
receiver		025 m	LO/DO NPN	_	11 mA	1000 Hz	-	O5E502	\$99.00
Thru-beam transmitter	<b>→</b>	025 m	-	625 mm	20 mA		Red light 624 nm	O5S500	\$92.00

#### **Optional Accessories**

Туре	Description	Part No.	List Price (1-pc.)
	Short swivel bracket for rod with clamp	E21083	\$11.00
4	Freestanding mounting bracket	E21087	\$14.00
1	50 mm reflector	E20956	\$9.00
9	80 mm reflector	E20005	\$8.00
9	Swivel bracket with 50 mm reflector	E20997	\$16.00
	Swivel bracket with 80 mm reflector	E20995	\$24.00

#### **Cordsets**

Туре	Description	Part No.	List Price (1-pc.)
0	M12 Micro DC (4-pin) 2 m, PUR	EVC001	\$11.00
	M12 Micro DC (4-pin) 5 m, PUR	EVC002	\$15.00
-	M12 Micro DC (4-pin) 2 m, PUR	EVC004	\$11.00
0	M12 Micro DC (4-pin) 5 m, PUR	EVC005	\$15.00
•	M12 Micro DC (4-pin) 2 m, PUR, LED	EVC007	\$13.00
	M12 Micro DC (4-pin) 5 m, PUR, LED	EVC008	\$16.00



Can't find the right sensor for your application, call 800-441-8246 or visit www.ifm.com/us

#### **Technical Specs**

Supply voltage: 10...36 VDC

No. of wires: 3-wire; Part No. O5S500: 2-wire


Maximum load current: 200 mA Voltage drop: <2.5 V Leakage current: Negligible Connector: M12

Housing material: PA, stainless steel, TPU

Lens material: PMMA

Operating temperature: -13...140 °F (-25...60 °C)








- PMD "time-of-flight" technology enables long sensing ranges up to 2 meters (6.5 ft) and eliminates need for sensors with reflectors
- Superior optical performance independent of target color
- Additional features such as plug-and-play replacement, real-time recipe changes and diagnostic feedback
- Digital transmission of target distance
- Reliable background suppression with no false triggers from highly reflective objects such as stainless steel
- Class 1 and Class 2 laser can be mounted to any surface and rotated in any position for application versatility

## O5D with simple setup applies "Time-of-Flight" measurement via PMD Technology



**NEW!** The O5D Series photoelectric sensors integrate "Time of Flight" sensing principle with PMD technology to provide reliable sensing in industrial automation applications. The advantages of PMD technology include extremely long sensing ranges, reliable background suppression, visible red light spot for setup and high excess gain. The O5D's sensing range can reach up to 2 meters.

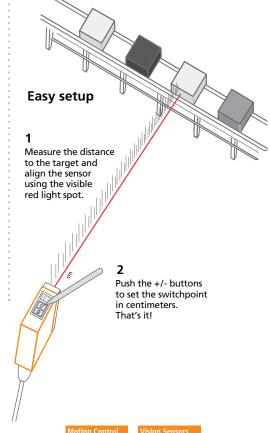
The switchpoint can be set easily by using the sensor's display with plus / minus (+/-) buttons that set the switchpoint. A visible red light spot helps to align the sensor and a numeric display shows the distance set. A model is available to display in inches. The switchpoint on the O5D may also be set via IO-Link.

The O5D Series sensors offer reliable optical performance independent of target color. Whether shiny, matte, dark or light objects, the O5D provides superior background suppression.

Time of flight principle This principle measures a distance based on the time it takes light to travel to an object and back to the



Typical photoelectric sensors have challenges with false reflections from shiny targets such as stretch wrap on a pallet. The PMD "time-of-flight" technology from ifm performs reliably in these applications.





receiver



🔕 IO-l ink







Cvlinder / valve



Photoelectrics/



Distance /



118 - 119

Ultrasonic



Encoders /

Speed monitors



2D/3D

22 - 55

56 - 61

62 - 71

72 - 111

112 - 117



120 - 127

100





Туре	Range	Output	Spot Ø at Max. Range	Supply Current	Switching Frequency	Light Source	Unit of Measurement	Part No.	List Price (1-pc.)
	.032 m	Complementary LO / DO, PNP	< 5 mm	< 75 mA	11 Hz	Class 2 laser Red light 650 nm	cm	O5D100 🏖	\$147.00
	.032 m	Complementary LO / DO, NPN	< 5 mm	< 75 mA	11 Hz	Class 2 laser Red light 650 nm	cm	O5D102 🗞	\$149.00
	.032 m	Complementary LO / DO, PNP	< 5 mm	< 75 mA	11 Hz	Class 1 laser Red light 650 nm	cm	O5D150 🍣	\$149.00
	.032 m	Complementary LO / DO, NPN	< 5 mm	< 75 mA	11 Hz	Class 1 laser Red light 650 nm	cm	O5D152 🗞	\$149.00
	.032 m	Complementary LO / DO, PNP	< 5 mm	< 75 mA	11 Hz	Class 2 laser Red light 650 nm	inch	O5D101 🏖	\$147.00
	.032 m	Complementary LO / DO, PNP	< 5 mm	< 75 mA	11 Hz	Class 1 laser Red light 650 nm	inch	O5D151 <b>⊗</b>	\$149.00

#### **Optional Accessories**

Туре	Description	Part No.	List Price (1-pc.)
	Short swivel bracket for rod with clamp	E21083	\$11.00
4	Freestanding mounting bracket	E21087	\$14.00
	LineRecorder Device, software for parameter setting (requires E30390 cable)	QA0011	\$110.00
0-10	USB IO-Link master cable for parameter setting	E30390	\$367.00
-	Memory plug to store sensor's parameters for easy upload without a computer	E30398	\$51.00

#### **Cordsets**

Туре	Description	Part No.	List Price (1-pc.)
	M12 Micro DC (4-pin) 2 m, PUR	EVC001	\$11.00
6	M12 Micro DC (4-pin) 5 m, PUR	EVC002	\$15.00
	M12 Micro DC (4-pin) 2 m, PUR	EVC004	\$11.00
3	M12 Micro DC (4-pin) 5 m, PUR	EVC005	\$15.00

For more information on IO-Link, see pages 6 - 21.

#### **Technical Specs**

Dimensions: Operating voltage: Switching status indication: Operation: Switchpoint setting: Output function: Current rating:

Protection: Operating temperature: Housing material: Font panel material:

47 x 56 x 18 mm 10...30 VDC yellow LED green LED pushbutton OUT1: LO OUT2: DO 2 x 100 mA IP65, IP67 -13...140 °F (-25...60 °C) stainless steel, PA, TPU

CLASS 1 LASER PRODUCT IEC60825-1:2007 IEC60825-1:2014 21CFR PART1040

Class 1 Laser



Class 2 Laser

#### Simple and comprehensive website Data sheets, application examples, software downloads, virtual product demos... just one click away. Place orders, tech support 800-441-8246 Visit our product catalog www.ifm.com/us **Shop for products online** Easy ordering via eShop

Safety products

Pressure





Flow

**PMMA** 



Level



Temperature



AS-i



Safety

systems



RF identification



Diagnostic

systems





144 - 155

156 - 175

208 - 225

226 - 239


240 - 251

Power

supplies

264 - 277





- Photoelectric with long sensing ranges that reach up to 80 meters
- Visible red light technology provides precise alignment and simplifies adjustment
- Innovative two-pushbutton 'teach mode' simplifies setup procedure
- Built-in stainless steel frame protects housing in harsh environments
- Durable rotating connector rotates 270° and easy-to-use bracket system reduces inventory for mounting accessories

## **O4 Photoelectrics with 80 meter sensing ranges**

Compact O4 Series photoelectric sensors offer extremely long sensing ranges that are ideal for applications including transporting, conveying, inspection and error-proofing. The sensor's extended sensing range enables the sensor to be placed farther away from an application reducing its chance of physical damage. A built-in, stainless steel frame provides additional protection for the sensor.



Flexible mounting with visible red light for alignment

- Visible red light technology simplifies set-up and provides quick mounting.
- The durable connector rotates 270° for alignment in multiple directions. A variety of easy-to-use brackets are available for versatile mounting options.

#### Innovative 'Teach Mode' operation



Step 1: OUT-off

Mount and align the sensor in the application. The sensor's visible red light simplifies adjustment. Press the OUT-off (output off) button for two seconds.



Step 2: OUT-on


Position the object to be detected. Press the OUT-on (output on) button. The sensor is now ready for operation.



PNP to NPN converter cordset

This cordset converts PNP outputs to NPN outputs.

Part no.: EVC01E (5 meters) List price (1-pc): \$19.00







Function		Range	Output	Spot Ø at max. range	Supply Current	Switching Frequency	Light Source	Part No.	List Price (1-pc.)
Diffuse background suppression		1002600 mm	LO/DO PNP	135 mm	25 mA	1000 Hz	Red light 624 nm	O4H500	\$124.00
Polarized retro-reflective	2	0.322 m	LO/DO PNP	660 mm	20 mA	2000 Hz	Red light 624 nm	O4P500	\$114.00
Thru-beam receiver	<b>→</b>	080 m	LO/DO PNP	_	12 mA	1000 Hz	-	O4E500	\$97.00
Thru-beam transmitter	<b>→</b>	080 m	-	2400 mm	20 mA	-	Red light 624 nm	O4S500	\$88.00

#### **Optional Accessories**

Туре	Description	Part No.	List Price (1-pc.)
4	Swivel bracket	E21118	\$22.00
P	Protective bracket	E21119	\$38.00
6	50 mm reflector	E20956	\$9.00
400	80 mm reflector	E20005	\$8.00
9	Swivel bracket with 50 mm reflector	E20997	\$16.00
	Swivel bracket with 80 mm reflector	E20995	\$24.00

#### **Cordsets**

Туре	Description	Part No.	List Price (1-pc.)
N See	M12 Micro DC (4-pin) 2 m, PUR	EVC001	\$11.00
	M12 Micro DC (4-pin) 5 m, PUR	EVC002	\$15.00
-	M12 Micro DC (4-pin) 2 m, PUR	EVC004	\$11.00
	M12 Micro DC (4-pin) 5 m, PUR	EVC005	\$15.00
	M12 Micro DC (4-pin) 2 m, PUR, LED	EVC007	\$13.00
	M12 Micro DC (4-pin) 5 m, PUR, LED	EVC008	\$16.00



Can't find the right sensor for your application, call 800-441-8246 or visit www.ifm.com/us

#### **Technical Specs**

Supply voltage 10...36 VDC

No. of wires 3-wire; Part No. O4S500: 2-wire

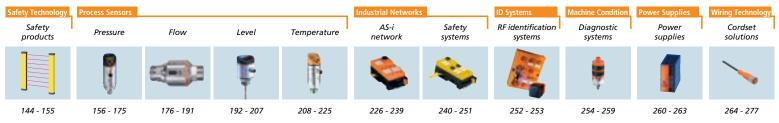
Maximum load current 200 mA Voltage drop <2.5 V Leakage current Negligible Connector M12

Housing material PA, stainless steel, TPE

Lens material PMMA

Operating temperature -13...140 °F (-25...60 °C)







- Fork and angle sensors with one-piece housing design saves set-up time
- Accurate alignment no need to align transmitter and receiver
- Robust, metal housing with thru-holes for easy mounting without brackets
- Laser sensors are ideal for detecting very small parts
- Light-on / dark-on mode selectable via rotary switch for application flexibility

## Optical fork and angle sensors offer easy setup and accurate alignment in robust metal housing

ifm's optical fork and angle sensors offer a flexible solution for a broad range of packaging and material handling applications. Unlike traditional thru-beam photoelectric sensor pairs, ifm's fork and angle sensors offer a one-piece, fixed-distance transmitter and receiver design. This design eliminates the time consuming alignment of a transmitter and a receiver.

The sensor's robust metal housing resists distortion that typically occurs with conventional plastic fork sensors. A visible red light beam across the whole width assists in setup. Easy adjustable sensitivity setting is established via a potentiometer. Integrated thru-holes provide simple mounting without brackets.

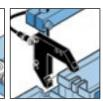
Fork housings are available with slot widths ranging from 10 mm up to 120 mm. Angle sensors are available in 60 mm and 100 mm widths.



#### **Application solutions**







Gear tooth detection

Part detection on tracks

Part detection on conveyors





integrated circuits

Detection of legs on Transparent film and Monitoring of web edge control

Company










Capacitive



Cvlinder / valve



Photoelectrics/



Distance /



Ultrasonic





22 - 55

56 - 61

62 - 71

72 - 111

112 - 117

118 - 119

120 - 127



ForkSensors	Fork Width (w)	Fork Depth (d)	Output	Smallest Detectable Object Ø	Light Source	Switching Frequency	Part No.	List Price (1-pc.)
Visible red a	nd infrared							
	10 mm	17 mm L	O / DO, PNP / NPN	0.3 mm	Infrared light 880 nm	10000 Hz	OPU200	\$153.00
	20 mm	25 mm	LO / DO, PNP	0.4 mm	Red light 660 nm	4000 Hz	OPU201	\$166.00
	30 mm	35 mm	LO / DO, PNP	0.5 mm	Red light 660 nm	4000 Hz	OPU202	\$189.00
	50 mm	55 mm	LO / DO, PNP	0.5 mm	Red light 660 nm	4000 Hz	OPU203	\$201.00
	80 mm	55 mm	LO / DO, PNP	0.5 mm	Red light 660 nm	4000 Hz	OPU204	\$222.00
	120 mm	60 mm	LO / DO, PNP	0.8 mm	Red light 660 nm	2000 Hz	OPU205	\$227.00
Class 1 Laser	r							
	30 mm	30 mm	LO / DO, PNP	0.05 mm	Class 1 laser, Red light 670 nm	3000 Hz	OPU700	\$294.00
	50 mm	50 mm	LO / DO, PNP	0.05 mm	Class 1 laser, Red light 670 nm	3000 Hz	OPU701	\$305.00
	80 mm	50 mm	LO / DO, PNP	0.05 mm	Class 1 laser, Red light 670 nm	3000 Hz	OPU702	\$331.00
Angle Sensors	Side Length (x, y)	Sensor Width (z)	Output	Smallest Detecta Object Ø		Switching Frequency	Part No.	List Price (1-pc.)
Visible red								
1	50 mm	60 mm	LO / DO, PNP	0.5 mm	Red light	4000 Hz	OPL200	\$215.00
	80 mm	100 mm	LO / DO, PNP	0.7 mm	Red light	4000 Hz	OPL201	\$228.00

#### **Cordsets**

Туре	Description	Part No.	List Price (1-pc.)
	M8 Pico (3-pin) 2 m, PUR cable	EVC141	\$14.00
Q1	M8 Pico (3-pin) 5 m, PUR cable	EVC142	\$17.00
	M8 Pico (3-pin) 2 m, PUR cable	EVC144	\$14.00
	M8 Pico (3-pin) 5 m, PUR cable	EVC145	\$17.00



NPN versions of fork and angle sensors available, call 800-441-8246 or visit www.ifm.com/us

#### **Technical Specs**

10...35 VDC Laser: 10...30 VDC Operating voltage:

Short-circuit protection, pulsed: Reverse polarity / overload protection: yes / yes

Operating temperature:

-13...140 °F (-25...60 °C) Laser: 41...113 °F (5...45 °C)

200 mA Current rating: Protection: IP67 Diecast zinc Housing material:

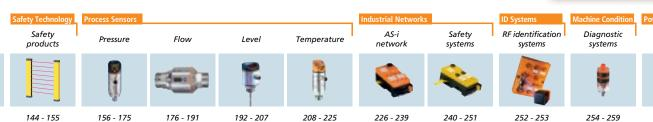
CLASS 1 LASER PRODUCT IEC60825-1:2007 IEC60825-1:2014 21CFR PART1040

Class 1 Laser

#### Simple and comprehensive website Data sheets, application examples, software downloads, virtual product demos... just one click away. Place orders, tech support 800-441-8246 Visit our product catalog www.ifm.com/us Shop for products online Easy ordering via eShop

Power

supplies



Cordset

solutions

264 - 277





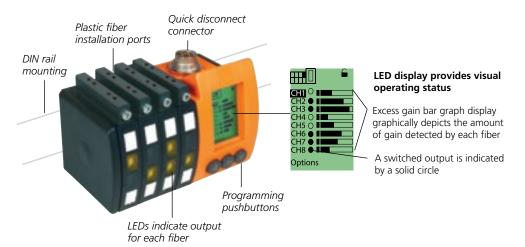
- Multi-channel fiber optic controller with central operating display is designed for applications with multiple sensing points
- Features LCD operator interface that can be used to program multiple fibers and perform AND / OR logic functions
- Available in 2-fiber, 4-fiber, 6-fiber and 8-fiber models
- Individual fibers can be programmed for up to two switchpoints each
- Controller eliminates excessive wiring by using a single cable that replaces individual wiring for each amplifier

## Fiber optic controllers and amplifiers

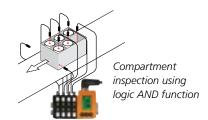
Fiber optics can be used in applications with limited mounting space or as an alternative to a standard photoelectric sensor. Because the electronics are contained in a separate housing that can be remotely located, only the miniature fiber must be mounted near the target.

#### Multi-Channel Fiber Optic Controller reduces wiring

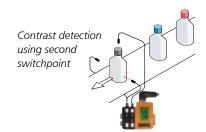
ifm's multi-channel fiber optic controller is designed for applications that require multiple fiber-optic sensing points. The controller eliminates excessive wiring by using a single cable that replaces individual wiring for each amplifier. Depending on the model, up to eight fibers can be connected to one fiber optic controller.

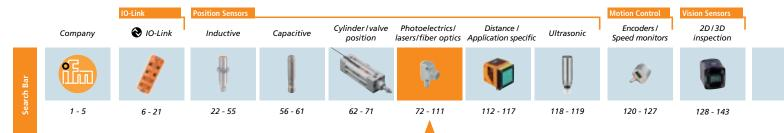


# **Controller multi-point application solutions**













Function	Connector	Number of Channels	Output	Supply Current	Switching Frequency	Part No.	List Price (1-pc.)
Amplifier for pla	stic fibers – See pa	age 102 for fibers					
2223	M12	2	LO/DO PNP	50 mA	2700 Hz	OO5000	\$337.00
# .	M12	2	LO/DO NPN	50 mA	2700 Hz	005008	\$337.00
000	M12	4	LO/DO PNP	50 mA	1500 Hz	005001	\$495.00
atti iii	M16	6	LO/DO PNP	50 mA	1000 Hz	005002	\$651.00
****	M16	8	LO/DO PNP	50 mA	800 Hz	OO5003	\$804.00

### **Cordsets**

Туре	Description	Part No.	List Price (1-pc.)
	M12 Micro DC (8-pin) 2 m black, right angle	E11231	\$29.00
•	M12 Micro DC (8-pin) 5 m black, right angle	E11232	\$36.00
	M16 Micro DC (14-pin) 2 m black, right angle	E11645	\$60.00
	M16 Micro DC (14-pin) 5 m black, right angle	E11697	\$82.00



For additional controllers and fiber optics, visit www.ifm.com/us

### **Technical Specs**

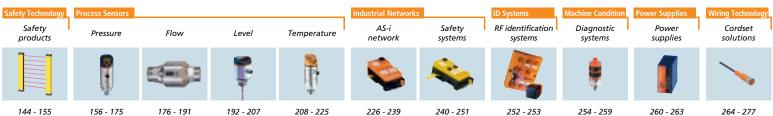
Housing Material: ABS

Light source: Red light 630 nm Supply Voltage: 12...36 VDC Maximum Load Current: 200 mA Voltage Drop: <2 V Leakage Current: negligible

Operating Temp: -4...140 °F (-20...60 °C)

Protection: IP65









- Fiber optic amplifiers for plastic or glass fibers
- Single-fiber amplifiers incorporate transmitter and receiver in one housing
- Automatic pushbutton setup adjustment for quick application setup
- Auto detect circuit for PNP or NPN output
- Provides multiple bright LEDs for signal strength indication

### Fiber optic amplifiers



OBF amplifiers can be mounted in areas with limited mounting space

Fiber optics can be used in applications with limited mounting space or as an alternative to standard photo-electric sensors. Because the electronics are contained in a separate housing that can be remotely located, only the miniature fiber must be mounted near the target.

#### **OBF** amplifiers

The OBF amplifiers incorporate a transmitter and receiver in one housing. A single fiber optic cable is connected to the amplifier and directs light to and from the transmitter and receiver. Fiber optic cables are available in two versions: thru-beam and diffuse reflection.

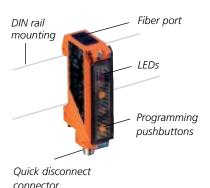
#### **Typical applications:**


Confined spaces: The fiber optic head can be positioned at the sensing location, while the amplifier can be mounted remotely where sufficient space is available. Fiber cables are typically 2-6 feet long to accommodate the distance.

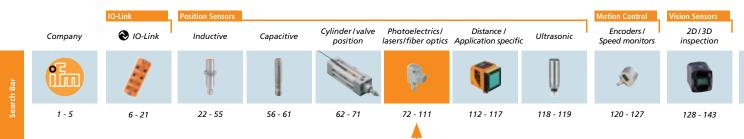
Detection of minute objects: Depending on the sensing head and range, objects as small as 0.5mm can be detected. When the placement of the target is precise, it is possible to detect fine structures such as thread pitches.

 $\it High\ temperatures:$  Stainless steel glass fiber optic cables can withstand temperatures up to 600°F

## Powerful amplifier in a compact housing











Function	Connector	Number of Fibers	Output	Supply Current	Switching Frequency	Part No.	List Price (1-pc.)
Amplifier for pl	Amplifier for plastic fibers – See page 106 for fibers						
_	M12	1	PNP/NPN, LO/DO	< 50 mA	3000 Hz	OBF500	\$155.00
111	M8 3-pin*	1	PNP/NPN, LO/DO	< 50 mA	3000 Hz	OBF503	\$155.00
4	M8 4-pin	1	PNP/NPN, LO/DO	< 50 mA	3000 Hz	OBF501	\$155.00
	Prewired	1	PNP/NPN, LO/DO	< 50 mA	3000 Hz	OBF502	\$155.00

<sup>\*</sup> Does not have marginal signal output

### Amplifier for glass fibers - See page 107 for fibers

481	M12	1	PNP/NPN, LO/DO	< 50 mA	1000 Hz	OBF504	\$155.00
N N	M8 3-pin*	1	PNP/NPN, LO/DO	< 50 mA	1000 Hz	OBF507	\$155.00
- 10	M8 4-pin	1	PNP/NPN, LO/DO	< 50 mA	1000 Hz	OBF505	\$155.00

<sup>\*</sup> Does not have marginal signal output

### Cordsets (4-pin) and Accessories

Туре	Description	Part No.	List Price (1-pc.)
N. Sanda	M12 Micro DC (4-pin) 2 m, PUR	EVC001	\$11.00
	M12 Micro DC (4-pin) 5 m, PUR	EVC002	\$15.00
-	M12 Micro DC (4-pin) 2 m, PUR	EVC004	\$11.00
	M12 Micro DC (4-pin) 5 m, PUR	EVC005	\$15.00
	Fiber optic cutter for plastic fibers	E20600	\$11.00

-	<b>)</b>
١.	

For additional amplifiers and fiber optics, visit www.ifm.com/us

### Cordsets (3-pin and 4-pin)

Туре	Description	Part No.	List Price (1-pc.)
	M8 Pico DC (3-pin) 2 m, PUR	EVC141	\$14.00
(B)	M8 Pico DC (3-pin) 5 m, PUR	EVC142	\$17.00
	M8 Pico DC (3-pin) 2 m, PUR	EVC144	\$14.00
	M8 Pico DC (3-pin) 5 m, PUR	EVC145	\$17.00
	M8 Pico DC (4-pin) 2 m, PUR	EVC150	\$15.00
6	M8 Pico DC (4-pin) 5 m, PUR	EVC151	\$18.00
	M8 Pico DC (4-pin) 2 m, PUR	EVC153	\$15.00
	M8 Pico DC (4-pin) 5 m, PUR	EVC154	\$18.00

### **Technical Specs**

Housing Material: PPE

Light source: red light 630 nm
Supply Voltage: 10...30 VDC
Maximum Load Current: 100 mA
Voltage Drop: <2.5 V
Leakage Current: negligible

Operating Temp: -13...140 °F (-25...60 °C)

Protection: IP65



Safety Technology	Process Sensors				Industrial Network	5	ID Systems	Machine Condition	Power Supplies	Wiring Technology
Safety products	Pressure	Flow	Level	Temperature	AS-i network	Safety systems	RF identification systems	Diagnostic systems	Power supplies	Cordset solutions
			<b>F</b>			<b>&amp;</b>		•		
144 - 155	156 - 175	176 - 191	192 - 207	208 - 225	226 - 239	240 - 251	252 - 253	254 - 259	260 - 263	264 - 277



### Thru-beam plastic fibers for OO and OBF amplifiers

Туре	Range OO / OBF [mm]	Effective beam/ Min bend radius	Part No.	List Price (1-pr.)			
Thru-beam type ·	M3 sensing head	· High flex					
12 m	120 / 56	0.5 mm/3 mm	E21103	\$76.00			
Thru-beam type · M4 sensing head · High flex							
15	750 / 350	1 mm / 3 mm	E21102	\$94.00			
15 ¥	120 / 56	0.5 mm / 3 mm	E21104	\$76.00			
Thru-beam type ·	M3 sensing head						
18 40°0	800 / 350	1 mm / 30 mm	E20603	\$46.00			
12 × 8 W	160 / 130	0.5 mm / 10 mm	E20609	\$46.00			
Thru-beam type ·	M4 sensing head						
15 V	800 / 210	1 mm / 9 mm	E20615	\$54.00			
15 ×	800 / 450	1 mm / 30 mm	E20606	\$54.00			
Thru-beam type ·	integrated lens						
20 × × × × × × × × × × × × × × × × × × ×	1600 / 900	2 mm / 30 mm	E20753	\$88.00			
30 × ≥	3800 / 2000	6 mm / 30 mm	E20752	\$88.00			
Thru-beam type ·	right angle lens						
35 30 8	400 / 230	side-sensing / 25 mm	E20714	\$153.00			
Accessories · for t	hru-beam fibers o	only					
light 10 2.9 internal thread M 3	Right angle lens a fibers, increases r	adapter for M3	E20754	\$57.00			
internal thread M 4	Right angle lens a fibers, increases r		E20755	\$47.00			

### Diffuse plastic fibers for OO and OBF amplifiers


Туре	Range OO / OBF [mm]	Min bend radius	Part No.	List Price (1-pc.)
Diffuse reflective t	type ⋅ high flex			
20	30 / 10	3 mm	E21107	\$76.00
23	30 / 10	3 mm	E21106	\$82.00
26 1 16 ×	300 / 70	9 mm	E20645	\$54.00
35 23	180 / 104	3 mm	E21105	\$94.00
35 26 28 29	300 / 70	9 mm	E20648	\$47.00
Diffuse reflective	type · standard fil	ber		
18 °C	60 / 25	10 mm	E20712	\$48.00
20 8	60 / 25	10 mm	E20711	\$55.00
23	60 / 25	10 mm	E20639	\$45.00
35 26 8	300 / 100	30 mm	E20633	\$54.00
Diffuse reflective	type · high accura	cy fiber		
26 1 16 × 1	300 / 90	30 mm	E20651	\$54.00
35 × × × × × × × × × × × × × × × × × × ×	300 / 90	30 mm	E20654	\$47.00
Diffuse reflective	type · right angle	lens		
35 30 8	150 / 60	25 mm	E20715	\$148.00

### **Technical Specs**

Sensing head:

Aluminum; except Part Nos. E20711, E20714, E20715: stainless steel

Fiber sheathing: Polyethylene Fiber length: 2 meters



### Thru-beam glass fibers for OBF amplifiers

Туре	Range OBF [mm]	Length	Part No.	List Price (1-pc.)

Туре	[mm]	Length	No.	(1-pc.)
Thru-beam type ·	sold individually	, two required for	an applica	tion
53 38 38	1000	3′	E20823	\$69.00
38 38	500	6′	E21026	\$111.00
53 38 18	1000	3′	E20827	\$111.00
53 38 19 25	500	6′	E21027	\$161.00
15 28 8 8 5/10/24	1000	3′	E20825	\$92.00
15 28 8 8 8	500	6′	E21028	\$140.00
0HH00H	1000	3′	E20828	\$80.00

### Diffuse glass fibers for OBF amplifiers

Туре	Range OBF [mm]	Length	Part No.	List Price (1-pc.)
Diffuse reflective	type			
53 38	150	3′	E20822	\$89.00
53 38 33 3	75	6′	E21031	\$136.00
53 38 18	150	3′	E20826	\$139.00
53 38 18	75	6′	E21032	\$190.00
5 28 8 8 8 5/6×24	150	3'	E20824	\$114.00
15 28 8 8 5/6x24	75	6′	E21033	\$166.00
15 30 S	150	3'	E20829	\$104.00

### **Technical Specs**

Sensing head end sheathing: Stainless steel Fiber bundle diameter: 0.125" Minimum bend radius:

19 mm -71...599 °F (-58...315 °C) Temperature:

Safety Technology	Process Sensors				Industrial Networks	5	ID Systems	<b>Machine Condition</b>	Power Supplies	Wiring Technology
Safety products	Pressure	Flow	Level	Temperature	AS-i network	Safety systems	RF identification systems	Diagnostic systems	Power supplies	Cordset solutions
			<b>F</b>			<b>&amp;</b>		•		
144 - 155	156 - 175	176 - 191	192 - 207	208 - 225	226 - 239	240 - 251	252 - 253	254 - 259	260 - 263	264 - 277





- Right balance of performance, size and price for distance measurement applications
- Photoelectric is ideal for long-range background suppression applications
- Additional features such as plug-and-play replacement, real-time recipe changes and diagnostic feedback
- Digital transmission of target distance and reflectivity
- Large 4-digit alphanumeric display indicates measured distance
- Ignores ambient light up to 100 klx

### Reliable solution for long-range object detection

The harsh effects of manufacturing conditions such as weld slag and chemicals often prevent optical sensors from being used in error-proofing applications. The *efector pmd laser sensor* with background suppression can be placed farther away from the application – and the elements – to accurately locate a small part.

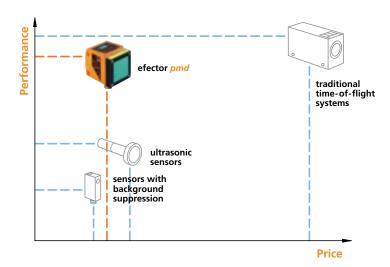
### efector pmd advantage

Background suppression and ultrasonic sensors are lower-cost alternatives for distance measurement but have shorter ranges. Traditional time-of-flight systems offer an improved

level of performance but are much higher in cost. ifm's pmd sensor combines the advantages of these systems: a 10 meter range at an affordable price.

#### **New feature**

The ifm *pmd* sensor can now ignore ambient light up to 100 klx. This makes it a perfect sensor for both indoor and outdoor applications.



### 4-digit numeric display



The sensor's 4-digit alphanumeric display precisely indicates the measured distance. Models available with simple teach function or parameter setup via pushbutton.

2D/3D Cvlinder / valve Photoelectrics/ Distance / Encoders / Company 🔕 IO-l ink Inductive Capacitive Ultrasonic lasers/fiber optics Application specific Speed monitors inspection 22 - 55 56 - 61 62 - 71 72 - 111 112 - 117 118 - 119 120 - 127





Function	Range	Output	Spot Ø at Max Range	Sampling Frequency	Light Source	Part No.	List Price (1-pc.)
VEW! Distance measurement sensor	0.210 m	4-20 mA / 0-10 VDC and PNP or dual PNP	15 x 15 mm	150 Hz	Class 2 laser Red light 650 nm	O1D100 <b>⊗</b>	\$419.00
Distance measurement sensor	0.210 m	4-20 mA / 0-10 VDC and NPN or dual NPN	15 x 15 mm	150 Hz	Class 2 laser Red light 650 nm	O1D103 🗞	\$419.00
Distance measurement sensor	0.36 m	4-20 mA / 0-10 VDC and PNP or dual PNP	8 x 8 mm	150 Hz	<b>Class 1 laser</b> Red light 650 nm	O1D155	\$419.00
Distance measurement sensor	175 m (requires reflector)	4-20 mA / 0-10 VDC PNP	150 x 150 mm	133 Hz	Class 2 laser Red light 650 nm	O1D106	\$448.00
Distance measurement sensor	0.210 m	LO/DO PNP	15 x 15 mm	5 Hz	Class 2 laser Red light 650 nm	O1D101	\$405.00
Distance measurement sensor	0.210 m	LO/DO NPN	15 x 15 mm	5 Hz	Class 2 laser Red light 650 nm	O1D104	\$405.00
Level measurement sensor	0.210 m	4-20 mA / 0-10 VDC PNP	15 x 15 mm	133 Hz	Class 2 laser Red light 650 nm	O1D300 🏖	\$431.00

### **Optional Accessories**

Туре	Description	Part No.	List Price (1-pc.)
	Rail mount swivel bracket for O1D	E21079	\$57.00
	Plastic cover for O1D	E21133	\$30.00
	95 x 95 mm reflector (for O1D106)	E20454	\$24.00
	226 x 262 mm reflector (for O1D106)	E21159	\$212.00



Can't find the right sensor for your application, call 800-441-8246 or visit www.ifm.com/us

### Cordsets

Туре	Description	Part No.	List Price (1-pc.)
	M12 Micro DC (4-pin) 2 m, PUR	EVC001	\$11.00
0	M12 Micro DC (4-pin) 5 m, PUR	EVC002	\$15.00
	M12 Micro DC (4-pin) 2 m, PUR	EVC004	\$11.00
-	M12 Micro DC (4-pin) 5 m, PUR	EVC005	\$15.00
	M12 Micro DC (4-pin) 2 m, PUR, LED	EVC007	\$13.00
	M12 Micro DC (4-pin) 5 m, PUR, LED	EVC008	\$16.00

### **Technical Specs**

Supply current:

O1D100, O1D103, O1D106, O1D155 and Supply voltage:

O1D300: 18...30 V DC;

O1D101 and O1D104: 10...30 VDC 4-wire: O1D100, O1D103, O1D106, No. of wires:

> O1D155 and O1D300 3-wire: O1D101, O1D104

Maximum load current: O1D100, O1D103, O1D106, O1D155 and

O1D300: 2 x 200 mA;

O1D101 and O1D104: 1 x 200 mA

M12

Connector: Housing material: Die-cast zinc, PC

Lens material: Glass

Operating temperature: 14...140 °F (-10...60 °C)

Protection: IP67

CLASS 1 LASER PRODUCT IEC60825-1:2007 IEC60825-1:2014 21CFR PART1040

Class 1 Laser



Class 2 Laser

### Reliable service center The ifm service center team provides tech support, product quotes, delivery information and order placement. Place orders, tech support 800-441-8246 Visit our product catalog www.ifm.com/us Shop for products online Easy ordering via eShop

### Safety products

Pressure





Flow



Level



Temperature



AS-i



Safety

systems



RF identification









Cordset

solutions

144 - 155

156 - 175

176 - 191

192 - 207

208 - 225

226 - 239

240 - 251

Diagnostic

systems

Power

supplies

264 - 277





- Contrast and color sensors for error-proofing and object detection
- Sensor uses reliable RGB (red, green, blue) technology to determine ideal color to differentiate target background
- High color contrast sensitivity and resolution
- 18 to 22 mm sensing range for contrast, 15 to 18 mm for color
- Auto-detect for PNP/NPN configuration and "Teach Mode" setup to establish application parameters

### O5 contrast and color photoelectric sensors



ifm's high performance O5 Series Contrast and Color sensors offer a variety of sensing solutions for the packaging, assembly, material handling and printing industries.

The O5 sensors feature a RGB visible light transmission LED that processes through red, green and blue to identify the best contrast color between the target and the background.

### **Contrast sensor application solutions**

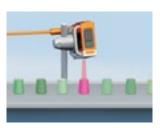


The Contrast Sensor's visible light processes through red, green and blue to identify the best color for contrast.

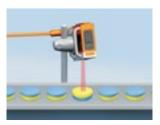


In this example, the sensor selects blue for the highest contrast color. The sensor's high switching frequency can handle the application's short mark-to-space ratio.

## Color sensor application solutions



**Color verification:** Using the O5's adjustable tolerance, the O5 can accept variations of the same color and reject different colors.



**Orientation:** The O5 detects proper orientation in fast-moving applications.

Cylinder/valve 2D/3D Photoelectrics/ Distance / Encoders / Company 🔕 IO-l ink Inductive Capacitive Ultrasonic lasers/fiber optics Application specific Speed monitors inspection 22 - 55 56 - 61 72 - 111 112 - 117 118 - 119 120 - 127





Function	n	Range	Output	Spot Ø at max range	Supply Current	Switching Frequency	Light Source	Part No.	List Price (1-pc.)
Contrast sensor: diffuse	<b>2</b>	1822 mm	LO/DO PNP/NPN	1.5 x 5 mm	< 50 mA	10000 Hz	RGB	O5K500	\$215.00
Color sensor		1519 mm	LO/DO PNP/NPN	2.5 x 6 mm	< 50 mA	2000 Hz	RGB	O5C500	\$398.00

### **Optional Accessories**

Туре	Description	Part No.	List Price (1-pc.)
	Short swivel bracket for rod with clamp	E21083	\$11.00
	Freestanding mounting bracket	E21087	\$14.00

### **Cordsets**

Туре	Description	Part No.	List Price (1-pc.)
	M12 Micro DC (4-pin) 2 m, PUR	EVC001	\$11.00
	M12 Micro DC (4-pin) 5 m, PUR	EVC002	\$15.00
-	M12 Micro DC (4-pin) 2 m, PUR	EVC004	\$11.00
2	M12 Micro DC (4-pin) 5 m, PUR	EVC005	\$15.00
	M12 Micro DC (4-pin) 2 m, PUR, LED	EVC007	\$13.00
-	M12 Micro DC (4-pin) 5 m, PUR, LED	EVC008	\$16.00



Can't find the right sensor for your application, call 800-441-8246 or visit www.ifm.com/us

### **Technical Specs**

Type of light: Red light 625 nm

Green light 525 nm Blue light 465 nm

Supply voltage: 10...36 V DC No. of wires: 3-wire Maximum load current: 200 mA <2.5 V Voltage drop: Negligible Leakage current: Connector: M12

PA, stainless steel, TPU/PC Housing material:

Lens material: **PMMA** 

Operating temperature: -13...140 °F (-25...60 °C)

IP67 Protection:







Pressure



Flow



Level



Temperature



AS-i



Safety

systems



















144 - 155

Safety

156 - 175

192 - 207

208 - 225

226 - 239

240 - 251

264 - 277



- Detects glass, film, PET bottles and transparent objects
- Simple automatic sensitivity adjustment for reliable detection of clear objects
- Programmable LO / DO for application flexibility
- Thru-hole mounting for an easy, fixed mounting solution
- Multiple bracket options for mounting flexibility

### Reliable clear object detection

**OJ Series** 



OJ sensor uses a reflector to detect plastic bottles on a conveyor.

One of the most difficult photoelectric applications is the detection of clear objects such as film, glass, or PET plastic bottles and transparent packaging. Standard sensors typically have too much excess gain and "burn" through the clear material. ifm efector offers two options for clear object detection applications: the OJ Series sensors and the O5 Series sensor.

### OJ Series sensors – compact housings, long sensing ranges

ifm's OJ Series retroreflective sensor offers a low switching hysteresis specifically for the detection of transparent objects. The sensors incorporate an innovative technology that allows the sensitivity to be automatically set using an easy-to-use teach function. The teach function eliminates the need to have the product present during initial


set up. The technology also reduces the effect of "dead spots" or areas on plastic bottles that cannot be detected when teaching the sensor to read a clear bottle as the target.

#### O5 Series sensors - sensing range up to 3 meters


ifm's compact O5 Series polarized retro-reflective sensor offers extremely long sensing ranges – up to 3 meters when used with ifm's prismatic square reflector (Part No. E20454). The high-precision sensor is designed for inspection and error-proofing applications and offers high switching frequency of 2000 Hz for fast moving processes. The unit features a two-pushbutton Teach operation that quickly establishes light-on/dark-on programming. The sensor's micro-processor provides automatic calibration, load detection (PNP or NPN), and switch point adjustment with soiling indication.



O5 Series sensing range reaches up to 3 meters using a prismatic reflector.



OJ sensors feature front sensing and side sensing models.







Functio	n	Connector	Output	Switching Frequency [Hz]	Supply Current [mA]	Spot Ø at max. range [mm]	Part No.	List Price (1-pc.)
O5 3-wire DC · Clear	object detection	n · adjustable ra	nge1.5 m* (with	E20722 reflector) · ı	red light 624 nm			
Polarized retro-reflective		M12	LO/DO PNP/NPN	1500	<50	40 mm @ 1.5 m 80 mm @ 3 m	O5G500	\$150.00
*Adjustable range 3 m	with F20/15/1 re	flector						

Functio	n	Connector	Output	Switching Frequency [Hz]	Supply Current [mA]	Lens position	Part No.	List Price (1-pc.)
OJ 4-wire DC · Clear o	object detection	· range1.5 m (	with E20722 refle	ector) · red light 660	nm			
Polarized	<b>1</b>	M8	LO/DO PNP	2000	< 22	front	OJ5185	\$141.00
retro-reflective	7	M8	LO/DO PNP	2000	< 22	side	OJ5186	\$141.00

### Optional Accessories

Type	Description	Part No.	List Price (1-pc.)
	O5 Sensor swivel bracket for rod Complete set includes clamp	E21083	\$11.00
	O5 Sensor protective bracket for rod Complete set includes clamp	E21084	\$16.00
9	O5 Sensor freestanding mounting bracket	E21087	\$14.00
	OJ Sensor stainless steel clip	E20965	\$23.00
	OJ sensor swivel bracket for front sensing OJ, die-cast zinc	E20966	\$15.00
F	OJ sensor swivel bracket for side sensing OJ, die-cast zinc	E20968	\$16.00
	50 x 50 mm reflector	E20722	\$15.00
	95 x 95 mm reflector	E20454	\$24.00

### **Cordsets for O5 Sensors**

Туре	Description	Part No.	List Price (1-pc.)
	M12 Micro DC (4-pin) 2 m, PUR	EVC001	\$11.00
0	M12 Micro DC (4-pin) 5 m, PUR	EVC002	\$15.00
	M12 Micro DC (4-pin) 2 m, PUR	EVC004	\$11.00
0	M12 Micro DC (4-pin) 5 m, PUR	EVC005	\$15.00

### Cordsets for OI Sensors

Colubeto lo	03 3013013		
	M8 Pico DC (4-pin) 2 m, PUR	EVC150	\$15.00
60	M8 Pico DC (4-pin) 5 m, PUR	EVC151	\$18.00
	M8 Pico DC (4-pin) 5 m, PUR	EVC154	\$18.00
	M8 Pico DC (4-pin) 10 m, PUR	EVC155	\$25.00



OJ sensors are available in two lens configurations, side sensing and front sensing. Visit www.ifm.com/us

Safety Technology	Process Sensors				Industrial Network	s	ID Systems	<b>Machine Condition</b>	Power Supplies	Wiring Technology
Safety products	Pressure	Flow	Level	Temperature	AS-i network	Safety systems	RF identification systems	Diagnostic systems	Power supplies	Cordset solutions
			<b>F</b>	F		<b>&amp;</b>		•		
144 - 155	156 - 175	176 - 191	192 - 207	208 - 225	226 - 239	240 - 251	252 - 253	254 - 259	260 - 263	264 - 277





- Ultrasonic sensors with robust high-grade stainless steel housing for demanding applications
- Sensing range up to 1.2 m in M18 cube design and 2.2 m in M18 tubular design
- Additional features such as plug-and-play replacement, real-time recipe changes and diagnostic feedback
- Digital transmission of target distance and sensor health diagnostics
- Digital and analog outputs for object detection and level applications

# Compact ultrasonic sensors with robust metal housings – Object detection for long ranges and challenging surfaces

**NEW!** Ultrasonic sensors emit short bursts of very high frequency sound waves. When the sound waves strike an object, an echo is reflected back to the ultrasonic sensor. The time it takes for the sound to travel to the object and back is measured and converted into a distance. This information may be used for both position and level sensing applications.


### Ability to solve challenging applications

Ultrasonic sensors are similar to photoelectric sensors in their ability to detect targets at long ranges. Since they operate by sensing sound, ultrasonic sensors are not subject to interference from light sources such as UV or direct sunlight. Ultrasonic sensors are capable of sensing irregular-shaped targets including objects with holes. They are particularly well suited for sensing sound-reflecting targets regardless of their color, transparency or surface reflectivity.


### The solution for a wide variety of position applications

- Ideal for sensing clear objects and diffuse sensing of targets at long ranges (up to 2.2 meters), such as automobile windshields.
- Detects full or empty positions in stack height control applications.
- Senses position of the material loop so the roller speed can be adjusted as required for non-contact web loop control.
- Detection of roll diameters to determine when the material will run out; or for stamping
  applications where shiny metal surfaces can be challenging to detect with photoelectric sensors.
- Well suited for level applications with liquids and materials with uneven surfaces such as granules and powders.
- Retro-reflective models detect objects regardless of orientation.
- Good solution for dusty environments because vibrating sound transducer reduces the accumulation of deposits.

#### **Application solutions**



ifm's ultrasonic sensors detect targets regardless of their color, transparency or surface reflectivity.



Encoders / Speed monitors 2D/3D inspection



	Туре	Housing Length/ Dimensions	Setting	Output	Part No.	Part No.	Part No.	Part No.	Part No.	List Price (1-pc.)
Diffuse-r	eflection sens	or · 4-wire DC			300 mm	800 mm	1200 mm	1600 mm	2200 mm	
	M18 Cube	53 x 20 x 38 mm	Pushbutton	PNP + 420 mA	UGT580	UGT582	UGT584	-	-	\$164.00
	M18 Cube	53 x 20 x 38 mm	Pushbutton	PNP + 010 V	UGT581	UGT583	UGT585	-	-	\$164.00
1	M18 Cube	53 x 20 x 38 mm	Pushbutton	NPN + 420 mA	UGT586	UGT588	UGT590	-	-	\$164.00
	M18 Cube	53 x 20 x 38 mm	Pushbutton	NPN + 010 V	UGT587	UGT589	UGT591	-	-	\$164.00
Diffuse-r	eflection sens	or · 4-wire DC			300 mm	800 mm	1200 mm	1600 mm	2200 mm	
	M18	98 mm	Pushbutton	2 x PNP	_	_	-	UGT509 <b>⊘</b>	UGT512 🔇	\$198.00
-	M18	98 mm	Pushbutton	PNP + 420 mA	-	-	-	UGT510 <b>⊘</b>	UGT513 🏵	\$198.00
	M18	98 mm	Pushbutton	PNP + 010 V	_	-	-	UGT511 🗞	UGT514 <b>�</b>	\$198.00
- E	M18	98 mm	Pushbutton	2 x NPN	_	_	_	UGT515	UGT518	\$198.00
	M18	98 mm	Pushbutton	NPN + 420 mA	_	_	_	UGT516	UGT519	\$198.00
	M18	98 mm	Pushbutton	NPN + 010 V	-	-	-	UGT517	UGT520	\$198.00
Retro-ref	flective sensor	· 4-wire DC			300 mm	800 mm	1200 mm	1600 mm	2200 mm	
	M18	98 mm	Pushbutton	PNP	_	-	_	UGR500 <b>⊘</b>	UGR501 🍣	\$188.00
1	M18	98 mm	Pushbutton	NPN	_	_	_	UGR502	UGR503	\$188.00

_	
Accesso	TIAC
ACCE330	) I I C 3

Туре	Description	Part No.	List Price (1-pc.)
70	Short swivel bracket for UGT, 316 stainless steel bracket, Die cast zinc clamp	E20718	\$12.00
7	Tall swivel bracket for UGT, 316 stainless steel bracket, Die cast zinc clamp	E20719	\$11.00
	Rail mount package, Short swivel bracket for UGT, 316 stainless steel bracket, Die cast zinc clamp and cube	E20867	\$18.00
	Rail mount package, Tall swivel bracket for UGT, 316 stainless steel bracket, Die cast zinc clamp and cube	E20866	\$18.00
6	Sound beam focuser for types UG	E23000	\$30.00

Visit www.ifm.com/us for additional accessories.

### Cordsets

Туре	Description	Part No.	List Price (1-pc.)
	M12 Micro DC, (4-pin) 2 m, PUR	EVC001	\$11.00
<b>6</b>	M12 Micro DC, (4-pin) 5 m, PUR	EVC002	\$15.00
-	M12 Micro DC, (4-pin) 2 m, PUR	EVC004	\$11.00
-	M12 Micro DC, (4-pin) 5 m, PUR	EVC005	\$15.00

### **Technical Specs**

Operating voltage 10...30 V DC 100 mA Current consumption Operating temperature -4...158 °F (-20...70 °C)

Temperature compensation Protection IP 67

Connection M12 connector Status indication Yellow LED Echo Green LED



Safety systems

RF identification

Diagnostic systems

Power supplies

Cordset solutions



Safety

products



Pressure



Flow





Level



208 - 225



AS-i









264 - 277

144 - 155

156 - 175

226 - 239





- Encoders with programmable resolution from 2 to 10,000 and selectable HTL / TTL output
- Additional features such as plug-and-play replacement, real-time recipe changes and diagnostic feedback
- § Functions as an encoder, counter or speed/direction monitor
- Dual color digital display for at-a-glance monitoring
- Solid or hollow shaft designs of varying diameters and flange options
- Industry standard M12 connectors

# Intelligent incremental encoder with digital display and IO-Link

**NEW!** Incremental encoders provide accurate feedback of the position of rotating shafts on machinery. ifm now introduces a versatile line of intelligent encoders that can perform in three capacities: as an encoder, counter or speed / direction monitor. Evaluating pulses in the encoder reduces the burden on your controller. These encoders incorporate features that are ideal for applications found in the material handling, packaging, automotive, wood and print / paper industries.

#### Easy setup via pushbuttons or IO-Link

A simple pushbutton menu allows the encoder resolution to be programmed from 2 to 10,000 and the output is selectable for either HTL or TTL. Parameters may also be set via ifm's LineRecorder Device software or IO-Link. There's no need to stock multiple encoders!

#### Two color digital display for easy monitoring and troubleshooting

These intelligent encoders are designed with a two color (red / green) integrated digital display for indicating if process values are in an acceptable range or if limits have been exceeded. The display values can also be electronically rotated 180° increasing installation flexibility.

### Reliable performance in various options


ifm's incremental encoders operate using magnetic technology and provide the accuracy of traditional optical encoders with the robustness of magnetic encoders. They withstand shock and vibration, offer high switching frequencies and are available with a 6 mm or 10 mm diameter solid shaft or 12 mm diameter hollow shaft. These encoders have a rotatable industry standard M12 connector that may be positioned radially or axially.



ifm's intelligent encoders feature a dual color (red / green) digital display for indicating if process values are in an acceptable range or if limits have been exceeded.



ifm's intelligent encoders include a 32-bit microprocessor. With a resolution of 16-bits, a precision < 0.1% (12 bits) can be reached. Signal transmission is fast!









Housing Diameter (mm)	Shaft Diameter (mm)	Flange	Resolution (pulse/revolution)	Connection	No. of stators	Part No.	List Price (USD)
Hollow shaft wit	h integrated stator cou	upling					
58	12	Direct	Max. 10,000 (adjustable)	M12 Micro DC	1	ROP520 <b>⊘</b>	\$250.00
58	12	Direct	Max. 10,000 (adjustable)	M12 Micro DC	2	ROP521 <b>❸</b>	\$260.00
Solid shaft							
58	6	Servo	Max. 10,000 (adjustable)	M12 Micro DC	N/A	RUP500 🏖	\$238.00
58	10	Clamp	Max. 10,000 (adjustable)	M12 Micro DC	N/A	RVP510 <b>♦</b>	\$238.00

ccessori	es		
Туре	Description	Part No.	List Price (USD)
t	Spring disc coupling, Ø 6 mm / 10 mm, die-cast zinc; PA	E60117	\$51.00
	Spring disc coupling, Ø 10 mm / 10 mm, die-cast zinc; PA	E60118	\$51.00
	Fastening clamp for synchro flange, steel	E60041	\$2.00
	Flexible coupling with clamp connection, Ø 6 mm / 10 mm, aluminum	E60066	\$48.00
	Flexible coupling with clamp connection, Ø 10 mm / 10 mm, aluminum	E60067	\$48.00
	Flexible coupling with adjusting screws, Ø 10 mm / 10 mm, aluminum	E60022	\$48.00
	Flexible coupling with adjusting screws, Ø 6 mm / 10 mm, aluminum	E60028	\$48.00
	Aluminum measuring wheel, 500 mm cir., 10 mm bore, smooth plastic tread	E60110	\$69.00
	Aluminum measuring wheel, 500 mm cir., 10 mm bore, pimpled plastic tread	E60076	\$69.00
	Aluminum measuring wheel, 200 mm cir., 10 mm bore, grooved plastic tread	E60138	\$57.00
	Aluminum measuring wheel, 200 mm cir., 10 mm bore, knurled aluminum tread	E60095	\$57.00
	Aluminum measuring wheel, 200 mm cir., 6 mm bore, grooved plastic tread	E60137	\$57.00
	Aluminum measuring wheel, 200 mm cir., 6 mm bore, knurled aluminum tread	E60006	\$57.00
4	Angle bracket for RUP design, aluminum, black anodized	E60033	\$63.00
	Angle bracket for RVP design, aluminum, black anodized	E60035	\$63.00
	Square flange for RUP5xx encoders	UD0004	\$25.00
	Square flange for RVP5xx encoders	UD0005	\$25.00

cc			

Туре	Description	Part No.	List Price (USD)
	LineRecorder Device, software for parameter setting (requires E30390 cable)	QA0011	\$110.00
0-10	USB IO-Link master for parameter setting and analysis of units	E30390	\$367.00
C GEN	Adapter cable for the connection between USB IO-Link master E30390 and encoder	E12432	\$40.00
-	Memory plug to store sensor's parameters for easy upload without a computer	E30398	\$51.00

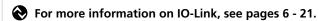
### Cordsets, shielded

Туре	Description	Part No.	List Price (USD)
	M12 Micro DC, 2 m, PUR cable	E12402	\$44.00
10	M12 Micro DC, 5 m, PUR cable	E12403	\$53.00
	M12 Micro DC, 10 m, PUR cable	E12404	\$70.00

### **Technical Specs**

4.75...30 V DC Operating voltage Current consumption < 350 mA Switching frequency 1000 kHz Reverse polarity protection yes Short circuit protection

Protection housing: IP 65, IP 67; shaft: IP 64 Connection M12 connector, 8-pin (rotatable)











Pressure



Flow







Temperature



AS-i



Safety systems



RF identification



Diagnostic



Power



Cordset

144 - 155

156 - 175

192 - 207

Level

208 - 225

226 - 239

240 - 251

264 - 277





- Encoders with programmable resolution from 2 to 10,000 and selectable HTL / TTL output
- Additional features such as plug-and-play replacement, real-time recipe changes and diagnostic feedback
- Digital transmission of shaft position value (single turn)
- Robust magnetic sensing principle
- Solid or hollow shaft designs of varying diameters and flange options
- Industry standard M12 connectors or prewired 2 meter cable

### Programmable incremental encoder with IO-Link

### Programmable encoders for industrial applications

Incremental encoders provide accurate feedback of the position of rotating shafts on machinery. ifm now introduces a versatile line of encoders. These encoders incorporate features that are ideal for applications found in the material handling, packaging, automotive, wood and print / paper industries.

#### Easy setup via IO-Link

Parameters may be set via ifm's LineRecorder Device software or IO-Link. The resolution can be programmed for 2 to 10,000 and the output is selectable for either HTL of TTL. There's no need to stock multiple encoders!

### Reliable performance in various options

ifm's incremental encoders operate using magnetic technology and provide the accuracy of traditional optical encoders with the robustness of magnetic encoders. They withstand shock and vibration, offer high switching frequencies and are available with either a 6 or 10 mm diameter solid shaft or with a 6 or 12 mm diameter hollow shaft. These encoders are available with a rotatable industry standard M12 connector or 2 meter cable.




ifm's programmable encoders include a 32-bit microprocessor. With a resolution of 16-bits, a precision < 0.1% (12 bits) can be reached. Signal transmission is fast!



ifm's programmable incremental encoders allow you to select resolution and output type via IO-Link.

For more information on IO-Link, see pages 6 - 21.



2D/3D

inspection

128 - 143







	Housing Diameter (mm)	Shaft Diameter (mm)	Flange	Resolution (pulse/revolution)	Connection	No. of Stators	Part No.	List Price (USD)
	36.5	6	direct	Max. 10,000 (adjustable)	M12 Micro DC	1	RA3100 🚷	\$186.00
	36.5	6	direct	Max. 10,000 (adjustable)	M12 Micro DC	2	RA3101 🏖	\$193.00
Hollow shaft with integrated stator coupling	36.5	6	direct	Max. 10,000 (adjustable)	2 m cable	1	RA3500 🏵	\$186.00
	36.5	6	direct	Max. 10,000 (adjustable)	2 m cable	2	RA3501 🗞	\$193.00
	58	12	direct	Max. 10,000 (adjustable)	M12 Micro DC	1	RO3100 🗞	\$186.00
	58	12	direct	Max. 10,000 (adjustable)	M12 Micro DC	2	RO3101 🏖	\$193.00
	58	12	direct	Max. 10,000 (adjustable)	2 m cable	1	RO3500 🏖	\$186.00
	58	12	direct	Max. 10,000 (adjustable)	2 m cable	2	RO3501 🕙	\$193.00
	36.5	6	universal	Max. 10,000 (adjustable)	M12 Micro DC	N/A	RB3100 🏖	\$178.00
	36.5	6	universal	Max. 10,000 (adjustable)	2 m cable	N/A	RB3500 🏖	\$178.00
Solid shaft	58	6	servo	Max. 10,000 (adjustable)	M12 Micro DC	N/A	RU3100 🏖	\$178.00
John Shart	58	6	servo	Max. 10,000 (adjustable)	2 m cable	N/A	RU3500 🏵	\$178.00
	58	10	clamp	Max. 10,000 (adjustable)	M12 Micro DC	N/A	RV3100 🏖	\$178.00
	58	10	clamp	Max. 10,000 (adjustable)	2 m cable	N/A	RV3500 🏖	\$178.00
							D	Line Bide

		58	10		clamp	M
Accessorie	es	Description		Part No.		Price SD)
Œ.		ng disc coupling, ( 0 mm, die-cast zii		E6011	7 \$51	1.00
Flex Flex Sc Sc Alu		ng disc coupling, Ø 0 mm, die-cast zii		E6011	8 \$51	1.00
	Fastening	clamp for synchro	flange, steel	E6004	1 \$2	.00
		oupling with clam 5 mm / 10 mm, alu		<sup>1,</sup> E6006	6 \$48	3.00
		oupling with clam 0 mm / 10 mm, al		<sup>1</sup> , E6006	7 \$48	3.00
		ble coupling with Ø 10 mm / 10 mr		E6002	2 \$48	3.00
		ble coupling with , Ø 6 mm / 10 mm		E6002	8 \$48	3.00
		m measuring whee Im bore, smooth pl		E6011	0 \$69	9.00
		n measuring whee m bore, pimpled p		· E6007	6 \$69	9.00
		n measuring whee m bore, grooved p		·' E6013	8 \$57	7.00
		m measuring whee bore, knurled alur		E6009	5 \$57	7.00
		m measuring whee m bore, grooved pl		· E6013	7 \$57	7.00
	Aluminur 6 mm	n measuring whee bore, knurled alun	l, 200 mm cir. ninum tread	· E6000	6 \$57	7.00
		gle bracket for RUI uminum, black an		E6003	3 \$63	3.00
		gle bracket for RVI uminum, black an		E6003	5 \$63	3.00

Accessori	es Description	Part No.	List Price (USD)
	LineRecorder Device, software for parameter setting (requires E30390 cable)	QA0011	\$110.00
0-10	USB IO-Link master for parameter setting and analysis of units	E30390	\$367.00
•	Memory plug to store sensor's parameters for easy upload without a computer	E30398	\$51.00
	Square flange for RB3xxx encoders	UD0003	\$25.00
.0.	Square flange for RU3xxx encoders	UD0004	\$25.00
	Square flange for RV3xxx encoders	UD0005	\$25.00

### Cordsets, shielded

Туре	Description	Part No.	List Price (USD)
N. Sanda	M12 Micro DC, 2 m, PUR cable	EVC544	\$29.00
	M12 Micro DC, 5 m, PUR cable	EVC545	\$36.00
	M12 Micro DC, 10 m, PUR cable	EVC546	\$47.00

### **Technical Specs**

Operating voltage 4.75...30 V DC
Current consumption < 150 mA
Switching frequency 1000 kHz
Reverse polarity protection
Short circuit protection yes

Protection housing: IP 65, IP 66, IP 67; shaft: IP 64
Connection M12 connector, 5-pin (rotatable)

Safety products

Pressure



Flow



Level





AS-i



Safety systems





Diagnostic



Power



Cordset

144 - 155

156 - 175 176

192

226 - 239

240 - 251

252 - 253

260 - 263

264 - 277



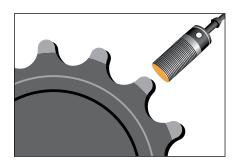


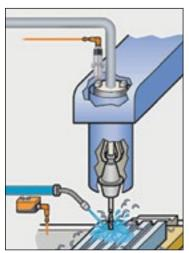
- 18 and 30 mm diameter speed monitors detect under-speed and over-speed conditions
- For rotational speed applications
- 18 mm quick disconnect offers 3-LED status display
- 30 mm units feature easy-to-adjust sensor setpoint
- Time delay eliminates nuisance trips

### **Evaluation system for self-contained speed applications**


The compact speed monitor is an evaluation system for monitoring rotational speed, particularly over- or under-speed conditions. The sensor and evaluation electronics are integrated into a compact 18 and 30 mm diameter metal housing. The 3-wire version includes a "target-present" LED to simplify set up. The unit senses the speed of the rotating target and provides a digital output when the speed exceeds a customer-programmed set point.

Positioned to sense a bolt head, cam, or other target on a rotating shaft, the DI series speed monitor generates an internal pulse each time the target passes. Counting the pulse train determines if the shaft speed is above or below the set point.





Speed monitors can be used to detect under-speed conditions on spindle applications.







Dimensions (mm)	Range (mm)	Mounting	Output	Setting Range (Imp/min)	Supply Voltage (V)	Sensor Termination	Part No.	List Price (1-pc.)
M18 / L = 68	12	Nonflush	PNP, N.O. / N.C.	36000	1036 DC	M12 Micro DC	DI6001	\$162.00
M30 / L = 82	10	Flush	PNP, N.O.	5300	1036 DC	M12 Micro DC	DI5009	\$196.00
M30 / L = 80	10	Flush	N.O.	53600	20250 AC/DC	2 m cable	DI0101	\$185.00
M30 / L = 80	10	Flush	PNP, N.O.	53600	1036 DC	2 m cable	DI5020	\$185.00

### **Optional Accessories**

Туре	Description	Part No.	List Price (1-pc.)
4	Snap clamp for 18 mm sensor	E11048	\$8.00
	Snap clamp for 30 mm sensor	E11049	\$8.00
2	Quick-mount sleeve for 18 mm sensor	E11115	\$14.00
V	Quick-mount for 30 mm sensor	E10808	\$17.00
0	L-bracket for 18 mm sensor	U20302	\$6.00
8 6	L-bracket for 30 mm sensor	U20303	\$6.00

### **Cordsets**

Туре	Description	Part No.	List Price (1-pc.)
	M12 Micro DC (4-pin) 2 m, PUR	EVC001	\$11.00
	M12 Micro DC (4-pin) 5 m, PUR	EVC002	\$15.00
92	M12 Micro DC (4-pin) 2 m, PUR	EVC004	\$11.00
	M12 Micro DC (4-pin) 5 m, PUR	EVC005	\$15.00



Can't find the right speed monitor for your application, call 800-441-8246 or visit www.ifm.com/us

### **Technical Specs**

Leakage current: <1.5 mA (DI0101)

Housing material: Brass; PBT (Pocan); 316 stainless steel, PBT (DI6001) Operating temperature: -13...176 °F (-25...80 °C)

Protection:

### Simple and comprehensive website Data sheets, application examples, software downloads, virtual product demos... just one click away.

Place orders, tech support 800-441-8246

Visit our product catalog www.ifm.com/us

Shop for products online Easy ordering via eShop

Safety Technology	Process Sensors				Industrial Network	5	ID Systems	Machine Condition	Power Supplies	Wiring Technology
Safety products	Pressure	Flow	Level	Temperature	AS-i network	Safety systems	RF identification systems	Diagnostic systems	Power supplies	Cordset solutions
			<b>F</b>			<b>&amp;</b>		•		
144 - 155	156 - 175	176 - 191	192 - 207	208 - 225	226 - 239	240 - 251	252 - 253	254 - 259	260 - 263	264 - 277





- Monitoring of two limit values with separate output relays
- High input frequency of up to 60,000 pulses / minute
- Configurable functions, speed-proportional analog output
- Clearly readable, luminous OLED display
- Extended operating temperature range down to -40 °F

### Versatile rotational speed monitoring and standstill detection

**NEW!** The speed monitors calculate the rotational speed by evaluating pulses. The transistor and relay outputs switch when adjustable limit values are exceeded or not reached. This allows, for example, reliable overspeed and standstill detection.

The DD2503 monitors the rotational speed of one channel with two separately adjustable limit values. A separate output is assigned to each limit value. The DD2505 monitors two separate input channels, each having one switchpoint.

### Overspeed monitoring

Centrifuges, carousels or wind turbines are monitored for exceeded maximum rotational speed. The speed monitor gives a switch-off signal as soon as the speed is too high. This makes sure that the resulting centrifugal forces will not destroy the system.

#### Standstill monitoring

Standstill monitoring is used to detect torn conveyor belts, to monitor the V-belts of ventilators or to detect blocked screw conveyors. The speed monitor signals a dysfunction in case of unexpected standstills of the non-driven side of the machine.

### Configurable output functions

The relay outputs are switched on or off in case the limit values are exceeded or not reached. They may also remain switched until they are manually reset. Optionally, the reset can take place automatically after an adjustable period of time.

The transistor outputs that can be used alternatively are switched to the relays simultaneously. These can, for example, be connected directly to a plc in order to transmit status messages.



Speed monitors switch when critical rotational speeds are exceeded or not reached.

2D/3D Cvlinder / valve Photoelectrics/ Distance / Encoders / Company 🔕 IO-l ink Inductive Capacitive Ultrasonic lasers/fiber optics Application specific Speed monitors inspection 22 - 55 56 - 61 72 - 111 118 - 119 120 - 127 128 - 143





Operating Voltage (V)	Inputs	Input Function	Setting Range (pulse / min.)	Setting Range (Hz)	Analog Outputs	Relay Outputs	Transistor Outputs	Part No.	List Price (1-pc.)
110240 AC/DC; 24 DC	1	PNP / NPN / NAMUR*	160,000	0.11,000	1	2	2	DD2503	\$365.00
110240 AC/DC; 24 DC	2	PNP / NPN / NAMUR*	160,000	0.11,000	-	2	2	DD2505	\$413.00

<sup>\*</sup>Note: NAMUR input is not intended for intrinsically safe applications in hazardous locations.



Can't find the right sensor for your application, call 800-441-8246 or visit www.ifm.com/us

### **Technical Specs**

Relay outputs: 2 changeover contacts 6 A (250 V AC)

2 x PNP; externally supplied Transistor outputs:

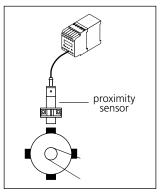
24 V DC / max. 150 mA; short-circuit protection -40...140 °F (-40...60 °C)

Ambient temperature: Housing protection rating: IP 50

Terminal protection rating: IP 20

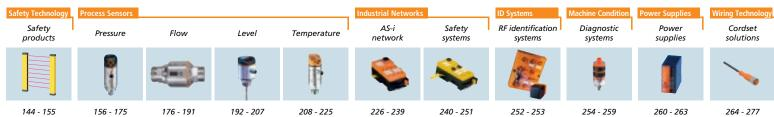
OLED display; Function display: 128 x 64 pixels luminous

Input signal indication: yellow LED Switching status indication: green LED



Inductive and capacitive proximity sensors or photoelectric sensors are ideal devices for an input signal to the speed evaluation system.





### efector dualis Contour Sensor provides 100% inspection testing



ifm efector's inspection sensor, efector dualis, monitors a variety of error-proofing applications to provide 100% inspection testing throughout the assembly automation process.

Objects in fast-moving processes are reliably detected and evaluated – regardless of orientation – with the sensor's miniature CMOS-based image processor. High-performance software enables the sensor to find objects with extreme accuracy and speed. The sensor detects and compares defined shapes and provides up to five configurable outputs.

- 100% inspection testing throughout the assembly automation process
- All-in-one design includes an image sensor, evaluation electronics and integrated infrared LED lighting
- Powerful intelligence and 640 x 480 resolution are driven by a smart algorithm
- Compact, industrial-compatible housing measures only 42 x 80 x 53 mm
- An LED display indicates operating status
- Prices start under \$1000.00

### efector dualis Inspection Sensor application examples

#### Identify missing piece in O-ring assembly



Complete O-ring



Incomplete O-ring

**Description**: In this application, identifying that

a piece is missing in an O-ring is imperative. Contour Sensor is programmed to verify that the O-ring is complete and that no piece is missing regardless of the size and location of the missing piece.


**Industry**: Assembly automation

The Contour Sensor is the appropriate choice for this application because the missing piece can vary in location and size.

### **Application solutions:**

Right part / wrong part
Correct orientation
Missing component
Object character verification
Counting
Sorting
Logic functions
Pass / fail

### Verify the correct position of a punch-out on a steel rod



Correct part



Incorrect part

**Description**: Verifying the correct punch-out

position is imperative to the process. If left undetected, an improper crimp or punch-out position on a steel rod would lead to scrap metal.

**Industry**: Stamping

The Contour Sensor detects the outer edges of the rod and uses it as a reference point for the circular punch-out providing reliable results.

Photoelectrics/ 2D/3D Cvlinder / valve Distance / Encoders / Company 🔕 IO-l ink Inductive Capacitive Ultrasonic Application specific lasers/fiber optics Speed monitors inspection 22 - 55 56 - 61 62 - 71 72 - 111 112 - 117 118 - 119 120 - 127 128 - 143 6 - 21



### efector dualis Pixel Counter monitors error-proofing applications



ifm's O2V Series efector dualis Pixel Counter sensor solves a variety of inspection and error-proofing applications throughout the manufacturing process. The compact CMOS vision sensor provides reliable performance in production control.

The Pixel Counter analyzes the area of an object by counting the pixels and can identify objects that vary in shape, size or shade. ifm's Pixel Counter features a robust die cast metal housing that is able to withstand the abuse typically found in industrial environments.

- Integrated lighting, evaluation electronics, and image sensor
- On-board lighting element provides correct amount of image brightness
- Powerful algorithm and fast image capture
- Pushbutton setup and 4-digit numeric display
- Easily accessible focus tool quickly defines images
- Easy-to-follow Setup Wizard guides user for quick setup
- Supports Allen-Bradley's Ethernet IP and standard Ethernet TCP products

### efector dualis Inspection Sensor application examples

#### Verify the presence of threads







Incorrect part

**Description**: Missing threads in metal parts can

cause oil leaks and ultimately engine

failure.

**Industry**: Metal casting


The Pixel Counter detects the inconsistencies on the threaded surface so that faulty parts can be eliminated

prior to assembly.


### Application solutions:

Part verification
Orientation
Sortation
Part / no part
Pattern matching
Shape detection
Object counting and contrast
Inner/outer radius
Measurement

### Verify the correct amount of glue for bonding on a joint







Glue missing

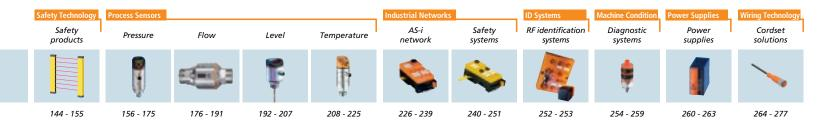
**Description**: In wood assembly, the right amount

of glue must be applied to a joint. Too much glue causes bleeding out of the joint and too little causes improper bonding.

**Industry**: Wood

The Pixel Counter is able to count the amount of white pixels (produced by the glue) to determine the amount

of glue on the joint.



### Multi-Code Reader identifies data matrix and 1D codes



Data matrix codes are critical for tracking parts and insuring reliable quality in the manufacturing process. ifm has designed a high-performance, easy-to-use Multi-Code Reader in a compact metal housing for rugged industrial automation applications.

ifm's Multi-Code Reader is designed to read 2D data matrix codes and 1D bar codes in industrial automation applications. The versatile Multi-Code Reader can identify, verify and qualify most marking methods.

- Easy-to-use reader in a compact, metal housing
- Reads 2D Data Matrix Codes including ECC200, PDF-417 and QR
- Reads 26 different styles of printed 1D barcodes
- Fast code reading and data transfer
- Integrated lighting eliminates need for external lighting
- Identifies most marking methods including dot-peened, laser-etched and printed DMC codes and barcodes
- Priced 50% lower than current technologies

### **Multi-Code Reader application examples**

#### Dot-peened codes on highly reflective metal parts






**Challenge:** Dot-peened codes on highly reflective metal parts can be difficult to read due to reflections and code placement.

**Solution:** The camera's internal filters can adjust lighting to increase contrast, and its "Smart Algorithm" reads a code in any orientation at angles up to 45°.

### **Application solutions:**

Laser etched code on glass
Printed code on plastic parts
Dot-peened code on metal parts
Laser etched code on solar panels


### Laser-etched code on glass and solar panels





**Challenge:** Laser-etched code on PVT panels and glass can be difficult to read due to low contrast.

**Solution:** ifm's Multi-Code Reader features integrated lighting, a CMOS image sensor and digital signal processor to identify and read low-contrast codes.







### O3D Smart Sensor adds an extra dimension to machines



The O3D Smart Sensor is a unique industrial 3D imaging solution that enables automated machines to perceive their environment in 3D with human-like vision.

The O3D Smart Sensor utilizes PMD Time of Flight Imager to quickly and accurately measure the distance of 23,232 points within the field of view.

These points of data are then used to simplify complex applications such as case completeness and dimensioning.

- Includes four pre-built applications on board
- Outputs data to a plc via Ethernet or 24v signal
- Robust and reliable; unaffected by changes in lighting conditions in applications and is color independent
- Quick and easy setup with ifm's Vision Assistant software, available free of cost
- Sets a price/performance benchmark!

### O3D sensor technology

Four infrared LEDs (850 nm) — illuminate the entire Field of View over the 0.3 to 5 m range.

The objective lens defines the -Field of View. 60° x 45° and 40° x 30° options are available.



The PMD (176 x 133 pixel) Time of Flight image sensor is responsible for the resolution and suppression of background illumination.

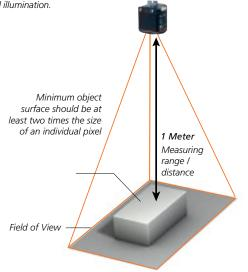
### The field of view - determine the minimum object size

The distance to target determines both the field of view and the minimum target size. As the distance between the sensor and object increases so does the size of each pixel. The pixel size will determine the minimum size of the object that can be evaluated.

For best results, ifm recommends that the minimum object size is at least 2 x times the size of an individual pixel.

#### For example:

- at 0.5 meter the pixel size is 2.4 x 2.4 mm
- at 1 meter the pixel size is 5.6 x 5.6 mm
- at 2 meters the pixel size is 11.3 x 11.3 mm
- at 5 meters the pixel size is 28.3 x 28.3 mm




### The O3D Smart Sensor is ideal for:

- Level Detection
- Case Completeness
- De-Palletizing
- Box Dimensioning




## Learn more: www.ifm.com/us/O3DSmartSensor





### **NEW!** Level Detection - accurate, multi-point



The O3D's wide field-of-view and over 23,000 points of measurement provide accuracy over the entire area.

### Challenge

Single point level measurement of bulk materials can be difficult due to the peaks and valleys associated with these materials.

#### **Solution**

The ifm O3D Smart Sensor utilizes 23,000 distance measurements in the Field of View to accurately determine the level of bulk material in hoppers and bins.

#### **Features**

- Analog, digital and Ethernet output available
- Easy setup (usually under 2 minutes)
- Color independent
- Lighting independent
- Stainless Steel housings available

### Case Completeness – a sensor as flexible as your machine



Up to 32 different case sizes can be stored in the O3D. Because the sensor is not impacted by color and can digitally change between recipes, it is the perfect fit for today's flexible packaging lines.

### Challenge


100% inspection for a correct "pack" is difficult. The machines are flexible enough to handle a variety of package sizes, quantities and colors but the sensing technology has not been... until now!

### Solution

The O3D Smart Sensor ignores color and size, and is easily configured for different case sizes. The result is a flexible sensing solution for flexible machines.

#### **Features**

- Color independent
- Lighting independent
- Quick setup (usually under two minutes)
- Easily configured for multiple case sizes
- Digital switching between recipes
- Digital and Ethernet (EIP outputs available
- Up to 32 different case sizes can be stored on the sensor
- Stainless Steel housings available





### **NEW!** De-Palletizing – increase throughput by decreasing cycle time



The next box is located during the previous cycle, to eliminate dwell time.

### Challenge

Localizing individual boxes for robotic de-palletizing can be slow. Limiting overall throughput.


### Solution

The O3D Smart Sensor determines the next box to pick while the robot is dropping the previous case, eliminating the need to stop before each pick.

#### **Features**

- Provides the center of mass coordinates to the robot
- Can be calibrated into the robot coordinate system
- Color independent
- Lighting independent
- Industrial Ethernet Output (EIP, ProfiNet and TCP/IP)
- Stainless Steel housings available

### Box Dimensioning - a new price / performance benchmark



The box dimensioning application provides length, width, height, rotation and location data. A sortation application is also available.

### Challenge

Dimensioning systems for cases / boxes make mixed case palatalizing more efficient and help distribution centers better utilize storage space. Price points, however, limit their usage.

#### Solution

The ifm O3D Smart Sensor is configured in less than 5 minutes, accurate to under 1/2" on all dimensions, applicable for all areas of the plant.

#### **Features**

- Provides length, width, height, rotation and location data
- Color independent
- Lighting independent
- Quick setup (usually under two minutes)
- Both dimensioning and sortation applications available
- Digital and Ethernet (EIP) outputs available

Safety Technology	<b>Process Sensors</b>				<b>Industrial Networks</b>		ID Systems	<b>Machine Condition</b>	Power Supplies	Wiring Technology
Safety products	Pressure	Flow	Level	Temperature	AS-i network	Safety systems	RF identification systems	Diagnostic systems	Power supplies	Cordset solutions
			<b>F</b>	-		<b>*</b>		•		
144 - 155	156 - 175	176 - 191	192 - 207	208 - 225	226 - 239	240 - 251	252 - 253	254 - 259	260 - 263	264 - 277







- Robust design and compact metal housings provide long life and reliability in industrial environments
- CMOS image sensor and Digital Signal Processor with no moving parts provide high performance and durability
- Easy-to-use Setup Wizard guides you step-by-step for simple installation
- Flexible connections with Ethernet interface
- Self-contained unit (internal lighting)

### The inspection sensor for error-proofing applications

efector dualis provides reliable performance in production control. Fast processes or moving objects can be detected and precisely evaluated with the sensor's fast image capture and evaluation.

The sensor is an ideal solution for inspection and error-proofing applications such as right part / wrong part, correct orientation, missing component and object character verification.

### Additional application examples





correct orientation

Feeding technology

Feeder bowls are commonly used to constantly supply an assembly line with small parts. These parts, however, must be in the proper orientation to allow correct assembly.

efector dualis can identify incorrect orientation of parts in a feeder bowl before they are applied.



test passed



### Object character verification

Even the smallest error, such as a missing date on a milk bottle, can cause large problems in a production line. The efector dualis is ideal for object character verification in a moving production line.

In this example, efector dualis detects a series of preset characters that indicate expiration date. In the following picture, efector dualis detects the missing characters and sends an alarm.

### **Built-in intelligence**



Independent evaluation: efector dualis includes an image sensor, evaluation electronics and lighting integrated in one robust, industrial compatible housing.







Inductive





Cvlinder / valve





Distance /



118 - 119

Ultrasonic

Encoders / Speed monitors





















22 - 55

56 - 61

72 - 111

Photoelectrics/

120 - 127

128 - 143





Dimensions	Output	Lighting	Max. Field of View Size	Detection Rate	Max. Motion Speed	Operating Voltage	Supply Current	Part No.	List Price (1-pc.)
80 x 42 x 59	PNP	infrared 850 nm	400 x 300 mm	20 Hz	1 m/s	24 VDC ± 10 %	< 300 mA	O2D224	\$978.00
80 x 42 x 53.5	PNP	infrared 850 nm	640 x 480 mm	20 Hz	1 m/s	24 VDC ± 10 %	< 300 mA	O2D220	\$978.00
80 x 42 x 53.5	PNP	infrared 850 nm	1320 x 945 mm	20 Hz	1 m/s	24 VDC ± 10 %	< 300 mA	O2D222	\$978.00
80 x 42 x 59	NPN	infrared 850 nm	400 x 300 mm	20 Hz	1 m/s	24 VDC ± 10 %	< 300 mA	O2D225	\$978.00
80 x 42 x 53.5	NPN	infrared 850 nm	640 x 480 mm	20 Hz	1 m/s	24 VDC ± 10 %	< 300 mA	O2D227	\$978.00
80 x 42 x 53.5	NPN	infrared 850 nm	1320 x 945 mm	20 Hz	1 m/s	24 VDC ± 10 %	< 300 mA	O2D229	\$978.00

### **Accessories**

Туре	Description	Part No.	List Price (1-pc.)
-15	Mounting Set, 100 mm rod	U60042	\$45.00
	Mounting Set, 100 mm rod with rail mount cube	U60043	\$51.00
_	Protective plastic cover	E21166	\$102.00
	Plastic lens for diffusing light	E21165	\$119.00
	Protective glass cover	E21168	\$102.00
10	Ethernet cable, 2 m, M12 D-coded / RJ45, cross-link	E11898	\$45.00
	Ethernet cable, 5 m, M12 D-coded / RJ45, cross-link	E18422	\$54.00
	Ethernet cable, 10 m, M12 D-coded / RJ45, cross-link	E18423	\$69.00

### **Cordsets**

Туре	Description	Part No.	List Price (1-pc.)
	M12 Micro DC (8-pin) 2 m, PUR	E11950	\$29.00
4	M12 Micro DC (8-pin) 5 m, PUR	E11807	\$36.00
	M12 Micro DC (8-pin) 10 m, PUR	E11311	\$66.00
	M12 Micro DC (8-pin) 2 m, PUR	E11231	\$29.00
	M12 Micro DC (8-pin) 5 m, PUR	E11232	\$36.00
	M12 Micro DC (8-pin) 10 m, PUR	E11806	\$65.00

See pages 140 - 141 for illumination.

### **Technical Specs**

Maximum load current: Supply current: Detection rate:

Maximum motion speed: Lighting:

Operating voltage: Operating temperature: Protection rating:

Material:

Trigger mode:

100 mA (per switching output) < 300 mÅ

20 Hz 1 m/s

infrared 850 nm 24 VDC  $\pm$  10 % 14...140 °F (-10...60 °C)

IP67

Housing: die-cast zinc Front pane: glass

LED window: polycarbonate

External 24 V, PNP, NPN, continuous, TCP/IP

Parameter setting / process interface: Ethernet 10 Base-T, Ethernet TCP, Ethernet IP













Temperature



AS-i



Safety













Flow

Level













144 - 155

208 - 225

240 - 251

264 - 277







- Ideal for inspection and error-proofing applications with irregularly shaped objects
- Reliable inspection testing throughout the production process
- CMOS image element and powerful digital signal processor
- Robust housing for use in industrial environments
- Easy application Setup Wizard offers step-by-step instruction with advanced functionality

### efector dualis Pixel Counter



ifm's O2V Series efector dualis Pixel Counter sensor solves a variety of inspection and error-proofing applications throughout the manufacturing process. The compact CMOS vision sensor provides reliable performance in production control. The Pixel Counter analyzes the area of an object by counting the pixels and can identify objects that vary in shape, size or shade.

The O2V Series Pixel Counter includes an image sensor, evaluation electronics and integrated lighting in a die-cast metal housing that withstands harsh industrial

environments. Objects are reliably detected and precisely evaluated with the sensor's fast image capture and powerful algorithms. The sensor's pushbutton setup and 4-digit numeric display indicates the sensor's output.

An on-board lighting element illuminates the object and provides the correct amount of image brightness at various ranges. An easily accessible focus tool quickly defines images. The sensor features an easy-to-follow Setup Wizard that guides the user for quick setup and supports Allen-Bradley's Ethernet IP and standard Ethernet TCP products.

### Additional application examples



Black seat frame



Silver seat frame

The goal is to separate a black seat frame from a silver seat frame. A standard contrast sensor would solve this application, but typically lacks the sensing range required to detect the seat frame.

The Pixel Counter can be used for simple contrast applications when extra distance is needed and can easily detect the silver seat frame in this application.



Correct molding

A piece of metal is inserted in a rubber mold, and it is imperative that the area is covered smoothly. In this case, while in the molding process, an inconsistent shape formed around the insert.

The molding process can leave an inconsistent shape around the insert. The Pixel Counter inspects for a low level of bright pixels, detecting an incorrect molding.

Incorrect molding

Photoelectrics/ 2D/3D Cvlinder / valve Distance / Encoders / Company 🔕 IO-l ink Inductive Capacitive Ultrasonic lasers/fiber optics Application specific Speed monitors inspection 22 - 55 56 - 61 72 - 111 118 - 119 120 - 127 128 - 143







DC • efecto	OC • efector dualis Pixel Counter								
Туре	Maximum Field of View Size [mm]	Type of Light LED	Detection Rate [Hz]	Motion Speed (Maximum) [m/s]	Process Interface	Transistor Outputs (up to 5)	Part No.	List Price (1-pc.)	
8-pin · M12	connector								
	400 x 300	White	20	1	Ethernet TCP / Ethernet IP	PNP	O2V104	\$978.00	
	400 x 300	White	20	1	Ethernet TCP / Ethernet IP	NPN	O2V105	\$978.00	
	400 x 300	Infrared	20	1	Ethernet TCP / Ethernet IP	PNP	O2V124	\$978.00	
400	400 x 300	Infrared	20	1	Ethernet TCP / Ethernet IP	NPN	O2V125	\$978.00	
	640 x 480	White	20	1	Ethernet TCP / Ethernet IP	PNP	O2V100	\$978.00	
	640 x 480	White	20	1	Ethernet TCP / Ethernet IP	NPN	O2V101	\$978.00	
	640 x 480	Infrared	20	1	Ethernet TCP / Ethernet IP	PNP	O2V120	\$978.00	
	640 x 480	Infrared	20	1	Ethernet TCP / Ethernet IP	NPN	O2V121	\$978.00	
	1320 x 945	White	20	1	Ethernet TCP / Ethernet IP	PNP	O2V102	\$978.00	
	1320 x 945	White	20	1	Ethernet TCP / Ethernet IP	NPN	O2V103	\$978.00	
	1320 x 945	Infrared	20	1	Ethernet TCP / Ethernet IP	PNP	O2V122	\$978.00	
	1320 x 945	Infrared	20	1	Ethernet TCP / Ethernet IP	NPN	O2V123	\$978.00	

### **Accessories**

Туре	Description	Part No.	List Price (1-pc.)
-16	Mounting Set, 100 mm rod	U60042	\$45.00
100	Mounting Set, 100 mm rod with rail mount cube	U60043	\$51.00
	Protective plastic cover	E21166	\$102.00
	Plastic lens for diffusing light	E21165	\$119.00
	Protective glass cover	E21168	\$102.00
	Ethernet cable, 2 m, M12 D-coded / RJ45, cross-link	E11898	\$45.00
39 69	Ethernet cable, 5 m, M12 D-coded / RJ45, cross-link	E18422	\$54.00
	Ethernet cable, 10 m, M12 D-coded / RJ45, cross-link	E18423	\$69.00

### Cordsets

Туре	Description	Part No.	List Price (1-pc.)
	M12 Micro DC (8-pin) 2 m, PUR	E11950	\$29.00
	M12 Micro DC (8-pin) 5 m, PUR	E11807	\$36.00
	M12 Micro DC (8-pin) 10 m, PUR	E11311	\$66.00
	M12 Micro DC (8-pin) 2 m, PUR	E11231	\$29.00
	M12 Micro DC (8-pin) 5 m, PUR	E11232	\$36.00
	M12 Micro DC (8-pin) 10 m, PUR	E11806	\$65.00

### **Technical Specs**

Maximum load current: 100 mA (per switching output) Supply current: < 300 mÅ

20 Hz Detection rate: Maximum motion speed: 1 m/s infrared 850 nm Lighting:

Operating voltage: 24 VDC  $\pm$  10 % Operating temperature: 14...140 °F (-10...60 °C)

Protection rating: IP67 Material: Housing: die-cast zinc

Front pane: glass LED window: polycarbonate

External 24 V, PNP, NPN, continuous, TCP/IP Trigger mode: Parameter setting /

process interface: Ethernet 10 Base-T, Ethernet TCP, Ethernet IP

See pages 140 - 141 for illumination.







Pressure



Flow





Temperature







Safety

systems



RF identification





Diagnostic



Power



144 - 155

156 - 175

176 - 191

192 - 207

Level

208 - 225

226 - 239

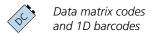
AS-i

240 - 251

264 - 277

137







- Robust design and compact metal housing provide long life and reliability in industrial environments
- CMOS image sensor and digital signal processor with no moving parts for durability
- Reliably reads dot-peened, laser-etched and printed data matrix codes as well as printed bar codes
- Configurable four-quadrant lighting improves readability, reduces glare and the need for external lighting
- Easy application Setup Wizard guides you step-by-step with advanced functionality for demanding applications

### Reliable identification of data matrix and 1D codes



The ifm Multi-Code Reader is designed to read 2D data matrix codes and 1D bar codes in high speed industrial automation applications.

The versatile Multi-Code Reader can identify, verify and qualify most marking methods including dot-peened, laser-etched and printed data matrix codes as well as printed barcodes.

The Multi-Code Reader features a maximum speed of 7 meters/second. The unit reads three types of 2D codes: ECC200, PDF-417 and QR as well as 26 styles of printed barcodes.

### Challenge (1D Barcode)



Traditional barcode readers can only read the 1D code in horizontal or vertical positions.

### ifm Solution (1D Barcode)



ifm's camera based Multicode Readers can read 1D barcodes in multiple orientations.

#### A better alternative from ifm

Features	ifm
Robust housing	✓
Reads both 2D and 1D codes	✓
CMOS image sensor	✓
Reads all marking methods	✓
Orientation independent	✓
Configurable quadrant lighting	✓
7 meters/second line speed	✓
Easy Setup Wizard	✓
Switching output for I/O	✓
Ethernet TCP/IP	✓
Price – 50% lower than current technologies	\$936

🔕 IO-l ink

Inductive



Capacitive



Cvlinder / valve



Photoelectrics/



Distance /

























Company

22 - 55

56 - 61

72 - 111

118 - 119 120 - 127

128 - 143

138





Dimensions (mm)	Lighting	Max. Field of View Size	Readings	Max. Motion Speed	Process Interface	Operating Voltage	Supply Current	Part No.	List Price (1-pc.)
CMOS image s	ensor, black	and white, VGA	resolution	640 x 480					
80 x 42 x 53.5	Visible red	68 x 48 mm	20 Hz	7 m/s	Ethernet TCP/IP, EtherNet/IP, RS-232	24 VDC ± 10 %	300 mA	O2I300	\$959.00
80 x 42 x 53.5	Visible red	132 x 94 mm	20 Hz	7 m/s	Ethernet TCP/IP, EtherNet/IP, RS-232	24 VDC ± 10 %	300 mA	O2I302	\$959.00
80 x 42 x 59	Visible red	400 x 300 mm	20 Hz	7 m/s	Ethernet TCP/IP, EtherNet/IP, RS-232	24 VDC ± 10 %	300 mA	O2I304	\$959.00
80 x 42 x 53.5	Infrared	68 x 48 mm	20 Hz	7 m/s	Ethernet TCP/IP, EtherNet/IP, RS-232	24 VDC ± 10 %	300 mA	O2I301	\$959.00
80 x 42 x 53.5	Infrared	132 x 94 mm	20 Hz	7 m/s	Ethernet TCP/IP, EtherNet/IP, RS-232	24 VDC ± 10 %	300 mA	O2I303	\$959.00
80 x 42 x 59	Infrared	400 x 300 mm	20 Hz	7 m/s	Ethernet TCP/IP, EtherNet/IP, RS-232	24 VDC ± 10 %	300 mA	O2I305	\$959.00

### **Accessories**

Туре	Description	Part No.	List Price (1-pc.)
-16	Mounting Set, 100 mm rod	U60042	\$45.00
	Mounting Set, 100 mm rod with rail mount cube	U60043	\$51.00
	Plastic lens for diffusing light	E21165	\$119.00
	Plastic protective lens for food and beverage applications	E21166	\$102.00
	Glass protective lens	E21168	\$102.00

See pages 140 - 141 for illumination.

### **Cordsets**

Туре	Description	Part No.	List Price (1-pc.)
	M12 Micro DC (8-pin) 2 m, PUR	E11950	\$29.00
	M12 Micro DC (8-pin) 5 m, PUR	E11807	\$36.00
	M12 Micro DC (8-pin) 10 m, PUR	E11311	\$66.00
	M12 Micro DC (8-pin) 2 m, PUR	E11231	\$29.00
	M12 Micro DC (8-pin) 5 m, PUR	E11232	\$36.00
	M12 Micro DC (8-pin) 10 m, PUR	E11806	\$65.00
	Ethernet cable, 2 m, M12 D-coded / RJ45, cross-link	E11898	\$45.00
00 OF	Ethernet cable, 5 m, M12 D-coded / RJ45, cross-link	E18422	\$54.00
	Ethernet cable, 10 m, M12 D-coded / RJ45, cross-link	E18423	\$69.00



Can't find the right sensor for your application, call 800-441-8246 or visit www.ifm.com/us

### **Technical Specs**

Maximum load current: 100 mA (per switching output)

< 300 mA Supply current: ≤ 20 Hz Detection rate: Maximum motion speed: ≤ 7 m/s

Lighting: infrared 850 nm; visible red 625 nm

Operating voltage: 24 VDC ± 10 % Operating temperature: 14...122 °F (-10...50 °C)

Protection rating:

Material: Housing: die-cast zinc

Front pane: glass LED window: polycarbonate

Trigger mode: External 24 V, PNP, continuous, TCP/IP, Ethernet/IP Parameter setting / process interface: Ethernet 10 Base-T, Ethernet TCP, Ethernet IP



Class 2 laser







Pressure



Flow



Level



Temperature



AS-i



Safety





















RF identification








144 - 155

208 - 225

240 - 251

264 - 277





- Uniform and shadow-free illumination of the object
- Permanent or pulsed light operation with optional high intensity light
- White light, red light and infrared versions
- Compact design and robust housing
- Diffuser accessory available for "cloudy day" illumination to balance light source



**NEW!** ifm's vision sensors include an on-board lighting element that illuminates the object and provides the correct amount of image brightness at various ranges.

Some applications, however, may require additional lighting. For example, detecting specific surface characteristics, such as a dot-peened code, scratches or nicks may require high intensity light. In contour sensing, sometimes there is not enough contrast between the object and the background. Additional backlighting may help emphasize the target against the background.

ifm's high-quality LED illumination units provide uniform lighting to solve a large

variety of applications. Models are available with white, red and infrared light in spot light, back light, ring light, bar illumination and dark field illumination units.

An assortment of mounting kits are provided and make installation guick and easy.

### **Technical Specs**

Light source: LED
Operating voltage: 24 V DC
Ambient temperature: -10...55 °C
Housing material: aluminum
Lens material: glass

Trigger: 5...24 V, PNP

Protected against reverse polarity:
Short-circuit proof:

yes yes

Mounting: M4 screws Eye safety: IEC 62471







Type	Dimensions [mm]	Type of Light	Active lighting source size [Ø mm]	Current consumption [mA]	Angle of aperture	Protection	Connector	Part No.	List Price (1-pc.)
Spot light									
	31 x 42 x 54	red		180 / 90*		IP 65	M12	O2D909	\$358.00
Back light									
	33.4 x 66.5 x 9.2	infrared		50 / 25*		IP 65	0.15 m Pigtail 4-pin M12	O2D906	\$348.00
	81 x 103 x 9.8	infrared		200 / 100*		IP 65	0.15 m Pigtail 4-pin M12	O2D907	\$385.00
	133 x 156 x 9.8	infrared		450 / 250*		IP 65	0.15 m Pigtail 4-pin M12	O2D908	\$426.00
Ring light									
	Ø 122 × 20.5	red	Ø 106/Ø 66	800 / 1300*	60°	IP 65	0.3 m Pigtail 4-pin M12	O2D915	\$779.00
$(\bigcirc)$	Ø 122 × 20.5	infrared	Ø 106/Ø 66	800 / 1400*	50°	IP 65	0.3 m Pigtail 4-pin M12	O2D917	\$779.00
9	Ø 122 × 20.5	white	Ø 106/Ø 66	800 / 1200*	120°	IP 65	0.3 m Pigtail 4-pin M12	O2D919	\$779.0
ar illumina	ition								
	116 x 18 × 13	red	10 x 75	225 / 375*	60°	IP 65	0.3 m Pigtail 4-pin M12	O2D921	\$430.00
	200 x 18 x 13	red	10 x 150	460 / 700*	60°	IP 65	0.3 m Pigtail 4-pin M12	O2D924	\$538.00
	116 x 18 x 13	infrared	10 x 75	185 / 325*	50°	IP 65	0.3 m Pigtail 4-pin M12	O2D922	\$430.00
	200 x 18 x 13	infrared	10 x 150	415 / 640*	50°	IP 65	0.3 m Pigtail 4-pin M12	O2D925	\$538.00
	116 x 18 x 13	white	10 x 75	165 / 275*	120°	IP 65	0.3 m Pigtail 4-pin M12	O2D923	\$430.00
	200 x 18 x 13	white	10 x 150	265 / 475*	120°	IP 65	0.3 m Pigtail 4-pin M12	O2D926	\$538.00
Dark field il	lumination								
	155 x 130 x 9.8	red	Ø 90	400	-	IP 54	0.3 m Pigtail 4-pin M12	O2D920	\$592.00

<sup>\*</sup> current consumption at high light intensity

### Accessories

Туре	Description	Part No.	List Price (1-pc.)
	Diffuser for ring light	E2D202	\$203.00
	Mounting kit for ring light	E2D201	\$31.00
	Mounting kit for bar illumination unit	E2D114	\$47.00
11 (01)	Mounting kit for dark field illumination	E2D115	\$37.00

### Cordsets

	2 Micro DC (4-pin) 2 m, PUR	EVC001	\$11.00
M <sup>2</sup>			
Water Committee of the	2 Micro DC (4-pin) 5 m, PUR	EVC002	\$15.00
M1	2 Micro DC (4-pin) 10 m, PUR	EVC003	\$19.00
M1	2 Micro DC (4-pin) 2 m, PUR	EVC004	\$11.00
M1	2 Micro DC (4-pin) 5 m, PUR	EVC005	\$15.00
M1	2 Micro DC (4-pin) 10 m, PUR	EVC006	\$19.00

Safety products	



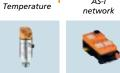


Flow



Level





AS-i



Safety systems







Power



Cordset

144 - 155

156 - 175

208 - 225

226 - 239

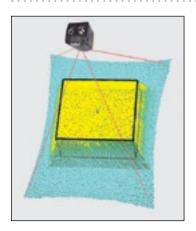
240 - 251

264 - 277





- Robust industrial O3D Smart Sensor Application Assistant adds 3rd dimension to machines
- Includes two on-board applications: case completeness and box dimensioning
- Objective lens housing protected behind Corning Gorilla glass defines large field of view
- 4 IR LEDs illuminate large field of view over the 0.3 to 5 meter range protected behind Corning Gorilla glass
- M12 Ethernet connection for parameterization and communication output data via industrial Ethernet networks (TCP/IP & ProfiNet)



**NEW!** Today's manufacturing and logistics environments are becoming more and more automated to meet customer demand. The tools being used, whether it be robots or machines, have to become faster and more flexible to maintain throughput. This requires them to "see" more. 2D is not enough. They must be able to perceive their environment the same as we do... in 3D.

ifm's revolutionary O3D Smart Sensor for industrial automation enables automated machines to perceive their environment in 3D with human-like vision.

### Innovative pmd imager

ifm's patented pmd time-of-flight imager provides 176 x 132 pixel array to quickly and accurately measure the distance of 23,232 points within its field of view. The

distance to each pixel is calculated by comparing the phase shift of send and returned infrared light. Every measurement is collected simultaneously and made immediately available as a fully calibrated 3D point cloud, which can be sent to a PC or controller via Ethernet.

The technology also features a patented suppression of background illumination technology making it immune to changing lighting conditions in the application environment.

### **Application Assistant adds third dimension!**

The O3D Smart Sensor - your Application Assistant - adds a third dimension of sight to packaging and material handling machines. The Smart Sensor has four pre-built applications on board: case completeness, box dimensioning, palletizing / de-palletizing and level. The opportunities are endless.

An outstanding price/performance value, ifm's O3D Sensor can be applied in most areas throughout the plant!



To learn more, visit: www.ifm.com/us/O3DSmartSensor

Photoelectrics/ 2D/3D Cvlinder / valve Distance / Encoders / Company 🖎 IO-l ink Inductive Capacitive Ultrasonic Application specific lasers/fiber optics Speed monitors inspection 22 - 55 56 - 61 72 - 111 118 - 119 120 - 127 128 - 143





Dimensions	Operating Distance (mm)	Angle of Aperture	Max. Field of View (mm)	Weight (kg)	Part No.	List Price (1-pc.)
	300 10,000	40° x 30°	2,610 x 3,470	0.745	O3D300	\$1,351.00
137 x 75 x 95 -	300 8,000	60° x 45°	3,750 x 5,000	0.736	O3D302	\$1,351.00
137 X 73 X 93 =	300 8,000	60° x 45°	3,750 x 5,000	1.146	O3D312	\$1,460.00
	300 10,000	40° x 30°	2,610 x 3,470	1.225	O3D310	\$1,460.00

### **Accessories**

Туре	Description	Part No.	List Price (1-pc.)
T	Mounting set for rod mounting Ø 14 mm	E3D301	\$60.00

### **Cordsets**

Туре	Description	Part No.	List Price (1-pc.)
	M12 Micro DC (8-pin) 2 m, PUR	E11231	\$29.00
•	M12 Micro DC (8-pin) 5 m, PUR	E11232	\$36.00
	M12 Micro DC (8-pin) 2 m, PUR	E11950	\$29.00
	M12 Micro DC (8-pin) 5 m, PUR	E11807	\$36.00
11	Ethernet cable, 2 m, M12 D-coded / RJ45, cross-link	E11898	\$45.00
	Ethernet cable, 5 m, M12 D-coded / RJ45, cross-link	E18422	\$54.00
	Ethernet cable, 10 m, M12 D-coded / RJ45, cross-link	E18423	\$69.00

# **Technical Specs**

Protection rating:

Maximum load current:

Current consumption: < 2400 peak current pulsed; typ. mean value 420; max.

mean value 1600 mA

Image repetition rate: ≤ 25 Hz

Lighting: infrared LED 850 nm; invisible radiation of light-emitting diodes

Operating voltage: 20.4... 28.8 DC; to EN 61131-2 Operating temperature: 14...122 °F (-10...50 °C)

O3D300 and O3D302 IP65, IP67,

O3D310 and O3D312 IP65, IP67 and IP69K

Lens window: corning gorilla glass Material:

Housing: O3D300 and O3D302 diecast aluminum

O3D310 and O3D312 stainless steel

Parameter setting / process interface: Ethernet TCP, Ethernet IP: 10BaseT / 100Base-TX











Flow



Level





AS-i



Safety



RF identification



Diagnostic





144 - 155

156 - 175

208 - 225

226 - 239

240 - 251

Power

264 - 277



- Fail-safe inductive sensors do not require a special key or coded magnet for a target, reducing installation time and alignment issues
- High tolerance to misalignment and nuisance tripping
- Multi-function safety relay compatible with industry-standard safety devices
- Self-monitoring circuit verifies that the sensor is functioning correctly
- Rated up to SIL 2 or SIL 3 according to IEC 61508

# Non-contact, fail-safe inductive sensors for safety applications



ifm's non-contact fail-safe sensors incorporate inductive technology that detects standard metal target material such as stainless or mild steel. Coded magnets or mechanical keys are not required as targets, greatly reducing installation time and avoiding misalignment issues and nuisance tripping. The sensors continuously monitor the sensing window for target position and dwell time.

ifm's non-contact fail-safe sensors may be used with any standard safety relay, safety PLC and bus system.

### Fail-Safe Sensors for Series Connection (Gx5 Series)

Up to 10 non-contact, fail-safe sensors can be connected in a series with the ifm clocked input versions. Ideal for monitoring multiple stations, such as robotics cells, the fail-safe sensors will provide an output if one point along the chain is stopped. Using ifm's quick disconnect T-piece connectors, wiring is greatly reduced and simplified.

Single connection Safety relay Safety sensor



# Series connection (up to 10 sensors)



### ifm's fail-safe sensors are a better alternative



Challenge: 2-piece interlocking mechanical switch is prone to misalignment and time-consuming setup.



ifm solution: Setup is fast. ifm inductive non-contact fail-safe sensors do not require coded magnets or keys.



ifm's safety relays are ideal for connecting electronic and mechanical fail-safe sensors / switches and for use as two-hand control.

Company

(A) IO-I ink

Inductive

Capacitive

lasers/fiber optics Application specific

Cvlinder/valve

72 - 111

Photoelectrics/



Distance /

Ultrasonic

Speed monitors

2D/3D Encoders / inspection





22 - 55



56 - 61







112 - 117



118 - 119





120 - 127

144





Housing	Dimensions [mm]	Enable Zone [mm]	Approval	Response Time on Removal	Response Time on Approach	Protection Rating	Housing Material	Part No.	List Price (1-pc.)
Non-conta	Non-contact, fail-safe inductive sensors for safety applications • 2 x PNP output (OSSD)								
	M12 x 70	0.54 nf	SIL 2, PL d	≤ 1 ms	≤ 1 ms	IP67	316 S.S., PBT	GF711S	\$176.00
	M18 x 71	15 f	SIL 2, PL d	≤ 1 ms	≤ 1 ms	IP67	Plated brass, PBT	GG712S	\$181.00
	M18 x 71	18 nf	SIL 2, PL d	≤ 1 ms	≤ 1 ms	IP67	316 S.S., PBT	GG711S	\$181.00
	M30 x 70	110 f	SIL 2, PL d	≤ 10 ms	≤ 1 ms	IP67	Plated brass / PBT	GI712S	\$192.00
	M30 x 70	115 nf	SIL 2, PL d	≤ 10 ms	≤ 1 ms	IP67	316 S.S., PBT	GI711S	\$188.00
	M30 x 80	612 nf	SIL 3, PL e	< 50 ms	< 200 ms	IP69K	316 S.S., PBT	GI701S	\$188.00
	40 x 40 x 66	1015 nf	SIL 3, PL e	< 50 ms	< 200 ms	IP67	PPE, diecast zinc	GM701S	\$236.00
	40 x 40 x 66	420 nf	SIL 3, PL e	< 50 ms	< 200 ms	IP67	PPE, diecast zinc	GM705S	\$236.00

# Fail-Safe sensors for series connection\* – for connection to ifm safety relays or Safety at Work

	M18 x 91	14 f	SIL 3, PL e	< 20 ms	< 200 ms	IP69K	Plated brass, PBT	GG507S	\$236.00
4.	M18 x 91	36 nf	SIL 3, PL e	< 20 ms	< 200 ms	IP69K	316 S.S., PBT	GG505S	\$236.00
	M30 x 80	612 nf	SIL 3, PL e	< 20 ms	< 200 ms	IP69K	316 S.S. / PEEK	GI505S	\$236.00
A THE	40 x 40 x 66	1015 nf	SIL 3, PL e	< 20 ms	< 200 ms	IP67	PPE, diecast zinc	GM504S	\$229.00
	40 x 40 x 66	1020 nf	SIL 3, PL e	< 20 ms	< 200 ms	IP67	PPE, diecast zinc	GM505S	\$236.00

<sup>\*</sup> Requires safety splitter E11569 for series connection.

### **Accessories**

Туре	Safety Outputs	Non-safe Outputs	Part No.	List Price
	2 x relay (N.O.)	1 x PNP	G1501S	\$181.00
	2 x PNP	1 x PNP	G1503S	\$165.00
	3 x relay (N.O.) 2 x relay (N.O.) with time delay	1 x relay (N.O.) 1 x relay (N.C.) 1 x PNP with time delay	G1502S	\$292.00
0.0	AS-i ClassicLine	module for Gx7 Series	AC507S	\$272 .00
₩.		ety splitter n for M12 patchcords)	E11569	\$26.00

### Cordsets

Туре	Description	Part No.	List Price (1-pc.)
	M12 Micro DC (4-pin) 2 m, PUR	EVC001	\$11.00
	M12 Micro DC (4-pin) 5 m, PUR	EVC002	\$15.00
	M12 Micro DC (4-pin) 2 m, PUR	EVC004	\$11.00
9	M12 Micro DC (4-pin) 5 m, PUR	EVC005	\$15.00

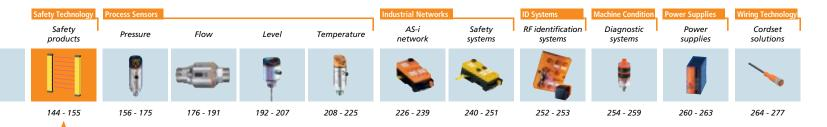


Want to learn more about safety approvals, visit www.ifm.com/us

### **Technical Specs**

Operating voltage: 19.2...30 VDC Number of wires: 4-wire Connector: M12

Operating temperature: -13...158 °F (-25...70 °C)






- Light curtains designed for finger protection 14 mm resolution
- Compact 28 x 30 mm housing profile for less intrusive mounting
- Up to 6 meter sensing range with no software required
- Light curtains offer protected heights of 160 mm to 1810 mm in intervals of 150 mm
- You don't have to compromise the safety level of your machine because of cost... competitive list prices set a new benchmark for value!

# Safety light curtains help to protect plant personnel



ifm's Type 4 safety light curtains provide an optical solution for protecting plant personnel in unsafe work areas. ifm Type 4 light curtains provide continuous protection, tighter effective aperture range, redundant circuitry and the highest maximum achievable safety level requirements.



#### Why choose ifm for your safety products?

- ifm has taken the complexity out of selecting light curtains by offering only Type 4 light curtains.
- Not only does ifm provide the maximum achievable safety for a light curtain, ifm also offers the optimal resolution models for finger, hand and body protection applications.
- ifm's pricing enables Type 4 light curtains to be used in all applications.
- Fewer variations that cover a broad range of applications allows for standardizing on a smaller number of light curtain models.
- ifm has stock available for immediate delivery.

ifm safety light curtains provide a multiple beam array of infrared light in front of a hazardous area. If any of the beams are blocked by a **finger** in the sensing field, the light curtain sends a signal to the machine to place it in a safe state.



#### Woodworking Power Saws

Operators are denied access to power saws any time the saws are in motion. Finger protection safety light curtains allow operators to work in close proximity to power saws without risk of injury.



#### Machine tool Hydraulic presses

Presses require large amounts of force and pose a serious safety hazard. ifm safety light curtains will halt the press if an operator gets near the dangerous area.



Assembly automation SMT (Surface Mount Technology) machine Light curtains help protect an operator from the hazards associated with material

positioning such as mechanical power presses. 2D/3D Encoders / Speed monitors inspection



Company



🔕 IO-l ink



Inductive



Capacitive



Cvlinder / valve



Photoelectrics/



Distance /







22 - 55

56 - 61

72 - 111

118 - 119

Ultrasonic

120 - 127



## Type 4 light curtains for finger protection

Туре	Resolution (mm)	Protected Area Height (mm)	Protected Area Width (m)	Part No.	List Price
	14	160	6	OY001S	\$903.00
	14	310	6	OY002S	\$1,128.00
	14	460	6	OY003S	\$1,352.00
	14	610	6	OY004S	\$1,579.00
	14	760	6	OY005S	\$1,807.00
	14	910	6	OY006S	\$2,034.00
	14	1060	6	OY007S	\$2,265.00
	14	1210	6	OY008S	\$2,499.00
	14	1360	6	OY009S	\$2,723.00
<b>T</b>	14	1510	6	OY010S	\$3,118.00
	14	1810	6	OY011S	\$3,738.00

# **Optional Accessories**

Туре	Description	Part No.	List Price
OL.	Rotatable brackets ± 7°, set of 4 (for light curtains ≤ 1060 mm)	EY3004	\$40.00
	Rotatable brackets ± 7°, set of 6 (for light curtains ≥ 1210 mm)	EY3005	\$55.00
2	Clamping bracket ± 6°, set of 4	EY3013	\$45.00
Total P.	Rotatable bracket ± 90°, set of 4	EY3011	\$83.00
	Vibration damper for mounting, set of 4 pieces.	EY3001	\$41.00
4	Vibration damper for mounting, set of 6 pieces.	EY3002	\$64.00
	Laser alignment tool	EY3099	\$261.00

### Additional accessories see page 151.

### M12 Micro DC cordsets for transmitters

Туре	Description	No.	Price
	5 m, 5-pin, PUR	EVC071	\$19.00
6	10 m, 5-pin, PUR	EVC072	\$25.00
02	5 m, 5-pin, PUR	EVC074	\$19.00
	10 m, 5-pin, PUR	EVC075	\$25.00

Lict

### M12 Micro DC cordsets for receivers

	5 m, 8-pin, PUR	E12166	\$54.00
000	10 m, 8-pin, PUR	E12167	\$69.00
	5 m, 8-pin, PUR	E12168	\$54.00
	10 m, 8-pin, PUR	E12169	\$69.00

### Safety relays

Safety Outputs	Non-safe Outputs	Part No.	List Price
2 x relay (N.O.)	1 x PNP	G1501S	\$181.00
2 x PNP	1 x PNP	G1503S	\$165.00
3 x relay (N.O.) 2 x relay (N.O.) with time delay	1 x relay (N.O.) 1 x relay (N.C.) 1 x PNP with time delay	G1502S	\$292.00
	Outputs  2 x relay (N.O.)  2 x PNP  3 x relay (N.O.)  2 x relay (N.O.)	Outputs         Outputs           2 x relay (N.O.)         1 x PNP           2 x PNP         1 x PNP           3 x relay (N.O.)         1 x relay (N.O.)           2 x relay (N.O.)         1 x relay (N.O.)           3 x relay (N.O.)         1 x relay (N.O.)           1 x relay (N.O.)         1 x PNP with	Outputs         Outputs         No.           2 x relay (N.O.)         1 x PNP         G1501S           2 x PNP         1 x PNP         G1503S           3 x relay (N.O.)         1 x relay (N.O.)         1 x relay (N.O.)           2 x relay (N.O.)         1 x relay (N.O.)         1 x relay (N.O.)           2 x relay (N.O.)         1 x relay (N.O.)         1 x PNP with



The following pages include additional safety light curtain options.

### **Technical Specs**

Operating voltage: 19.2...28.8 VDC Current rating: 2 x 400 mA

Transmitter 42 mA, Receiver 83 mA Current consumption:

Safety outputs (OSSDs): 2 x PNP

Operating temperature: 14...131 °F (-10...55 °C)

Protection: IP67

Dimensions (W x D): 28 x 30 mm Connection: M12, Transmitter: 5-pin, Receiver: 8-pin

Max. cable length: 100 m

Safety category: Type 4 (IEC 61496-1) SIL 3 (IEC 61508)

SILcl 3 (IEC 62061) PL d / PL e (EN ISO 13849-1)

# Simple and comprehensive website Data sheets, application examples, software downloads, virtual product demos... just one click away. Place orders, tech support 800-441-8246 Visit our product catalog www.ifm.com/us **Shop for products online** Easy ordering via eShop









Flow



Level



Temperature



AS-i



Safety

systems



RF identification





Diagnostic



Power

supplies



Cordset

156 - 175

208 - 225

240 - 251

264 - 277




- Light curtains designed for hand protection 30 mm resolution
- Highest level of safety protection without increasing cost Type 4 curtains at a Type 2 price
- Up to 12 meter sensing range with no software required
- Light curtains offer protected heights of 160 mm to 1810 mm in intervals of 150 mm
- You don't have to compromise the safety level of your machine because of cost... competitive list prices set a new benchmark for value!

# Safety light curtains help to protect plant personnel



ifm's Type 4 safety light curtains provide an optical solution for protecting plant personnel in unsafe work areas. ifm Type 4 light curtains provide continuous protection, tighter effective aperture range, redundant circuitry and the highest maximum achievable safety level requirements.



#### Why choose ifm for your safety products?

- ifm has taken the complexity out of selecting light curtains by offering only Type 4 light curtains.
- Not only does ifm provide the maximum achievable safety for a light curtain, ifm also offers the optimal resolution models for finger, hand and body protection applications.
- ifm's pricing enables Type 4 light curtains to be used in all applications.
- Fewer variations that cover a broad range of applications allows for standardizing on a smaller number of light curtain models.
- ifm has stock available for immediate delivery.

ifm safety light curtains provide a multiple beam array of infrared light in front of a hazardous area. If any of the beams are blocked by a **hand** in the sensing field, the light curtain sends a signal to the machine to place it in a safe state.



#### Vertical automated storage systems

If the operator reaches into the carousel prematurely or accidentally, ifm light curtains will stop the carousel from rotating to prevent injury.



### Carton erecting

Carton machines can jam during the erecting process. Once the operator breaks the protective area of the safety light curtain, the machine stops to allow the operator to clear the jam.



#### Semi-automated assembly station

Line workers reach into a press to remove the assembly. The press is stopped when an operator reaches inside the machine and breaks the protective

field of the light curtain. When the operator has removed the assembly, the machine cycle is automatically restarted, and the light curtains resume operation.

Encoders /

Speed monitors





22 - 55

Inductive



56 - 61

Capacitive



Cvlinder / valve



lasers/fiber optics Application specific



Distance /



Ultrasonic







2D/3D

inspection

120 - 127



🔕 IO-l ink





72 - 111

Photoelectrics/







## Type 4 light curtains for hand protection

Туре	Resolution (mm)	Protected Area Height (mm)	Protected Area Width (m)	Part No.	List Price
	30	160	12	OY041S	\$746.00
_	30	310	12	OY042S	\$898.00
	30	460	12	OY043S	\$1,027.00
	30	610	12	OY044S	\$1,176.00
	30	760	12	OY045S	\$1,318.00
	30	910	12	OY046S	\$1,460.00
	30	1060	12	OY047S	\$1,607.00
	30	1210	12	OY048S	\$1,783.00
	30	1360	12	OY049S	\$1,888.00
7	30	1510	12	OY050S	\$2,155.00
	30	1810	12	OY454S	\$2,500.00

### **Optional Accessories**

Туре	Description	Part No.	List Price
	Rotatable brackets ± 7°, set of 4 (for light curtains ≤ 1060 mm)	EY3004	\$40.00
	Rotatable brackets ± 7°, set of 6 (for light curtains ≥ 1210 mm)	EY3005	\$55.00
2	Clamping bracket ± 6°, set of 4	EY3013	\$45.00
THE PARTY OF	Rotatable bracket ± 90°, set of 4	EY3011	\$83.00
4	Vibration damper for mounting, set of 4 pieces.	EY3001	\$41.00
4	Vibration damper for mounting, set of 6 pieces.	EY3002	\$64.00
	Laser alignment tool	EY3099	\$261.00

#### Additional accessories see page 151.

### **Technical Specs**

Operating voltage: 19.2...28.8 VDC Current rating: 2 x 400 mA

Current consumption: Transmitter 42 mA, Receiver 83 mA

Safety outputs (OSSDs): 2 x PNP

Operating temperature: 14...131 °F (-10...55 °C)

Protection: IP67 Dimensions (W x D): 28 x 30 mm

M12, Transmitter: 5-pin, Receiver: 8-pin Connection:

Max. cable length:

Type 4 (IEC 61496-1) SIL 3 (IEC 61508) Safety category:

SILcl 3 (IEC 62061) PL d / PL e (EN ISO 13849-1)

#### M12 Micro DC cordset for transmitter

Туре	Description	Part No.	List Price
	5 m, 5-pin, PUR	EVC071	\$19.00
<b>6</b>	10 m, 5-pin, PUR	EVC072	\$25.00
	5 m, 5-pin, PUR	EVC074	\$19.00
	10 m, 5-pin, PUR	EVC075	\$25.00

### M12 Micro DC cordset for receiver

5 m, 8-p	5 m, 8-pin, PUR		\$54.00
10 m, 8-	pin, PUR	E12167	\$69.00
5 m, 8-p	5 m, 8-pin, PUR		\$54.00
10 m, 8-	pin, PUR	E12169	\$69.00

# Safety relays

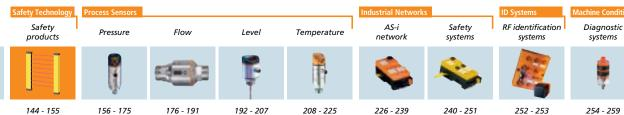
Type Safety Outputs		Non-safe Outputs	Part No.	List Price
	2 x relay (N.O.)	1 x PNP	G1501S	\$181.00
	2 x PNP	1 x PNP	G1503S	\$165.00
	3 x relay (N.O.) 2 x relay (N.O.) with time delay	1 x relay (N.O.) 1 x relay (N.C.) 1 x PNP with time delay	G1502S	\$292.00

### Floor stands for light curtains

Туре	Description	Part No.	List Price
	For safety light curtains ≤ 760 mm. Requires base unit EY2005.	EY2001	\$299.00
	For safety light curtains ≤ 1060 mm. Requires base unit EY2005.	EY2002	\$330.00
	For safety light curtains ≤ 1360 mm. Requires base unit EY2005.	EY2003	\$394.00
	For safety light curtains ≤ 1510 mm. Requires base unit EY2005.	EY2004	\$693.00
	Required spring base unit for floor mounting	EY2005	\$204.00



The following pages include additional safety light curtain options.





Power



Cordset

solutions




- Light curtains designed for body protection 300, 400 and 500 mm resolution
- Highest level of safety protection without increasing cost Type 4 curtains at a Type 2 price
- Up to 12 meter sensing range with no software required
- Light curtains for body protection offer protected heights of 500 mm to 900 mm in intervals of 150 mm
- You don't have to compromise the safety level of your machine because of cost... competitive list prices set a new benchmark for value!

# Safety light curtains help to protect plant personnel



ifm's Type 4 safety light curtains provide an optical solution for protecting plant personnel in unsafe work areas. ifm Type 4 light curtains provide continuous protection, tighter effective aperture range, redundant circuitry and the highest maximum achievable safety level requirements.



#### Why choose ifm for your safety products?

- ifm has taken the complexity out of selecting light curtains by offering only Type 4 light curtains.
- Not only does ifm provide the maximum achievable safety for a light curtain, ifm also offers the optimal resolution models for finger, hand and body protection applications.
- ifm's pricing enables Type 4 light curtains to be used in all applications.
- Fewer variations that cover a broad range of applications allows for standardizing on a smaller number of light curtain models.
- ifm has stock available for immediate delivery.

ifm safety light curtains for **body** protection prevent access to a machine by using light curtains and optional mirrors to define a hazardous area.



### Palletizer

A palletizer erects a pallet of kegs and places it on a conveyor. Muting sensors are tripped and the pallet is allowed to bypass the light curtain and leave the area. If an operator attempts to enter the palletizing area

from the opposite direction, the light curtain will detect his presence and cut power to the machine.



#### Perimeter guarding of palletizing area

Corner mirrors allow a single pair of safety light curtains to be used in perimeter guarding applications. Up to three corner mirrors may be used to "bend" the light into shapes that protect multiple

2D/3D

inspection

sides of the dangerous area. ifm light curtains enable a safe and economical way to replace expensive hard guarding.

Encoders /

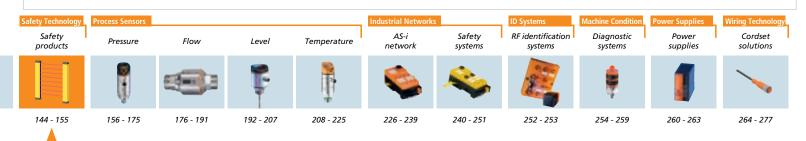
120 - 127

Cvlinder / valve Photoelectrics/ Distance / Company 🔕 IO-l ink Inductive Capacitive Ultrasonic lasers/fiber optics Application specific Speed monitors 22 - 55 56 - 61 72 - 111 118 - 119



Туре	Resolution (mm)	No. of Beams	Protected Area Height (mm)	Protected Area Width (m)	Part No.	List Price
	500 2 500		500	12	OY114S	\$679.00
	400	3	800	12	OY115S	\$786.00
I.	300	4	900	12	OY116S	\$917.00
ptior	nal Accesso	ories				
Туре		Descr	iption		Part No.	List Price
1	Clampii	ng bracke	et ± 6°, set of 4		EY3013	\$45.00
	Rotatab	le bracke	t ± 90°, set of 4	4	EY3011	\$83.00
يۈ	Vibratio set of 4		r for mounting,		EY3001	\$41.00
4	Vibratio set of 6		r for mounting,		EY3002	\$64.00
);•	Laser ali	ignment i	tool		EY3099	\$261.00
Туре	Length (mm)		solution (mm)	Beams	Part No.	List Price
ornei	r mirrors					
	715		610	2	EY1004	\$401.00
	1060		910	3	EY1006	\$498.00
	1230		1060	4	EY1007	\$549.00
loor s	tands wit	h integ	rated corn	er mirrors		
	For light of Requires I		vith 2 beams EY2005.		EY1011	\$492.00
1	For safety Requires I		tains with 3 and EY2005.	d 4 beams	EY1013	\$600.00
loor s	tands for	light c	urtains			
	For safety Requires I		EY2001	\$299.00		
	For safety Requires I		tains ≤ 1060 m EY2005.	m.	EY2002	\$330.00
40	Required	spring ba	se unit for flooi	r mounting	EY2005	\$204.00

M12 Mic	ro DC cordset	t for transmit	ter	
Туре	Desci	ription	Part No.	List Price
	5 m, 5-pin, PUR		EVC071	\$19.00
5	10 m, 5-pin, PU	IR	EVC072	\$25.00
	5 m, 5-pin, PUR		EVC074	\$19.00
	10 m, 5-pin, PU	IR	EVC075	\$25.00
M12 Mic	ro DC cordset	t for receiver		
	5 m, 8-pin, PUR		E12166	\$54.00
M	10 m, 8-pin, PU	R	E12167	\$69.00
	5 m, 8-pin, PUR		E12168	\$54.00
	10 m, 8-pin, PU	R	E12169	\$69.00
Safety re	elays			
Туре	Safety Outputs	Non-safe Outputs	Part No.	List Price
	2 x relay (N.O.)	1 x PNP	G1501S	\$181.00
	2 x PNP	1 x PNP	G1503S	\$165.00
	3 x relay (N.O.) 2 x relay (N.O.) with time delay	1 x relay (N.O.) 1 x relay (N.C.) 1 x PNP with time delay	G1502S	\$292.00
	For muting applications only 2 x relay (N.O.)	/ 1 x PNP	G2001S	\$504.00
	roltage: 19.2 ng: 2 x 4 ssumption: Trans uts (OSSDs): 2 x P emperature: 14 IP67 (W x D): 28 x : M12 length: 100 gory: Type	131 °F (-1055 ° 30 mm , Transmitter: 5-pi	C) n, Receiver: 8	8-pin 508)







- Multi-function safety relays are compatible with a variety of devices including switches, light curtains, e-stops and two-hand controls
- Connects e-stop buttons with cross-fault and optional simultaneous monitoring
- Two safety output versions available: relay or solid-state
- Solid-state auxiliary non-safety output provides feedback to PLC
- Meets requirements of Category 4 PL e and SIL 3 (IEC 61508)

# Multi-function safety relays reduce stock levels




ifm's multi-functional safety relays are compatible with industry standard safety devices. The versatile safety relays connect single or dual channel emergency stops, mechanical safety switches, transistor-based safety devices, light curtains, two-hand controls and ifm's non-contact safety sensors. All of these devices can be monitored with one relay. The benefit is a large reduction in stock levels that eliminates the need for different types of safety relays for various applications. Dual channel safety devices can be configured to monitor simultaneous logic and cross fault detection across the inputs.

# **Safety Relays for Series Connection**

Up to 10 non-contact, fail-safe sensors can be connected in a series with the ifm clocked input versions. Ideal for monitoring multiple stations, such as robotics cells, the fail-safe sensors will provide an output if the one point along chain is stopped. Using ifm's quick disconnect T-piece connectors, wiring is greatly reduced and simplified.

# Series connection (up to 10 sensors)



ifm's multi-functional safety relay is compatible with industry standard devices





🔕 IO-l ink Inductive

Capacitive

lasers/fiber optics Application specific

Cvlinder / valve







Ultrasonic

Encoders / Speed monitors



Company











Photoelectrics/



Distance /







22 - 55

56 - 61

72 - 111

118 - 119

120 - 127





Type Dimensions		Supply Voltage	Safety Outputs	Non-Safe Outputs	Part No.	List Price (1-pc.)	
Safety relay	'S						
	100 x 25 x 105 mm	19.230 V DC	2 x N.O. contacts	1 N.O. transistor output (PNP)	G1501S	\$181.00	
	100 x 25 x 105 mm	19.230 V DC	2 x N.O. transistor outputs (PNP)	1 N.O. transistor output (PNP)	G1503S	\$165.00	
	114 x 25 x 105 mm	19.230 V DC	2 x N.O. contacts with delay 3 x N.O. contacts	1 N.O. contact 1 N.C. contact 1 N.O. transistor (PNP)	G1502S	\$292.00	
Safety relay	s for Muting Applicatio	ns *					
	114 x 35 x 99 mm	19.228.8 V DC	2 x N.O. contacts	1 N.O. transistor (PNP)	G2001S	\$504.00	

<sup>\*</sup> Can be used with all ifm safety light curtains.



Can't find the right product for your application, call 800-441-8246 or visit www.ifm.com/us

# **Technical Specs**

Protection rating: IP20

Operating temperature: -13...131 °F (-25...55 °C)

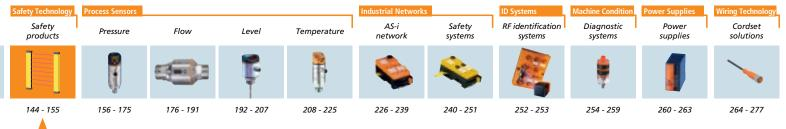
Housing material: PA

Contact rating: G1501S, G1502S: 6A, 250 V AC / 24 V DC

Maximum load current: G1503S: 100 mA per safe output

Approvals: 2008 Category 4 PL e, SIL 3 (IEC 61508), Type IIIc (EN 574)









- Safe standstill / underspeed and overspeed models are available
- Safe speed monitors use 2 standard sensors as pick-ups
- 2 safety outputs (contacts)
- Meets requirements of Category 4 PL e and SIL 3
- Low profile safety speed monitors use minimal cabinet space

# Speed monitors for safety applications


**NEW!** ifm offers speed monitors developed for safety applications. Models are available for standstill and overspeed applications. Both styles of speed monitors are suitable for rotational or linear movement and evaluate pulses received from standard PNP sensors.

The DA101S speed monitor is ideal for both standstill and underspeed safety applications. A common application for this monitor is to ensure access doors stay locked until tooling has stopped moving. When the target speed is below the switchpoint, the two OSSD outputs will open.

The DD110S and DD111S speed monitors have been developed for safety-related overspeed monitoring as used in carousels and centrifuges. The DD111S is specifically designed for the low rotational speed of wind turbines. Both units are easily configured via rotary switches. When the switchpoint is exceeded, the 2 OSSD outputs will open.



Speed monitor switch when critical rotational speeds are exceeded or not reached.







Dimensions	Adjustable Frequency Range			Part No.	List Price (1-pc.)
ed monitor – standstill					
105 x 25 x 100 mm	-	2 x N.O. contacts	1 fault output (PNP)	DA102S	\$393.00
ed monitor – underspeed	I				
114.5 x 22.5 x 108 mm	0.5990 Hz	2 x N.O. contacts	1 fault output (PNP) 1 diagnostic output (PNP)	DU110S	\$420.00
ed monitor – overspeed					
114.5 x 22.5 x 108 mm	0.5990 Hz	2 x N.O. contacts	1 fault output (PNP) 1 diagnostic output (PNP)	DD110S	\$452.00
114.5 x 22.5 x 108 mm	0.199.9 Hz	2 x N.O. contacts	1 fault output (PNP) 1 diagnostic output (PNP)	DD1115	\$443.00
	ed monitor – standstill  105 x 25 x 100 mm  ed monitor – underspeed  114.5 x 22.5 x 108 mm  ed monitor – overspeed  114.5 x 22.5 x 108 mm	ed monitor – standstill  105 x 25 x 100 mm –  ed monitor – underspeed  114.5 x 22.5 x 108 mm 0.5990 Hz  ed monitor – overspeed  114.5 x 22.5 x 108 mm 0.5990 Hz	ed monitor – standstill  105 x 25 x 100 mm  – 2 x N.O. contacts  ed monitor – underspeed  114.5 x 22.5 x 108 mm  0.5990 Hz  2 x N.O. contacts  ed monitor – overspeed	The property of the property o	Dimensions Frequency Range Outputs Outputs No.  2 x N.O. contacts 1 fault output (PNP) DA1025  2 x N.O. contacts 1 fault output (PNP) DA1025  2 x N.O. contacts 1 fault output (PNP) DU1105  2 x N.O. contacts 1 fault output (PNP) 1 diagnostic output (PNP) 1 diagnostic output (PNP) DD1105



Can't find the right sensor for your application, call 800-441-8246 or visit www.ifm.com/us/vision

# **Technical Specs**

	DA102S	DD110S, DD111S and DU110S
Operating voltage:	19.230 V DC	19.228.2 V DC
Current consumption:	≤ 200 mA	≤ 125 mA
Input frequency:	≤ 3500 Hz	≤ 2000 Hz
Power-on delay time:	≤ 6 s	≤ 3 S
Contact rating:	6 A	6 A
Operating temp:	-13131 °F (-2555 °C)	-40131 °F (-4055 °C)
Protection:	IP20	IP20
Approvals:	EN ISO 13849-1: Category 4 PL e IEC 61508: SIL 3	EN ISO 13849-1: Category 4 PL e IEC 61508: SIL 3



Safety Technology	<b>Process Sensors</b>				<b>Industrial Network</b>	S	ID Systems	<b>Machine Condition</b>	Power Supplies	Wiring Technology
Safety products	Pressure	Flow	Level	Temperature	AS-i network	Safety systems	RF identification systems	Diagnostic systems	Power supplies	Cordset solutions
			<b>F</b>	P		<b>&amp;</b>		•		
144 - 155	156 - 175	176 - 191	192 - 207	208 - 225	226 - 239	240 - 251	252 - 253	254 - 259	260 - 263	264 - 277





- Pressure switch with fully welded stainless steel measuring cell and housing
- Additional features such as plug-and-play replacement, real-time recipe changes and diagnostic feedback
- Two solutions: continuous transmission of process values via IO-Link and 2 switching outputs
- Compact design with 1/4" NPT connection
- High accuracy  $< \pm 0.5\%$  and repeatability  $< \pm 0.05\%$  of full range

# PV digital pressure sensor - one sensor, two solutions


**NEW!** The new PV pressure sensor features a thin-film stainless steel measuring cell with integrated process connection. This allows for a fully welded construction, which eliminates elastomer seals. The design delivers a compact sensor with high accuracy , excellent vibration resistance and IP67 / IP69K environmental protection for harsh environments. The sensor also comes with a laser etched label preventing deterioration of sensor information.

### For hydraulic and inert gas applications

The absence of an elastomer seal within the process connection makes the PV ideal for both hydraulic and inert gas applications without limitations. The all-stainless steel wetted parts eliminate chemical compatibility issues found in traditional elastomer seals and offers high over- and burst-pressure ratings.

The integrated IO-Link communication transmits the real process values (i.e. measurement in psi instead of mA) via a highly accurate digital signal. The pure digital communication eliminates analog to digital (A/D) conversion losses and external influences such as electronic noise. The IO-Link interface can also be used to configure sensor parameters, and transmit diagnostic information such as the pressure peak counter.









Measuring Range* (psi)	Factory Default PNP • N.O. Setpoint 1 / 2 (psi)	Overload Pressure (psi)	Burst Pressure (psi)	Part Size	Part No.	List Price (1-pc.)
2 x PNP / NPN • N.O.	/ N.C.					
05,800	1450 / 4350	14,500	24,655	1/4" NPT male	PV7600 🍣	\$145.00
03,625	906 / 2719	9,060	17,400	1/4" NPT male	PV7601 🗞	\$145.00
01,450	363 / 1088	3,625	14,500	1/4" NPT male	PV7602 🏵	\$145.00
0870	218 / 653	2,175	13,050	1/4" NPT male	PV7623 🗞	\$145.00
-14.5363	91 / 272	940	8700	1/4" NPT male	PV7603 🏵	\$145.00
-14.5145	36.3 / 108.8	360	4,350	1/4" NPT male	PV7604 <b>♦</b>	\$145.00

<sup>\*</sup> Measuring range is increased by 5% when using IO-Link. Refer to datasheet for details.

# **Optional Accessories**

Туре	Description	Part No.	List Price (1-pc.)
	LineRecorder Device, software for parameter setting (requires E30390 cable)	QA0011	\$110.00
0-10	USB IO-Link master cable for parameter setting	E30390	\$367.00
•	Memory plug to store sensor's parameters for easy upload without a computer	E30398	\$51.00

### **Cordsets**

Туре	Description	Part No.	List Price (1-pc.)
	M12 Micro DC (4-pin) 2 m, PUR	EVC001	\$11.00
O Comment	M12 Micro DC (4-pin) 5 m, PUR	EVC002	\$15.00
	M12 Micro DC (4-pin) 2 m, PUR	EVC004	\$11.00
3	M12 Micro DC (4-pin) 5 m, PUR	EVC005	\$15.00



Can't find the right sensor for your application, call 800-441-8246 or visit www.ifm.com/us

### **Technical Specs**

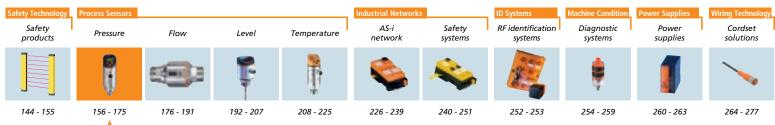
Supply voltage: 18...30 V DC Max. load: 100 mA

Medium temperature range: -40...194 °F (-40...90 °C) Accuracy:  $<\pm0.5$  % of full range Repeatability:  $<\pm0.05$  % of full range

Wetted parts: 303 stainless steel, 630 stainless steel

Protection: IP 67 / IP 69K









- Compact pressure switch for pneumatic applications
- 2-color, 4-digit alpha-numeric display for visual indication of operating status
- Additional features such as plug-and-play replacement, real-time recipe changes and diagnostic feedback
- Easy installation using integrated mounting holes and accessories
- Flexible outputs available: dual PNP, dual NPN, analog / PNP

# Compact pressure switch for applications in robotics and material handling



ifm's PQ Series pressure switches are designed for pneumatic applications in robotics and material handling. The switches precisely measure the full range of vacuum and pressure typical in these applications.

The PQ Series pressure switch family has been expanded to include versions with analog outputs that are also IO-Link enabled (i.e. part numbers PQ3809 and PQ3834).


The technology is based on a piezoresistive measuring element. The silicon measuring cell is unaffected by liquids (e.g. condensed water) and deposits that might occur in the system. The silicon measuring cell guarantees a high overload resistance as well as an accuracy of  $\pm$  0.5%.

Application parameters are established using two pushbuttons. The two-color, four-digit display provides system pressure which can be seen from long distances.

# **Various mounting options**



- Can be fixed to flat surfaces and profiles using the two M4 drill holes on the front.
- Can be fixed to a DIN rail using the robust DIN rail clip.
- Can be fixed to a pipe or air-duct plate.







Output	Measuring Range	Set Point Range	Reset Point Range	Fixed Analog Start Point	Fixed Analog End Point	Display Units Available	Port Size	Part No.	List Price (1-pc.)
2 x PNP, N.O./N.C.	-14.514.5 psi	-14.214.6 psi	-14.414.4 psi	_	_	bar, psi, kPa, inHg	G1/8 BSPP male	PQ7809	\$171.00
2 x PNP, N.O./N.C.	-14.5145 psi	-13145 psi	-14144 psi	-	-	bar, psi, kPa, inHg	G1/8 BSPP male	PQ7834	\$171.00
2 x NPN, N.O./N.C.	-14.514.5 psi	-14.214.6 psi	-14.414.4 psi	_	_	bar, psi, kPa, inHg	G1/8 BSPP male	PQ0809	\$171.00
2 x NPN, N.O./N.C.	-14.5145 psi	-13145 psi	-14144 psi	-	-	bar, psi, kPa, inHg	G1/8 BSPP male	PQ0834	\$171.00
420 mA and 1 x PNP, N.O./N.C.	-14.614.6 psi	-14.214.6 psi	-14.414.4 psi	-14.6 psi	14.6 psi	bar, psi, kPa, inHg	G1/8 BSPP male	PQ3809 🍣	\$184.00
420 mA and 1 x PNP, N.O./N.C.	-15145 psi	-13145 psi	-14144 psi	-15 psi	145 psi	bar, psi, kPa, inHg	G1/8 BSPP male	PQ3834 🏵	\$184.00

### **Required Accessories**

Туре	Description	Part No.	List Price (1-pc.)
	1/8" NPT female adapter	U60102	\$9.00
-	6 mm Ø tube adapter	E30076	\$10.00
	8 mm Ø tube adapter	E30077	\$10.00
1100	DIN rail mounting bracket	E37340	\$9.00

#### Cordsets

Туре	Description	Part No.	List Price (1-pc.)
	M8 Pico DC (4-pin) 2 m, PUR cable	EVC150	\$15.00
	M8 Pico DC (4-pin) 5 m, PUR cable	EVC151	\$18.00
	M8 Pico DC (4-pin) 2 m, PUR cable	EVC153	\$15.00
9	M8 Pico DC (4-pin) 5 m, PUR cable	EVC154	\$18.00

### **Optional Accessories for PQ3xxx**

	LineRecorder Device, software for parameter setting (requires E30390 cable)	QA0011	\$110.00
0-10	USB IO-Link master cable for parameter setting	E30390	\$367.00
•	Memory plug to store sensor's parameters for easy upload without a computer	E30398	\$51.00


For more information on IO-Link, see pages 6 - 21.

### **Technical Specs**

Operating voltage: 18...32 VDC Maximum load current: 100 mA Current consumption; <50 mA Switch point accuracy: < ± 0.5 % of full range < ± 0.1 % of full range 32...140 °F (0...60 °C) Repeatability: Medium temperature:

Wetted parts: Brass, FPM, silicon (coated), PBT Protection rating:









- Simple setup with mechanical adjustment dials that rotate to quickly establish setpoint and resetpoint
- 316 stainless steel process connection and strain gauge technology provide higher reliability than mechanical pressure switches
- Accuracy is consistent across the range reducing the number of ranges required
- The switch's high accuracy and long-term stability insure the setpoint does not drift
- LEDs provide switching status and power indication

# Mechanical adjustment dials provide simple setup



PK pressure switches feature mechanical adjustment dials that rotate to quickly establish the setpoint and resetpoint. The switch is adjustable without system pressure and supply voltage.

The PK pressure switch is an ideal alternative to mechanical piston pressure switches. The PK switch features a gas-tight measuring cell that reliably detects gas and liquid pressure. The switch withstands aggressive media and detects pressure ranges up to 5800 psi (400 bar).

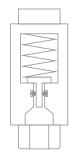
The PK's compact design is ideal for space saving mounting. Quick electrical connection is made using an industry standard Micro DC connector.

# Simple mounting is plug-and-play



**Electronic PK** pressure switch

No moving parts reduces wear and prevents leaks.



Mechanical piston pressure switch Piston movement can wear the sealing ring resulting

in pressure leaks.

Company

🔕 IO-l ink



22 - 55



56 - 61

Capacitive



Cvlinder / valve



72 - 111

Photoelectrics/



Distance /

lasers/fiber optics Application specific





Ultrasonic















118 - 119



120 - 127

Encoders /

Speed monitors





Output	Measuring Range [psi]	Setpoint Range [psi]	Resetpoint Range [psi]	Overload Pressure [psi]	Port Size	Part No.	List Price (1-pc.)
2 x PNP, N.O. and N.C.	0145	7.5145	5.0142	362	1/4" NPT male	PK6224	\$165.00
2 x PNP, N.O. and N.C.	01450	751450	501420	2900	1/4" NPT male	PK6222	\$165.00
2 x PNP, N.O. and N.C.	05800	2905800	1755685	8700	1/4" NPT male	PK6220	\$165.00
2 x PNP, N.O. and N.C.	0145	7.5145	5.0142	362	G1/4 BSPP male	PK6524	\$165.00
2 x PNP, N.O. and N.C.	0363	18363	11.0355	870	G1/4 BSPP male	PK6523	\$165.00
2 x PNP, N.O. and N.C.	01450	751450	501450	2900	G1/4 BSPP male	PK6522	\$165.00
2 x PNP, N.O. and N.C.	03625	1813625	1093553	5800	G1/4 BSPP male	PK6521	\$165.00
2 x PNP, N.O. and N.C.	05800	29005800	1755685	8700	G1/4 BSPP male	PK6520	\$165.00

# **Optional Accessories**

Туре	Description	Part No.	List Price (1-pc.)
	Protective cover	E30094	\$9.00
<b></b>	G1/4 BSPP female to 1/4" NPT male, 316 stainless steel	U25003	\$20.00
-	G1/4 BSPP female to 7/16" SAE male, 316 stainless steel	US0017	\$37.00

### **Cordsets**

Туре	Description	Part No.	List Price (1-pc.)
	M12 Micro DC (4-pin) 2 m, PUR	EVC001	\$11.00
	M12 Micro DC (4-pin) 5 m, PUR	EVC002	\$15.00
	M12 Micro DC (4-pin) 10 m, PUR	EVC003	\$19.00
	M12 Micro DC (4-pin) 2 m, PUR	EVC004	\$11.00
0	M12 Micro DC (4-pin) 5 m, PUR	EVC005	\$15.00
	M12 Micro DC (4-pin) 10 m, PUR	EVC006	\$19.00



Can't find the right sensor for your application, call 800-441-8246 or visit www.ifm.com/us

# **Technical Specs**

Supply voltage: 9.6...32 VDC Maximum load current: 2 x 250 mA Current consumption: <25 mA Voltage drop: <2 V

-13...176 °F (-25...80 °C) Medium temperature range: Accuracy of switch point: < ± 2.5% of full range < ± 0.5% of full range Repeatability: Wetted parts: 316 stainless steel

IP67 Protection rating:









Flow





208 - 225



AS-i



240 - 251

Safety

systems















Level















Pressure switches



# Top product features!

- Solid state pressure sensors are more reliable than mechanical switches
- Additional features such as plug-and-play replacement, real-time recipe changes and diagnostic feedback
- Two solutions: continuous transmission of process values via IO-Link and 2 switching outputs
- Integrated built-in display eliminates the need for a reference gauge; values may be set in green or red providing at-a-glance status indication
- 2 large bright LEDs for output indication can be seen easily from all angles
- Stainless steel construction designed to last in harsh environments

# New generation pressure switches



ifm has provided reliable pressure monitoring for pneumatic and hydraulic applications for more than 20 years.

ifm now introduces the next generation pressure sensor, the PN7 Series, with enhanced features that provide more flexibility in adapting the product to fit your pressure application.

ifm pressure switches are a solid state alternative to mechanical pressure switches. Because there are no moving parts to jam or break, ifm pressure switches eliminate the maintenance headaches of mechanical switches.

The PN7 family now incorporates the best combination of over pressure, burst pressure and long term stability for each measuring range. The technology allows for use in high pressure gas applications as well as liquid applications. Encased in a stainless steel housing, these switches can withstand extreme shock and vibration and provide high accuracy and reliability for most pressure applications.

Through innovative design technology and features that make the switch easy to implement, ifm once again, sets a new benchmark for price/performance with the PN7 family of pressure sensors.

# Compact, reliable and easy to use!

2-color digital display is easier to see from a distance

Robust 316 stainless steel construction

Laser etched part numbers will not fade for future referencing

Sensor can be rotated 345° for optimum visibility after installation



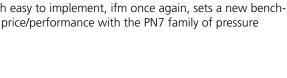
Large bright LEDs can be seen from all angles indicate output status

Simple pushbutton setup allows the sensor to be parameterized in less than 5 minutes with new scroll and enter buttons

QR code for quick access to technical data and installation instructions

Atmospheric reference is achieved via the electrical connection for high IP67 rating

Available with five different process connections, including 1/4" NPT male and female for direct installation. No extra fittings are required.



Cvlinder / valve Photoelectrics/ Distance / 🔕 IO-l ink Inductive Capacitive Ultrasonic lasers/fiber optics Application specific



Company







22 - 55



56 - 61





72 - 111



112 - 117



118 - 119





120 - 127

Encoders /

Speed monitors



2D/3D

inspection





Measuring Range (psi)	Over Pressure / Burst Pressure (psi)	Part No. 1/4" NPT Female Port Size	Part No. 1/4" NPT Male Port Size	Part No. G1/4 BSPP Female Port Size	Part No. G1/4 BSPP Male Port Size	Part No. SAE 7/16-20 Female Port Size	List Price (1-pc.)
Vacuum switche	es·2 x PNP / NPN·N.	O. / N.C.					
-14.514.5	290 / 725	PN7299 🗞	PN7699 🍣	PN7099 <b>♦</b>	PN7599 🕙	_	\$342.00
-14.5145	1087 / 2175	PN7294 🏵	PN7694 😵	PN7094 <b>⊗</b>	PN7594 😵	_	\$342.00
Pressure switche	es · 2 x PNP / NPN · N.	.O. / N.C.					
014.5	145 / 450	PN7297 <b>❸</b>	PN7697 🍣	PN7097 <b>❸</b>	PN7597 🏖	-	\$342.00
036.2	290 / 725	PN7296 <b>⊘</b>	PN7696 🍣	PN7096 <b>♦</b>	PN7596 🏵	_	\$342.00
-14.5145	1087 / 2175	PN7294 🏵	PN7694 🍣	PN7094 🕙	PN7594 🏵	-	\$342.00
0362	2175 / 5075	PN7293 🏵	PN7693 😵	PN7093 🔇	PN7593 😵	_	\$342.00
01450	4350 / 9400	PN7292 🏵	PN7692 🍣	PN7092 🍑	PN7592 🏵	PN7392 🍣	\$342.00
03620	7250 / 15,950	PN7271 🏵	PN7671 😵	PN7071 <b>⊗</b>	PN7571 😵	-	\$342.00
05800	11,580 / 24,650	PN7270 <b>⊘</b>	PN7670 🍣	PN7070 <b>🏵</b>	PN7570 🏖	PN7370 🏖	\$342.00
08700	11,600 / 36,300	-	_	PN7160 🍣	PN7560 🏵	-	\$342.00

# **Optional Accessories**

Туре	Description	Part No.	List Price (1-pc.)
4	G 1/4 BSPP male to 1/4" NPT male adapter, 6000 psi pressure rating	U20172	\$18.00
	G 1/4 BSPP male to 7/16" SAE male adapter, 6000 psi pressure rating	U20171	\$27.00
	Universal angle bracket	E30421	\$7.00
	Conduit adapter	E30424	\$84.00
	LineRecorder Device, software for parameter setting (requires E30390 cable)	QA0011	\$110.00
0.10	USB IO-Link master cable for parameter setting	E30390	\$367.00
	Memory plug to store sensor's parameters for easy upload without a computer	E30398	\$51.00

### **Cordsets**

Туре	Description	Part No.	List Price (1-pc.)
	M12 Micro DC (4-pin) 2 m, PUR	EVC001	\$11.00
1	M12 Micro DC (4-pin) 5 m, PUR	EVC002	\$15.00
	M12 Micro DC (4-pin) 10 m, PUR	EVC003	\$19.00
	M12 Micro DC (4-pin) 2 m, PUR	EVC004	\$11.00
02	M12 Micro DC (4-pin) 5 m, PUR	EVC005	\$15.00
	M12 Micro DC (4-pin) 10 m, PUR	EVC006	\$19.00

# **Technical Specs**

Wetted parts:

Supply voltage: Maximum load current: Medium temperature range: Accuracy of switch point:

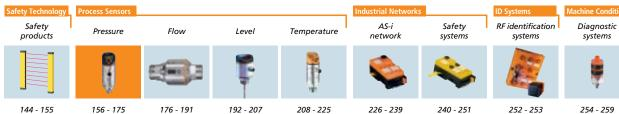
18...30 VDC 150 mA per output -13...176 °F (-25...80 °C)  $< \pm 0.5\%$  of full range

316 stainless steel, ceramic, FKM PN7x71, PN7x70, PN7160, PN7560: 630 stainless steel (1.4542)

IP67

Protection rating:

For more information on IO-Link, see pages 6 - 21.







Cordset






- Simple pushbutton setup allows the switch to be adjusted and mounted in less than 5 minutes
- Ceramic pressure sensor element is more reliable than mechanical switches
- Solid state relay output to switch loads up to 2.5 A
- Integrated built-in display eliminates the need for a reference gauge
- Stainless steel construction designed to last in harsh environments

# **Customer benefits!**









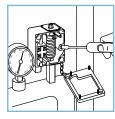
1. Mount the switch and connect conduit.



2. Install reference gauge.



3. Apply system pressure.



4. Adjust setpoint and differential.



5 Make electrical connections.





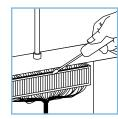
### ifm pressure switches have no moving parts and can be installed in less than five minutes



1. Program the switch.



2. Install the switch.



3. Make electrical connections.

lasers/fiber optics Application specific

Company



Inductive



Capacitive



Cylinder/valve



Photoelectrics/



Distance /

Encoders / Speed monitors



















Ultrasonic





22 - 55

72 - 111

118 - 119

120 - 127





Measuring Range	Display in Steps of	Overload Pressure	Display Units Available	Port Size	Part No.	List Price (1-pc.)
Vacuum switches · Solid	l state relay · N.O. / N.	C.				
-3030 inHg	1 inHg	290 psi	bar, inHg, kPA	1/4" NPT female	PN4229	\$411.00
Pressure switches · Solid	d state relay · N.O. / N.	.C.				
014.5 psi	0.1 psi	150 psi	mbar, kPa, psi	1/4" NPT female	PN4227	\$411.00
036.3 psi	0.1 psi	290 psi	bar, kPa, psi	1/4" NPT female	PN4226	\$411.00
0145 psi	1 psi	725 psi	bar, kPa, psi	1/4" NPT female	PN4224	\$411.00
0363 psi	1 psi	1450 psi	bar, MPa, psi	1/4" NPT female	PN4223	\$411.00
01450 psi	10 psi	4350 psi	bar, MPa, psi	1/4" NPT female	PN4222	\$411.00
03630 psi	10 psi	5800 psi	bar, MPa, psi	1/4" NPT female	PN4221	\$411.00
05800 psi	10 psi	8700 psi	bar, MPa, psi	1/4" NPT female	PN4220	\$411.00

### **Optional Accessories**

Туре	Description	Part No.	List Price (1-pc.)
	Transparent protective cover	E30006	\$8.00
#	1/4" NPT male to 1/4" NPT male adapter	U30039	\$10.00
	Mounting clamp	E10077	\$9.00
00	Conduit adapter	E30062	\$84.00

### **Cordsets**

Туре	Description	Part No.	List Price (1-pc.)
-	1/2" Micro AC (5-pin), 4 m, PUR	E18026	\$32.00
	1/2" Micro AC (5-pin), 4 m, PUR	E18027	\$32.00



Can't find the right sensor for your application, call 800-441-8246 or visit www.ifm.com/us

# **Technical Specs**

Supply voltage: 90...250 VAC

Maximum load current: 2.5 A @ 68°F / 0.25 A @ 158 °F

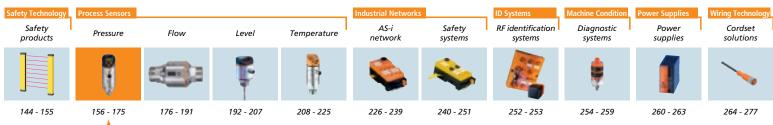
Current consumption: <10 mA Voltage drop: <2 V

Medium temperature range: -13...176 °F (-25...80 °C) Accuracy of switch point:  $<\pm 1\%$  of full range Repeatability:  $<\pm 0.1\%$  of full range

Wetted parts: 303 stainless steel, ceramic, FPM

Protection rating: IP67 (363 psi / 25 bar ranges and lower: IP65)









- 4...20 mA fixed range output for plug and play operation
- IP69K miniature housing ¾" diameter by 2 ½" tall for easy mounting in tight spaces
- Stainless steel measuring cell using thin film technology for better chemical compatibility, use with high pressure gases, and better burst pressure rating over ceramic technology
- 1/4" integrated process connection for installation in common applications without additional fittings
- Laser etched label remains readable even in the harshest environments

# Compact one-piece design, fast response time

**NEW!** The new compact PT pressure transmitter is ideal for monitoring pressure in hydraulics and pneumatics applications as well as inert gases where mounting space is limited.

These pressure sensors feature a thin film measuring cell which is welded directly to the process connection. No separate seal is required. This innovative design technology guarantees high accuracy in a compact housing.


Constructed of stainless steel, the robust PT pressure sensors are designed to withstand extreme shock and vibration in harsh environments. The one-piece, completely welded housing eliminates moisture ingress and is rated IP 67 / IP 69K.

The transmitter provides an analog output at an exceptionally fast response time of 1 millisecond and reliable repeatability of < 0.05 %.

With its robust housing, fast response time and low cost, the PT Series transmitters are a great value!



With its fast response time of 1 millisecond, the miniature PT pressure transmitter accurately monitors pressure on a high-speed pump.







Fixed Analog Output	Measuring Range (psi)	Overload Pressure (psi)	Burst Pressure (psi)	Port Size	Part No.	List Price (1-pc.)
420 mA	0100	250	2,900	1/4"NPT male	PT2415	\$133.00
420 mA	0200	580	6,525	1/4"NPT male	PT2424	\$133.00
420 mA	0300	940	8,700	1/4"NPT male	PT2434	\$133.00
420 mA	0500	1,450	11,600	1/4"NPT male	PT2443	\$133.00
420 mA	01,000	2,500	13,050	1/4"NPT male	PT2402	\$133.00
420 mA	03,000	7,250	14,500	1/4"NPT male	PT2432	\$133.00
420 mA	05,000	14,500	24,650	1/4"NPT male	PT2400	\$133.00

### **Cordsets**

Туре	Description	Part No.	List Price (1-pc.)
	M12 Micro DC (4-pin) 2 m, PUR	EVC001	\$11.00
0	M12 Micro DC (4-pin) 5 m, PUR	EVC002	\$15.00
	M12 Micro DC (4-pin) 2 m, PUR	EVC004	\$11.00
9	M12 Micro DC (4-pin) 5 m, PUR	EVC005	\$15.00



Can't find the right sensor for your application, call 800-441-8246 or visit www.ifm.com/us


### **Technical Specs**

Supply voltage: 8.5...36 V DC

Max. load: [(supply voltage -8.5)  $\div$  21.5]  $\Omega$ ; 720  $\Omega$  at 24 V DC

 $\begin{tabular}{lll} Medium temperature range: & -40...194 °F (-40...90 °C) \\ Accuracy: & < <math>\pm 0.05 \%$  of full range \\ Repeatability: & <  $\pm 0.05 \%$  of full range Wetted parts: 630 stainless steel Protection: IP 67 / IP 69K









- Ceramic sensing element provides high burst / over pressure protection and exceptional reliability
- Robust stainless steel housing
- Repeatability 0.15% of full range
- Ideally suited for hydraulic applications and applications subjected to pressure spikes
- No compromise in performance at a great price

# Compact size fits easily in applications with limited mounting space

The compact PX pressure transmitter provides an analog output for reliable pressure indication. Pressure transmitter output options include 4...20 mA and 0...10 V.

PX pressure transmitters are an ideal alternative to mechanical piston pressure transmitters. The transmitters feature a ceramic measuring cell that reliably detects line pressure and withstands aggressive media.

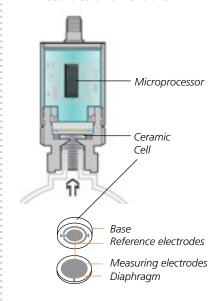


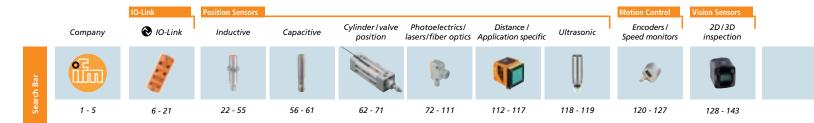
# Capacitive sensing technology using ceramic measuring cells

The most important element of the capacitive sensing technology is the ceramic pressure measuring cell made of aluminum oxide  $(Al_2O_3)$ .

After assembly, the ceramic cell element resembles a plate capacitor with a reference electrode and measuring electrode placed 10 µm apart. The capacitance is inversely proportional to the distance between the electrodes. If the distance changes by a small value because of an increase in pressure applied to the cell, the capacitance changes proportionately. This signal is then processed by a microprocessor.

### Accurate and reliable









Output	Fixed Analog Range	Overpressure Limit	Port Size	Part No.	List Price (1-pc.)
420 mA	-14.50 psi	145 psi	1/4" NPT male	PX3229	\$205.00
420 mA	0100 inH₂O	4015 inH₂O	1/4" NPT male	PX3228	\$205.00
420 mA	05 psi	145 psi	1/4" NPT male	PX3238	\$205.00
420 mA	015 psi	145 psi	1/4" NPT male	PX3227	\$205.00
420 mA	020 psi	145 psi	1/4" NPT male	PX3237	\$205.00
420 mA	030 psi	290 psi	1/4" NPT male	PX3226	\$205.00
420 mA	0100 psi	1087 psi	1/4" NPT male	PX3224	\$205.00
420 mA	0150 psi	1087 psi	1/4" NPT male	PX3244	\$205.00
420 mA	0200 psi	1087 psi	1/4" NPT male	PX3234	\$205.00
420 mA	0250 psi	2175 psi	1/4" NPT male	PX3233	\$205.00
420 mA	0500 psi	2175 psi	1/4" NPT male	PX3223	\$205.00
420 mA	01000 psi	4350 psi	1/4" NPT male	PX3222	\$205.00
420 mA	03000 psi	5800 psi	1/4" NPT male	PX3111	\$205.00
420 mA	05000 psi	11,600 psi	1/4" NPT male	PX3220	\$205.00
010 V	-14.50 psi	145 psi	1/4" NPT male	PX9119	\$204.00
010 V	0100 inH2O	4015 inH2O	1/4" NPT male	PX9118	\$205.00
010 V	015 psi	145 psi	1/4" NPT male	PX9117	\$204.00
010 V	030 psi	290 psi	1/4" NPT male	PX9116	\$204.00
010 V	0100 psi	1087 psi	1/4" NPT male	PX9114	\$204.00
010 V	0200 psi	1087 psi	1/4" NPT male	PX9134	\$204.00
010 V	01000 psi	4350 psi	1/4" NPT male	PX9112	\$204.00
010 V	03000 psi	5800 psi	1/4" NPT male	PX9111	\$204.00
010 V	05000 psi	11,600 psi	1/4" NPT male	PX9110	\$205.00

# **Optional Accessories**

Туре	Type Description		List Price (1-pc.)
<b>1</b>	Mounting clamp	E10077	\$9.00



Can't find the right sensor for your application, call 800-441-8246 or visit www.ifm.com/us

#### **Cordsets**

Туре	Description	Part No.	List Price (1-pc.)
	M12 Micro DC (4-pin) 2 m, PUR	EVC001	\$11.00
	M12 Micro DC (4-pin) 5 m, PUR	EVC002	\$15.00
0	M12 Micro DC (4-pin) 10 m, PUR	EVC003	\$19.00
	M12 Micro DC (4-pin) 2 m, PUR	EVC004	\$11.00
0	M12 Micro DC (4-pin) 5 m, PUR	EVC005	\$15.00
	M12 Micro DC (4-pin) 10 m, PUR	EVC006	\$19.00

# **Technical Specs**

Supply voltage: Max. load for PX3: PX3: 9.6...32 VDC; PX9: 16...32 VDC

[(supply voltage - 9.6) x 50]  $\Omega$ ; 720  $\Omega$  at 24 VDC

 $2000~\Omega$ 

Min. load for PX9: Medium temperature range: -13...194 °F (-25...90 °C) < ± 0.75% of full range Accuracy: Repeatability:  $< \pm 0.15\%$  of full range Wetted parts: 303 stainless steel, ceramic, FPM

IP68 / IP69K (363 psi / 25 bar ranges and lower: IP65) Protection rating:

## Simple and comprehensive website Data sheets, application examples,

software downloads, virtual product demos... just one click away. Place orders, tech support 800-441-8246

Visit our product catalog www.ifm.com/us

Shop for products online Easy ordering via eShop

Safety Technology	Process Sensors				Industrial Networks	S	ID Systems	Machine Condition	Power Supplies	Wiring Technology
Safety products	Pressure	Flow	Level	Temperature	AS-i network	Safety systems	RF identification systems	Diagnostic systems	Power supplies	Cordset solutions
	ij		F			<b>&amp;</b>		•		
144 - 155	156 - 175	176 - 191	192 - 207	208 - 225	226 - 239	240 - 251	252 - 253	254 - 259	260 - 263	264 - 277





- Transmitter with multiple outputs including scaleable analog for flexibility
- Integrated built-in display eliminates the need for a reference gauge; values may be set in green or red providing at-a-glance status indication
- Additional features such as plug-and-play replacement, real-time recipe changes and diagnostic feedback
- 2 large bright LEDs for output indication can be seen easily from all angles
- Stainless steel construction designed to last in harsh environments

# New generation pressure transmitters



ifm has provided reliable pressure monitoring for pneumatic and hydraulic applications for more than 20 years.

ifm now introduces the next generation pressure transmitter, the PN2 Series, with enhanced features that provide more flexibility in adapting the product to fit your pressure application.

The PN2 family now incorporates the best combination of over pressure, burst pressure and long term stability for each measuring range. The technology allows for use in high pressure gas applications as well as liquid applications. Encased in a stainless steel housing, these transmitters can withstand extreme shock and vibration and provide high accuracy and reliability for most pressure applications.

Through innovative design technology and features that make the transmitter easy to implement, ifm once again, sets a new benchmark for price/performance with the PN2 family of products.

# Compact, reliable and easy to use!

2-color digital display is easier to see from a distance

Robust 316 stainless steel construction

Laser etched part numbers will not fade for future referencing

Sensor can be rotated 345° for optimum visibility after installation



Large bright LEDs can be seen from all angles indicate output status

Simple pushbutton setup allows the sensor to be parameterized in less than 5 minutes with new scroll and enter buttons

OR code for quick access to technical data and installation instructions

Atmospheric reference is achieved via the electrical connection for high IP67 rating

Available with 5 different process connections, including 1/4" NPT male and female for direct installation. No extra fittings are required.



Inductive

22 - 55



56 - 61



Cvlinder / valve



Photoelectrics/



Distance /





Encoders /















72 - 111



112 - 117



118 - 119



120 - 127



170





Measuring Range (psi)	Over Pressure / Burst Pressure (psi)	Part No. 1/4" NPT Female Port Size	Part No. 1/4" NPT Male Port Size	Part No. G1/4 BSPP Female Port Size	Part No. G1/4 BSPP Male Port Size	List Price (1-pc.)
Vacuum transmitte	rs · 420 mA / 010 V and	d PNP / NPN or 2 x PNP /	NPN switching			
-14.514.5	290 / 725	PN2299 🚷	PN2699 🚷	PN2099 🚷	PN2599 🔇	\$399.00
-14.5145	1087 / 2175	PN2294 🗞	PN2694 🚷	PN2094 🚷	PN2594 <b>♦</b>	\$399.00
-14.5362.5	2175 / 5075	PN2293 🚷	PN2693 🚷	PN2093 🚷	PN2593 🚷	\$399.00
Pressure transmitter-5100.4 inH <sub>2</sub> O	ers · 420 mA / 010 V an 4000 / 12000 inH <sub>2</sub> O	d PNP / NPN or 2 x PNP	/ NPN switching	PN2098 <b>�</b>	PN2598 <b>⊗</b>	\$399.00
014.5	145 / 450	PN2297 🔮	PN2697 😵	PN2097 🏖	PN2597 🏵	\$399.00
036.2	290 / 725	PN2296 🗞	PN2696 <b>♦</b>	PN2096 🏵	PN2596 😵	\$399.00
-14.5145	1087 / 2175	PN2294 😵	PN2694 😵	PN2094 😵	PN2594 😵	\$399.00
-14.5362.5	2175 / 5075	PN2293 🚷	PN2693 🗞	PN2093 🔇	PN2593 🚷	\$399.00
01450	4350 / 9400	PN2292 😵	PN2692 🕙	PN2092 🕙	PN2592 🕙	\$399.00
03620	7250 / 15,950	PN2271 🚷	PN2671 🔇	PN2071 🕙	PN2571 🗞	\$399.00
05800	11,580 / 24,650	PN2270 😵	PN2670 🔇	PN2070 🕙	PN2570 🗞	\$399.00
08700	11,600 / 36,300	_	-	PN2160 🚷	PN2560 🗞	\$399.00

# **Optional Accessories**

Туре	Description	Part No.	List Price (1-pc.)
4	G 1/4 BSPP male to 1/4" NPT male adapter 6000 psi pressure rating	U20172	\$18.00
	G 1/4 BSPP male to 7/16" SAE male adapter 6000 psi pressure rating	U20171	\$27.00
	Universal angle bracket	E30421	\$7.00
	Conduit adapter	E30424	\$84.00
	LineRecorder Device, software for parameter setting (requires E30390 cable)	QA0011	\$110.00
0-10	USB IO-Link master cable for parameter setting	E30390	\$367.00
-	Memory plug to store sensor's parameters for easy upload without a computer	E30398	\$51.00

### **Cordsets**

Туре	Description	Part No.	List Price (1-pc.)
	M12 Micro DC (4-pin) 2 m, PUR	EVC001	\$11.00
1	M12 Micro DC (4-pin) 5 m, PUR	EVC002	\$15.00
	M12 Micro DC (4-pin) 10 m, PUR	EVC003	\$19.00
	M12 Micro DC (4-pin) 2 m, PUR	EVC004	\$11.00
0	M12 Micro DC (4-pin) 5 m, PUR	EVC005	\$15.00
	M12 Micro DC (4-pin) 10 m, PUR	EVC006	\$19.00

# **Technical Specs**

Supply voltage: 18...30 VDC Maximum load current: 250 mA

Medium temp. range: -13...176 °F (-25...80 °C) Accuracy:  $< \pm 0.5\%$  of full range Wetted parts: 316 stainless steel, ceramic, FKM

PN2x71, PN2x70, PN2160, PN2560:

630 stainless steel (1.4542)

Protection rating:

For more information on IO-Link, see pages 6 - 21.

Safety Technology	<b>Process Sensors</b>				Industrial Networks	5	ID Systems	Machine Condition	Power Supplies	Wiring Technology
Safety products	Pressure	Flow	Level	Temperature	AS-i network	Safety systems	RF identification systems	Diagnostic systems	Power supplies	Cordset solutions
	ij		<b>F</b>	F		<b>&amp;</b>		•		
144 - 155	156 - 175	176 - 191	192 - 207	208 - 225	226 - 239	240 - 251	252 - 253	254 - 259	260 - 263	264 - 277

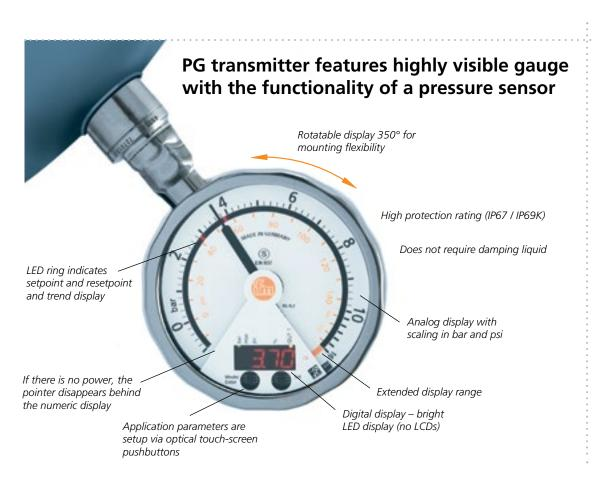


Pressure

transmitters

# Top product features!


- 3-in-1 unit: Transmitter and switch with the advantages of a gauge display
- Gauge display indicates the current operating pressure relative to the overall range
- Pointer does not require damping liquid and is driven by an integrated stepper motor
- Transmitter can be configured in less than 5 minutes using two optical pushbuttons
- Display can be rotated 350 degrees for optimal visibility



## **High-precision** measurement



ifm's PG Series pressure family offers a 3-in-1 solution for pressure applications. The PG is a transmitter, switch and gauge in a light-weight, stainless steel housing.







Measuring Range	Extended Display Range	Overload Pressure	Scaleable Analog Start Point	Scaleable Analog End Point	Setpoint Range	Port Size	Part No.	List Price (1-pc.)
Vacuum transmit	ters · 4-20 mA and Pl	NP / NPN · N.O. /	N.C.					
-14.514.5 psi	23.2 psi	435 psi	-14.515.9 psi	-7.223.2 psi	-14.423.2 psi	G 1/2 BSPP male	PG2409	\$468.00
-14.558 psi	93 psi	435 psi	-14.578.3 psi	092.8 psi	-14.292.5 psi	G 1/2 BSPP male	PG2455	\$468.00
-14.4145 psi	232 psi	725 psi	-14.4196 psi	22232 psi	-14232 psi	G 1/2 BSPP male	PG2454	\$468.00
-14.5363 psi	580 psi	1450 psi	-14.5490 psi	76580 psi	-13580 psi	G 1/2 BSPP male	PG2453	\$468.00
Pressure transmit	ters · 4-20 mA and P	NP / NPN · N.O.	/ N.C.					
-240 inH2O	64 inH₂O	1606 inH₂O	-254 inH₂O	864 inH₂O	-1.864 inH <sub>2</sub> O	G 1/2 BSPP male	PG2489	\$468.00
-5100 inH2O	160 inH₂O	4015 inH <sub>2</sub> O	-5135 inH₂O	20160 inH₂O	-4.6160 inH2O	G 1/2 BSPP male	PG2458	\$468.00
-0.714.5 psi	23 psi	145 psi	-0.719.6 psi	2.923 psi	-0.6623 psi	G 1/2 BSPP male	PG2457	\$468.00
-1.836 psi	58 psi	290 psi	-1.848.6 psi	7.658 psi	-1.6558 psi	G 1/2 BSPP male	PG2456	\$468.00
-14.558 psi	93 psi	435 psi	-14.578.3 psi	092.8 psi	-14.292.5 psi	G 1/2 BSPP male	PG2455	\$468.00
-14.4145 psi	232 psi	725 psi	-14.4196 psi	22232 psi	-14232 psi	G 1/2 BSPP male	PG2454	\$468.00
-14.5363 psi	580 psi	1450 psi	-14.5490 psi	76580 psi	-13580 psi	G 1/2 BSPP male	PG2453	\$468.00
01449 psi	2322 psi	4350 psi	01959 psi	3632322 psi	62322 psi	G 1/2 BSPP male	PG2452	\$468.00
03625 psi	5800 psi	8700 psi	05075 psi	7255800 psi	155800 psi	G 1/2 BSPP male	PG2451	\$468.00
05800 psi	8700 psi	11,600 psi	07250 psi	14508700 psi	308700 psi	G 1/2 BSPP male	PG2450	\$468.00

### **Required Accessories**

Туре	Description	Part No.	List Price (1-pc.)
	G 1/2 BSPP female to 1/2" NPT male adapter	UP0021	\$38.00

### **Technical Specs**

Operating voltage: 18...32 VDC
Maximum load current: 250 mA
Switchpoint accuracy: <± 0.6%
Switchpoint accuracy in

extended display range: <± 1.5% Repeatability: <± 0.1%


Medium temperature: -13...176 °F (-25...80 °C)
Wetted parts: 316L stainless steel, ceramic, FPM

Analog scaling turndown: 4:1
Protection Rating: IP67 / IP69K

## Cordsets

Туре	Description	Part No.	List Price (1-pc.)
	M12 Micro DC (4-pin) 2 m, PUR	EVC001	\$11.00
0.00	M12 Micro DC (4-pin) 5 m, PUR	EVC002	\$15.00
	M12 Micro DC (4-pin) 10 m, PUR	EVC003	\$19.00
	M12 Micro DC (4-pin) 2 m, PUR	EVC004	\$11.00
0	M12 Micro DC (4-pin) 5 m, PUR	EVC005	\$15.00
	M12 Micro DC (4-pin) 10 m, PUR	EVC006	\$19.00







- Pressure compensation via internally vented cable
- 2-wire connection technology with 4...20 mA analog output
- Stainless steel housing rated IP68 for durability and long-term immersion
- Models available with measuring ranges of 100, 240 and 400 inH<sub>2</sub>O
- Good overall accuracy and long-term stability

# Submersible pressure transmitter for liquid level applications

ifm's PS3 Series submersible pressure transmitters indicate liquid level measurement in tanks, containers, sumps, wells and river water.

The two-wire, stainless steel transmitter is inserted directly into the medium and provides a 4...20 mA analog output signal. Its watertight, vented polyurethane cable withstands over 220 pounds of strain.

The transmitter measures liquid level through pressure sensing technology. The weight of the liquid creates pressure on the transmitter's measuring element. As the liquid level changes, the output changes. The transmitter's accuracy of 0.5% of full scale and repeatability of 0.1% contribute to the operational reliability of the transmitter.

Models are available with measuring ranges of 100 in $H_2O$ , 240 in $H_2O$  and 400 in $H_2O$  with a variety of cable lengths.

The combination of analog output signal, two-wire technology and various mounting accessories allow easy integration into existing applications.



Level measurement in a water treatment plant

2D/3D Cvlinder / valve Photoelectrics/ Distance / Encoders / Company 🔕 IO-l ink Inductive Capacitive Ultrasonic lasers/fiber optics Application specific Speed monitors inspection 22 - 55 56 - 61 72 - 111 118 - 119 120 - 127





Fixed Output	Measuring Range	Overload Pressure	Connection	Operating Voltage	Part No.	List Price (1-pc.)
420 mA	0100 inH <sub>2</sub> O	803 inH₂O	PUR cable 5 m	1030 VDC	PS3208	\$601.00
420 mA	0100 inH <sub>2</sub> O	803 inH2O	FEP cable 5 m	1030 VDC	PS4208	\$709.00
420 mA	0100 inH <sub>2</sub> O	803 inH <sub>2</sub> O	FEP cable 10 m	1030 VDC	PS4408	\$760.00
420 mA	0240 inH2O	1204 inH2O	FEP cable 5 m	1030 VDC	PS4407	\$760.00
420 mA	0240 inH <sub>2</sub> O	1606 inH2O	PUR cable 10 m	1030 VDC	PS3407	\$656.00
420 mA	0240 inH <sub>2</sub> O	1606 inH₂O	PUR cable 15 m	1030 VDC	PS3427	\$678.00
420 mA	0240 inH2O	1205 inH₂O	FEP cable 20 m	1030 VDC	PS4506	\$852.00
420 mA	0240 inH <sub>2</sub> O	1606 inH₂O	PUR cable 30 m	1030 VDC	PS3607	\$723.00
420 mA	0400 inH <sub>2</sub> O	2007 inH₂O	FEP cable 15 m	1030 VDC	PS4417	\$820.00
420 mA	0400 inH2O	2007 inH₂O	PUR cable 15 m	1030 VDC	PS3417	\$678.00
420 mA	0400 inH2O	2007 inH₂O	PUR cable 30 m	1030 VDC	PS3617	\$723.00
420 mA	0400 inH <sub>2</sub> O	2009 inH2O	FEP cable 30 m	1030 VDC	PS4607	\$948.00

### **Optional Accessories**

Туре	Description	Part No.	List Price (1-pc.)
	Junction box with ventilation	E30401	\$108.00
	Filter element to protect vent tube in cable	E30400	\$11.00
	Cable clamp	E30399	\$30.00
	Additional weight to stabilize transmitter	E30402	\$69.00



Can't find the right sensor for your application, call 800-441-8246 or visit www.ifm.com/us

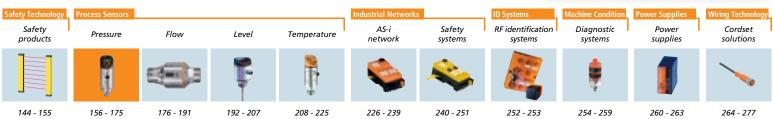
# **Technical Specs**

Maximum load: [(supply voltage - 10) x 50]  $\Omega$ ; 700  $\Omega$  at 24 VDC

Medium temperature range: 14...122 °F (-10...50 °C)
Accuracy: <± 0.5% of full range
Repeatability: <± 0.1% of full range
Wetted parts: 316 stainless steel

Protection rating: IP68







- Thermal sensing principle with no moving parts is more reliable than mechanical switches
- Replaces mechanical switches for monitoring liquids and gases
- Wide measuring range to cover more applications
- LED bar graph display for flow and setpoint
- Additional features such as plug-and-play replacement, real-time recipe changes and diagnostic feedback

# ifm's flow switches are an ideal alternative to mechanical flow switches



The SI flow switch features microprocessor-based pushbutton programming and highly visible LED status of flow and output conditions. They are ideally suited to flow / no flow applications in most industries.

ifm efector flow switches offer a variety of process connections to fit most applications. This flexibility allows the switch

to be easily installed in many different applications that have various mounting requirements.

ifm efector flow switches are solid state alternatives to mechanical flow switches for sensing the flow rate of liquids and gases. Because there are no moving parts to jam or break, ifm efector flow switches eliminate the maintenance headaches of mechanical flow switches.



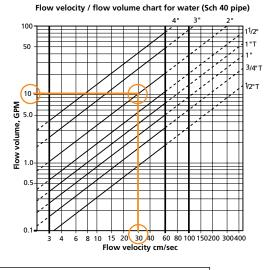
Challenge Mechanical flow switches that stick.



Solution ifm flow switches have no moving parts that can stick or break.

### How to convert flow rate to flow velocity

- 1. Find the volumetric flow rate for the switchpoint on the y-axis. (Example: 10).
- 2. Follow the line horizontally until it intersects the diagonal line for the pipe diameter. (Example: 2").
- 3. From that intersection point, drop straight down to read the velocity on the x-axis to find the flow velocity. (Example: 30).



Ideal switchpoint setting ranges for the following flow models:

SI 5xxx (see page 165): 3...100 cm/sec. for water SF xxxx (see page 167): 3...60 cm/sec. for water

If the velocity falls within the ideal switchpoint range (as indicated between the bold lines in the chart: 3...100 cm or 3...60 cm), the switch will be very repeatable. If it does not fall within that range, consider increasing the pipe size or reducing the switchpoint flow rate.

Company



🔕 IO-l ink





56 - 61

Capacitive



Cvlinder / valve



72 - 111

Photoelectrics/



112 - 117

Distance /





118 - 119

Ultrasonic

Encoders /

Speed monitors



2D/3D

inspection

120 - 127

176





Output	Process Connection	Ideal Switchpoint Setting Range for Water*	Supply Voltage	Current/ Power Consumption	Load Current/ Contact Rating	Response Time	Pressure Rating	Part No.	List Price (1-pc.)
1 x PNP, N.O. / N.C.	See required accessories	3100 cm/sec	1936 VDC	< 60 mA	250 mA	110 sec	4350 psi (300 bar)	SI5010 🏵	\$321.00
1 x NPN, N.O. / N.C.	See required accessories	3100 cm/sec	1936 VDC	< 60 mA	250 mA	110 sec	4350 psi (300 bar)	SI5011	\$321.00
1 x AC relay, N.O./N.C.	See required accessories	3100 cm/sec	90240 VAC	< 3.5 VA	3A contact rating	110 sec	4350 psi (300 bar)	SI5006	\$399.00

<sup>\*</sup> Refer to technical specs for ideal switchpoint setting range for other media.

# **Required Accessories**

Туре	Description	Part No.	List Price (1-pc.)
T	1/4" NPT adapter, 316 stainless steel	E40106	\$22.00
ter	1/2" NPT adapter, 316 stainless steel	E40107	\$24.00
	3/4" NPT adapter, 304 stainless steel	U40085	\$45.00
	1" NPT adapter, 304 stainless steel and brass	U40080	\$72.00
	G1/4 BSPP adapter, 316 stainless steel	E40099	\$22.00
T	G1/2 BSPP adapter, 316 stainless steel	E40096	\$27.00
	Weldable adapter, carbon steel	E40113	\$19.00
-	Weldable adapter, 316 stainless steel	E40124	\$41.00

# **Optional Accessories and Cordsets**

Туре	Description	Part No.	List Price (1-pc.)
	LineRecorder Device, software for parameter setting (requires E30390 cable)	QA0011	\$110.00
0-10	USB IO-Link master cable for parameter setting	E30390	\$367.00
-	Memory plug to store sensor's parameters for easy upload without a computer	E30398	\$51.00
(Ib)	1/2" tee, brass	U40029	\$18.00
6	1/2" tee, stainless steel	U40030	\$66.00
	M12 Micro DC (4-pin) 2 m, PUR	EVC001	\$11.00
No.	M12 Micro DC (4-pin) 5 m, PUR	EVC002	\$15.00
	M12 Micro DC (4-pin) 10 m, PUR	EVC003	\$19.00
	M12 Micro DC (4-pin) 2 m, PUR	EVC004	\$11.00
0	M12 Micro DC (4-pin) 5 m, PUR	EVC005	\$15.00
	M12 Micro DC (4-pin) 10 m, PUR	EVC006	\$18.00
1	1/2" Micro AC (5-pin) 4 m, PUR (for SI5006)	E18026	\$32.00
A	1/2" Micro AC (5-pin) 4 m, PUR (for SI5006)	E18027	\$32.00



For more information on IO-Link, see pages 6 - 21.

# **Technical Specs**

Medium temperature range: Ideal switchpoint setting range for oils: Ideal switchpoint setting range for gases: Maximum temperature gradient of medium: 300 °C / min

Repeatability: Hysteresis: Wetted parts: Protection rating: -13...176 °F (-25...80 °C)

3...300 cm/sec 200...800 cm/sec

1...5 cm/sec (for water) 2...5 cm/sec (for water) 316 stainless steel, FKM IP67

**R&D** that delivers solutions ifm R&D engineers design products that reduce machine downtime, increase productivity and simplify installation. Place orders, tech support 800-441-8246 Visit our product catalog www.ifm.com/us Shop for products online Easy ordering via eShop

Safety Technology	Process Sensors				Industrial Network	5	ID Systems	Machine Condition	Power Supplies	Wiring Technology
Safety products	Pressure	Flow	Level	Temperature	AS-i network	Safety systems	RF identification systems	Diagnostic systems	Power supplies	Cordset solutions
			<b>F</b>			<b>&amp;</b>		•		
144 - 155	156 - 175	176 - 191	192 - 207	208 - 225	226 - 239	240 - 251	252 - 253	254 - 259	260 - 263	264 - 277



- 2-piece monitoring system for remote flow indication
- Sensor connects to variety of control monitors
- Ideal for applications where mounting space is limited
- Reduced inventory via modular mounting adapter system
- High temperature model available

# Direct or remote mount flow monitoring systems offer a modular solution for installation



Remote flow probe connects to a cabinet control monitor.



Field-mount monitors can be direct mounted or remote mounted.

ifm's flow monitoring system is a modular solution for direct or remote indication of fluids and gases. With no moving parts or paddles to stick or break, ifm's flow monitor provides reliable flow detection in a variety of equipment. This modular solution is ideal for environments with limited mounting space or locations that do not permit local installation of the control monitor.

### **Cabinet mount control monitor**

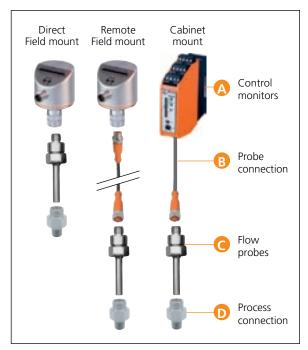
ifm's cabinet mount control monitor offers easy to access terminal connections and can be wired prior to installing inside the control cabinet. The connection to the flow probe is low voltage and does not require a conduit for protection. The control monitor's LED display provides a visual indication of flow and flow setpoint. Separate LEDs indicate temperature and wire break relay output.


#### Field mount control monitor

ifm's field mount control monitor connects to multiple probes and can be used directly at the application or remote mounted. The monitor features pushbutton programming and a bar graph LED display for visual operating status.

### Component guide

Select a control monitor depending on your application. Next, determine an electrical connection, flow probe and process connection.









#### Control monitors

Туре	Description	Output	Power Connection	Operating Voltage	Flow/Temperature/Wire Break Monitoring	Part No.	List Price (1-pc.)
*	Field mount control monitor	PNP, N.O. / N.C.	M12 Micro DC	1936 DC	yes / no / yes	SR5900	\$304.00
	Field mount control monitor	AC, relay, N.O. / N.C.	1/2" Micro AC	90240 AC	yes / no / yes	SR5906	\$345.00
	Cabinet mount control monitor	3 x SPDT relay	Combicon	24 VDC	yes / yes / yes	SR0150	\$429.00
	Cabinet mount control monitor	3 x SPDT relay	Combicon	90240 AC	yes / yes / yes	SN0150	\$429.00

#### Flow probes

	Туре	Process Connection	Probe Connection to SR590x Field Mount	Probe Connection to Sx0150 Cabinet Mount	Part No.	List Price (1-pc.)
	⊕—	Requires E40106, E40107, U40085, or U40080	Connect directly for field mount or use EVC059 patchcord for remote mount	Use EVC074 cordset for remote mount	SF5200	\$251.00
41)		6" insertion depth, requires E40174	Connect directly for field mount or use EVC059 patchcord for remote mount	Use EVC074 cordset for remote mount	SF6200	\$290.00
		4" insertion depth, requires E40174	Connect directly for field mount or use EVC059 patchcord for remote mount	Use EVC074 cordset for remote mount	SF6201	\$276.00
		Requires E40106, E40107, U40085, or U40080	Use E11506 connector for remote mount	Wire directly to combicon cable connector	SF5300	\$359.00

#### Process connection

Туре	Description	Part No.	List Price (1-pc.)
-	1/2" NPT adapter (SF6200 or SF6201)	E40174	\$63.00
	1/4" NPT adapter (SF5200 or SF5300)	E40106	\$22.00
W	1/2" NPT adapter (SF5200 or SF5300)	E40107	\$23.00
	3/4" NPT adapter, 304 stainless steel	U40085	\$45.00
	1" NPT adapter, 304 stainless steel and brass	U40080	\$72.00

# For additional cordsets, please call 800-441-8246 or visit www.ifm.com/us

#### Cordsets (for power/probe connections)

Туре	Description	Part No.	List Price (1-pc.)
-	M12 Micro DC cordset (4-pin) 5 m, PUR (for SR5900)	EVC004	\$11.00
A	1/2" Micro AC cordset (5-pin), 4 m, PUR (for SR5906)	E18027	\$32.00
Car William	M12 Micro DC patchcord (5-pin), PUR (for SF 5200 or SF 6200)	EVC059	\$35.00
6	M12 Micro DC connector (5-pin), PA (for SF 5300)	E11506	\$17.00
6	M12 Micro DC cordset (5-pin) 5 m, PUR (for SF 5200 or SF 6200)	EVC074	\$19.00


#### **Technical Specs**

Ideal switchpoint setting range for water: 3...60 cm/sec\* Ideal switchpoint setting range for oils: 9...180 cm/sec Ideal switchpoint setting range for gases: 50...600 cm/sec Medium temperature: 5F 5200 and SF

9...180 cm/sec ss: 50...600 cm/sec SF 5200 and SF 6200: -13...176 °F (-25...80 °C) SF 5300: 32...248 °F (0...120 °C)

SF 5300: 32...248 °F (0...120 °C Protection rating: IP67 (SR0150, SN0150: IP20)

\* See flow velocity/flow volume chart for water (page 176)





- Flow meter optimized for water, oils, glycol and air
- Additional features such as plug-and-play replacement, real-time recipe changes and diagnostic feedback
- Digital transmission of two process values: flow rate and temperature
- Fast response time and integrated temperature measurement
- Red / green numeric display for process values and at-a-glance status
- Internal pipe diameter selectable from 0.6" to 16" and selectable outputs for switching, frequency and analog

# Thermal flow meter with digital display for liquids and gases

**NEW!** The new SA Series flow sensors are designed to detect and measure the flow and temperature of oil, water, glycol and air in large internal pipe diameters up to 16 inches.

These volumetric flow sensors operate using the calorimetric measuring principle. The sensor tip houses two RTD elements and a heat source. When power is applied, the tip of the sensor is heated. The flow rate is determined as these RTDs react to the physical effect of a flowing medium conducting heat energy away from the sensor tip. This temperature-based operating principle can reliably sense the flow of virtually any liquid or gas.

#### Quick setup

A simple pushbutton menu allows the sensor to be programmed to fit your application setpoints. Switching, frequency or analog outputs are also selectable. Designed with an integrated digital display, values may be set in green or red for indicating if process values are within range or if limits have been exceeded. Parameters may also be set via ifm's LineRecorder software or IO-Link.

#### **Various mounting options**

ifm's SA Series flow sensors are available in various probe lengths and process connections to fit most mounting requirements.



ifm flow sensors are solid state alternatives to mechanical flow switches. Because there are no moving parts to jam or break, ifm flow switches eliminate the maintenance of mechanical flow switches.

2D/3D Cvlinder / valve Photoelectrics/ Distance / Encoders / Company 🔕 IO-l ink Inductive Capacitive Ultrasonic lasers/fiber optics Application specific Speed monitors inspection 22 - 55 56 - 61 72 - 111 118 - 119 120 - 127





Process Connection	RTD Length (mm)	Display Units	Measuring Range (Water)	Measuring Range (Air)	Outputs Switching / Frequency and 420 mA Analog Part No.	Outputs Dual 420 mA Analog Part No.	List Price (1-pc.)
1/2" NPT	27				SA6010 🚷	SA6014 <b>♦</b>	\$330.00
M18 x 1.5	45	- 0/ (/(05	0.15 0.04/-	C F 220 4/-	SA5010 🚷	SA5014 <b>♦</b>	\$330.00
Compression	100	%, fps, g/m, cfm, °F	0.159.8 ft/s	6.5328 ft/s	SA4110 🚷	SA4114 🚷	\$345.00
fitting	200	_			SA4310 🗞	SA4314 🚷	\$355.00
G 1/2 BSPP	19				SA2000 🗞	SA2004 🗞	\$330.00
M18 x 1.5	45	0/ / // 2/ 06			SA5000 🗞	SA5004 🗞	\$330.00
Compression	100	%, m/s, l/min, m <sup>3</sup> /h, °C	0.043 m/s	210 m/s	SA4100 🏵	SA4104 🗞	\$345.00
fitting	200				SA4300 🏵	SA4304 🕙	\$355.00

#### Required Accessories (for SA4xxx)

Туре	Description	Part No.	List Price (1-pc.)
	Compression fitting 1/2" NPT	E40261	\$22.00
9	Compression fitting 1/4" NPT	E40262	\$22.00

#### Required Accessories (for SA5xxx)

Туре	Description	Part No.	List Price (USD)
	1/4" NPT adapter	E40106	\$22.00
8	1/2" NPT adapter	E40107	\$24.00
	3/4" NPT adapter	U40085	\$45.00

#### **Cordsets**

Туре	Description	Part No.	List Price (1-pc.)
	M12 Micro DC (4-pin) 2 m, PUR cable	EVC001	\$11.00
<b>6</b>	M12 Micro DC (4-pin) 5 m, PUR cable	EVC002	\$15.00
-	M12 Micro DC (4-pin) 2 m, PUR cable	EVC004	\$11.00
-	M12 Micro DC (4-pin) 5 m, PUR cable	EVC005	\$15.00

#### **Optional Accessories**

Туре	Description	Part No.	List Price (1-pc.)
	LineRecorder Device, software for parameter setting	QA0011	\$110.00
0=10	USB IO-Link master cable for parameter setting	E30390	\$367.00
•	Memory plug, parameter memory for IO-Link sensors	E30398	\$51.00

#### **Technical Specs**

Operating voltage: 18...30 VDC Current consumption: < 100 mA 250 mA Current rating:

Accuracy flow measurement: ± (5 % of measured value + 2 % of full range) for water

Accuracy temp monitoring:  $\pm$  1.8 °F (1 °C) IP65 / IP67 Protection:

Housing materials: 316L stainless, steel, PBT Response time: 0.5 sec. (water)







Pressure



Flow



192 - 207

Level





AS-i



Safety

systems



RF identification





Power



144 - 155











Diagnostic

264 - 277





- Flow meter monitors flow rate and temperature of water and oil-based media
- Additional features such as plug-and-play replacement, real-time recipe changes and diagnostic feedback
- Digital transmission of two process values: flow rate and temperature
- Fast response time 10 ms: great for cycling applications
- Two-color digital display for at-a-glance status
- Ideal for applications with rapid temperature changes of media

#### ifm mechatronic flow meter

The ifm SBN Series mechatronic flow meter monitors water and oil-based media and provides reliable flow control for various flow applications.

The mechatronic flow meter sensing principle ensures extremely fast response time and can be easily set via pushbuttons or IO-Link.

The SBN mechatronic flow meter is ideal for applications with rapid temperature changes or where fast response time is required, such as:

- Spindle coolant flow monitoring for drilling
- Furnace cooling water flow detection
- Cycling coolant flow monitoring in machining applications

#### **SBN Principle of operation**

The flow sensor utilizes a spring-supported piston that is lifted by the flowing medium. The piston position is detected via a magnetic sensor and is output as a binary or analog signal. The spring resets the piston to its initial position with decreasing flow. This allows the sensor to be mounted in any position (horizontally or vertically) and function as a check valve.



The mechatronic sensor reliably monitors the flow of water in cooling loops of an induction furnace

2D/3D Cvlinder / valve Photoelectrics/ Distance / Encoders / Company 🔕 IO-l ink Inductive Capacitive Ultrasonic lasers/fiber optics Application specific Speed monitors inspection 22 - 55 56 - 61 72 - 111 118 - 119 120 - 127





Measuring Range (Flow)	Measuring Range (Temperature)	Output 1	Output 2	Process Connection	Part No.	List Price (1-pc.)					
0.14 gpm	14212 °F			3/4" NPT female	SBN232 <b>҈</b>	\$282.00					
0.16 gpm	14212 °F	PNP/NPN switching	PNP/NPN switching or	3/4" NPT female	SBN233 🏵	\$275.00					
0.210 gpm	14212 °F	or frequency (flow or temperature)	420 mA analog (flow or temperature)	3/4" NPT female	SBN234 <b>⊘</b>	\$275.00					
0.527 gpm	14212 °F		(now or temperature)	1" NPT female	SBN246 <b>҈</b>	\$295.00					
0.315 lpm	-10100 °C	PNP/NPN switching or frequency (flow or temperature)		G 1/2 BSPP	SBG232 <b>҈</b>	\$275.00					
0.525 lpm	-10100 °C		PNP/NPN switching	G 1/2 BSPP	SBG233 <b>❸</b>	\$275.00					
1.050 lpm	-10100 °C		or 420 mA analog =	G 1/2 BSPP	SBG234 <b>❸</b>	\$275.00					
2.0100 lpm	-10100 °C		(flow or temperature)	(flow or temperature)	(flow or temperature)	(flow or temperature)	(flow or temperature)	(flow or temperature)	(flow or temperature)	G 3/4 BSPP	SBG246 <b>❸</b>
4.0200 lpm	-10100 °C		_	G 1-1/4 BSPP	SBG257 <b>⊘</b>	\$420.00					
0.315 lpm	-10100 °C			R 3/4 BSPT	SBY232 🏵	\$275.00					
0.525 lpm	-10100 °C	DND/NDNL quitching	PNP/NPN switching	R 3/4 BSPT	SBY233 🏵	\$275.00					
1.050 lpm	-10100 °C	PNP/NPN switching or frequency	or 420 mA analog =	R 3/4 BSPT	SBY234 🏖	\$275.00					
2.0100 lpm	-10100 °C	(flow or temperature)	(flow or temperature)	R 1 BSPT	SBY246 🏵	\$295.00					
4.0200 lpm	-10100 °C		_	R 1-1/2 BSPT	SBY257 🏖	\$395.00					

#### **Optional Accessories**

Туре	Description	Part No.	List Price (1-pc.)
	LineRecorder Device, software for parameter setting (requires E30390 cable)	QA0011	\$110.00
0-10	USB IO-Link master cable for parameter setting	E30390	\$367.00
•	Memory plug to store sensor's parameters for easy upload without a computer	E30398	\$51.00

#### **Cordsets**

Туре	Description	Part No.	List Price (1-pc.)
	M12 Micro DC (4-pin) 2 m, PUR cable	EVC001	\$11.00
0.00	M12 Micro DC (4-pin) 5 m, PUR cable	EVC002	\$15.00
	M12 Micro DC (4-pin) 10 m, PUR cable	EVC003	\$19.00
	M12 Micro DC (4-pin) 2 m, PUR cable	EVC004	\$11.00
0	M12 Micro DC (4-pin) 5 m, PUR cable	EVC005	\$15.00
	M12 Micro DC (4-pin) 10 m, PUR cable	EVC006	\$19.00

For more information on IO-Link, see pages 6 - 21.

#### **Technical Specs**


Operating voltage: 18...30 VDC Current consumption: < 50 mA

Accuracy flow measurement:  $\pm$  (4 % measured value + 1 % full range)

Accuracy temp monitoring:  $\pm 5.4$  °F (3 °C) Protection:  $\pm 10.4$  °F (3 °C)

Wetted parts: 316, 316L stainless steel, brass, nickel-plated brass, PPS, FKM









- Vortex flow meter simultaneously monitors flow rate up to 25 gpm and fluid temperature up to 194° F
- Additional features such as plug-and-play replacement, real-time recipe changes and diagnostic feedback
- Digital transmission of two process values: flow rate and temperature
- Two-color TFT digital display rotates for at-a-glance status
- Mounts in-line with rotatable process connections for quick installation
- Selectable outputs for switching and frequency or dual analog

# Reliable vortex flow meter for water-based applications

**NEW!** ifm's SV Series vortex flow meter is designed to simultaneously monitor flow rate and detect fluid temperature of circulating water in industrial applications.

Encased in a compact robust housing for harsh environments, the meter utilizes the vortex flow principle. Behind a blunt body (or shedder) integrated in a measuring pipe, the flowing medium generates swirling vortices depending on the velocity. A piezoceramic sensor detects these vortices. Since the cross-section of the pipe is known, the number of the vortices determines the flow rate, independent of the medium's pressure and temperature fluctuations. The vortex flow technology enables a simple sensor design that can be easily manufactured at a very low cost.

#### At-a-glance display and easy installation takes less than five minutes


The meter provides a high contrast TFT LCD digital display that can be customized to best suit the application. The setpoints are established through a simple pushbutton menu by using scroll and enter buttons. The meter can be programmed to provide switching output (flow rate and/or temperature), flow frequency, or analog output (flow rate or temperature).

The meter's NPT process connection is easy to mount in line and fits either  $\frac{1}{2}$  inch or  $\frac{3}{4}$  inch piping.

With features that ensure reliability and convenience, ifm's compact SV Series Vortex flow meter offers an excellent price / performance value.



In welding applications, it is essential to control the flow rate and temperature of cooling water to prolong the life of the welding tip and to assure that the weld cools rapidly for optimum quality. The SV Vortex flow meter is an ideal solution.







Measuring Range (Flow)	Measuring Range (Temperature)	Output 1	Output 2	Process Connection	Part No.	List Price (USD)
0.35.3 gpm				1/2" NPT	SV4610 🏵	\$283.00
0.610.5 gpm	14194 °F	PNP/NPN switching or frequency (flow)	PNP/NPN switching or frequency (flow or temp)	1/2" NPT	SV5610 🏖	\$283.00
1.326.3 gpm		rrequericy (now)	rrequericy (now or temp)	3/4" NPT	SV7610 🏖	\$299.00
0.35.3 gpm				1/2" NPT	SV4614	\$283.00
0.610.5 gpm	14194 °F	420 mA scalable analog (temp)	420 mA scalable analog (flow)	1/2" NPT	SV5614	\$283.00
1.326.3 gpm		2 2 3 (22 17)	(,	3/4" NPT	SV7614	\$299.00
120 lpm	-1090 °C	2 40 lpm 10 00 °C PNP/NPN switching or		G 1/2 BSPP	SV4200 🏖	\$283.00
240 lpm					G 1/2 BSPP	SV5200 <b>⊘</b>
5100 lpm		equeey (e.v)	- 1y (:	G 3/4 BSPP	SV7200 🏵	\$299.00
120 lpm	0.lpm -10 90 °C 420 mA scalable 420 mA scalable anal		G 1/2 BSPP	SV4204	\$283.00	
240 lpm		420 mA scalable analog (temp)	420 mA scalable analog (flow)	G 1/2 BSPP	SV5204	\$283.00
5100 lpm		analog (temp) (now)	(HOW)	G 3/4 BSPP	SV7204	\$299.00
120 lpm				R 1/2 BSPT	SV4500 🏵	\$283.00
240 lpm	-1090 °C	PNP/NPN switching or frequency (flow)	PNP/NPN switching or frequency (flow or temp)	R 1/2 BSPT	SV5500 🏵	\$283.00
5100 lpm		equeey (novv)	rrequerity (now or terrip)	R 3/4 BSPT	SV7500 🏖	\$299.00
120 lpm				R 1/2 BSPT	SV4504	\$283.00
240 lpm	-1090 °C	420 mA scalable analog (temp)	420 mA scalable analog (flow)	R 1/2 BSPT	SV5504	\$283.00
5100 lpm		analog (temp)	(HOVV)	R 3/4 BSPT	SV7504	\$299.00

#### **Optional Accessories**

Туре	Description	Part No.	List Price (1-pc.)
	Mounting plate	E40249	\$6.00
	LineRecorder Device, software for parameter setting (requires E30390 cable)	QA0011	\$110.00
0-10	USB IO-Link master cable for parameter setting	E30390	\$367.00
•	Memory plug to store sensor's parameters for easy upload without a computer	E30398	\$51.00

### For more information on IO-Link, see pages 6 - 21.

#### **Cordsets**

Туре	Description	Part No.	List Price (1-pc.)
	M12 Micro DC, 2 m, PUR cable	EVC001	\$11.00
<b>6</b>	M12 Micro DC, 5 m, PUR cable	EVC002	\$15.00
-	M12 Micro DC, 2 m, PUR cable	EVC004	\$11.00
	M12 Micro DC, 5 m, PUR cable	EVC005	\$15.00

#### **Technical Specs**

Operating voltage: Current consumption Accuracy flow measurement Accuracy temperature monitoring Medium temperature Protection rating Max. pressure Wetted parts

18...30 V DC typ. 25 (at 24 V) mA 2 % of full range ± 1.8 °F (1 °C) 14...194 °F (-10...90 °C) IP 65 / IP 67 175 psi 316L stainless steel, PTFE, PA6T, PPS, FKM



S		
ĺ		
l		



Pressure



Flow



Level







AS-i



Safety

systems









144 - 155

192 - 207 208 - 225

240 - 251



- Magnetic inductive flow technology provides high-precision measurement of all conductive media up to 160 gpm
- Additional features such as plug-and-play replacement, real-time recipe changes and diagnostic feedback
- Digital transmission of three process values: flow rate, flow volume and temperature
- Compact, in-line stainless steel housing with NPT connection fits up to 2" pipes
- 4-digit numeric display indicates flow rate, total volume and temperature
- No compromise in quality high performance at a great price


### The next generation of magmeters from ifm

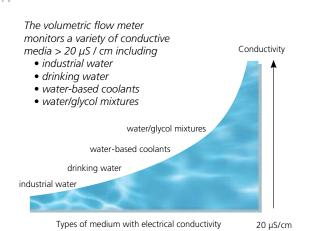


ifm's SM Series Magmeter is designed to reliably detect the flow rate of conductive media up to 160 gallons per minute. The stainless steel, mechanically-robust design mounts directly in-line providing a compact, low-profile installation for process control.

A 4-digit numeric display with pushbutton setup simultaneously indicates flow rate, fluid tempera-


ture and total volume. Simple to setup and easy to install, the SM is a reliable alternative to traditional flow meters and mechanical flow switches.





#### **Typical applications**

- Flow and temperature monitoring through heat exchangers
- Guard welding equipment against loss of cooling water
- Batching applications
- Totalize flow of process water
- Pump run dry protection







Measuring Range (Flow)	Measuring Range (Temperature)	Output 1	Output 2	Display Units Available	Empty Pipe Detection	Process Connection	Part No.	List Price (1-pc.)		
06.6 gpm	_	PNP / NPN				1/2" NPTF	SM6601 🗞	\$513.00		
013.2 gpm	-4176 °F	Switching or pulse	PNP / NPN Switching or	gpm, gph, gal, °F	No	3/4" NPTF	SM7601 🏵	\$617.00		
026.4 gpm	-	(flow)	420 mA / 010 V DC Scaleable analog			1" NPTF	SM8601 🗞	\$719.00		
080 gpm		PNP / NPN Switching,	(flow or temperature)		ching, (flow or temperature)		Yes	1-1/2" NPTF	SM9601 🏵	\$961.00
0160 gpm	– -4176 °F	pulse or frequency (flow)		gpm, gph, gal, °F	162	2" NPTF	SM2601 🏵	\$999.00		
013.2 gpm		420 mA 420 mA		3/4" NPTF	SM7604	\$617.00				
026.4 gpm	-4176 °F		420 mA	gpm, gph, lpm, m³/h, °F, °C	No	1" NPTF	SM8604	\$719.00		
080 gpm		Scaleable analog ( temperature)	Scaleable analog (flow)			1-1/2" NPTF	SM9604	\$961.00		
0160 gpm					Yes	2" NPTF	SM2604	\$999.00		

#### **Optional Accessories**

Туре	Description	Part No.	List Price (1-pc.)
	LineRecorder Device, software for parameter setting (requires E30390 cable)	QA0011	\$110.00
0-10	USB IO-Link master cable for parameter setting	E30390	\$367.00
-	Memory plug to store sensor's parameters for easy upload without a computer	E30398	\$51.00

#### Cordsets

Туре	Description	Part No.	List Price (1-pc.)
	M12 Micro DC (4-pin) 2 m, PUR	EVC001	\$11.00
0	M12 Micro DC (4-pin) 5 m, PUR	EVC002	\$15.00
100	M12 Micro DC (4-pin) 2 m, PUR	EVC004	\$11.00
	M12 Micro DC (4-pin) 5 m, PUR	EVC005	\$15.00



For more information on IO-Link, see pages 6 - 21.

#### **Technical Specs**

Fluid conductivity  $\geq$  20  $\mu$ S / cm Fluid viscosity ≤ 70 cSt at 104 °F

19...30 VDC (20...30 VDC SMxxx4) Supply voltage

Accuracy (flow)  $< \pm (0.8\%$  measured value + 0.5% of full range)

Repeatability (flow) ± 0.2% of full range Response time (flow) < 150 msec Accuracy (temperature) ± 4.5 °F (2.5 °C) Response time (temperature) T09 = 30 sec Pressure rating 232 psi (16 bar)

316L stainless steel, PEEK™, FKM Wetted parts

Protection rating







Pressure



Flow



Level





AS-i



Safety

systems



















144 - 155

192 - 207 208 - 225

240 - 251



- Magnetic inductive flow technology provides high-precision measurement of all conductive media up to 160 gpm
- Additional features such as plug-and-play replacement, real-time recipe changes and diagnostic feedback
- Digital transmission of three process values: flow rate, flow volume and temperature
- Compact, in-line stainless steel housing fits up to 2" pipes
- 4-digit numeric display indicates flow rate, total volume and temperature
- No compromise in quality high performance at a great price


### The next generation of magmeters from ifm

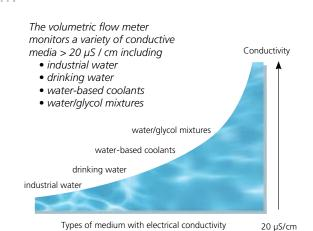


ifm's SM Series Magmeter is designed to reliably detect the flow rate of conductive media up to 160 gallons per minute. The stainless steel, mechanically-robust design mounts directly in-line providing a compact, low-profile installation for process control.

A 4-digit numeric display with pushbutton setup simultaneously indicates flow rate, fluid tempera-


ture and total volume. Simple to setup and easy to install, the SM is a reliable alternative to traditional flow meters and mechanical flow switches.





#### **Typical applications**

- Flow and temperature monitoring through heat exchangers
- Guard welding equipment against loss of cooling water
- Batching applications
- Totalize flow of process water
- Pump run dry protection







Measuring Range (Flow)	Measuring Range (Temperature)	Output 1	Output 2	Display Units Available	Empty Pipe Detection	Part No.	List Price (1-pc.)	
53000 ml/min		PNP / NPN Switching	N.O. / N.C. programmable	ml/min, l/h, l, m³, °	C N.	SM4000 <b>⊗</b>	\$530.00	
53000 ml/min	-2080 °C	or pulse (flow)	or analog 420 mA 0 10 V scaleable	111/111111, 1/11, 1, 1112,	C No	SM4100 <b>❷</b>	\$530.00	
06.6 gpm			PNP / NPN Switching			SM6001 🗞	\$536.00	
013.2 gpm	-4176 °F	PNP / NPN Switching or pulse (flow)	420 mA / 010V Scaleable analog	gpm, gph, gal, °F	No	SM7001 🗞	\$644.00	
026.4 gpm		•	(flow or temperature)			SM8001 🗞	\$751.00	
025 l/min	-2080 °C		PNP / NPN Switching	lpm, m³/h, L, °C			SM6000 🏵	\$536.00
050 l/min		PNP / NPN Switching or pulse (flow)	420 mA / 010V Scaleable analog		No	SM7000 🗞	\$644.00	
0100 l/min		(flow or temperature			SM8000 🗞	\$751.00		
025 l/min		420 mA	420 mA	lpm, m³/h, gpm, gph, °C, °F		SM6004	\$536.00	
050 l/min	-2080 °C	-2080 °C Scaleable analog Scaleable analog	Scaleable analog		No	SM7004	\$644.00	
0100 l/min		(temperature)	(flow)			SM8004	\$751.00	
080 gpm	4.75.05					SM9001 🏵	\$971.00	
0160 gpm	-4176 °F	PNP / NPN Switching /	PNP / NPN Switching 420 mA / 010V	gpm, gph, gal, °F	Yes	SM2001 🏵	\$1059.00	
0300 l/min		pulse / frequency (flow)	Scaleable analog (flow or temperature)	l	163	SM9000 <b>҈</b>	\$971.00	
0600 l/min	-2080 °C		. ,	lpm, m³/h, L, °C		SM2000 <b>♦</b>	\$1059.00	
0300 l/min	-4176 °F	420 mA	420 mA	lpm, m³/h, gpm,	.,	SM9004	\$971.00	
0600 l/min		Scaleable analog (temperature)	Scaleable analog (flow)	gph, °C, °F	Yes	SM2004	\$1059.00	

#### Required Accessories (2 adapters per package)

Туре	Description	Use With	Part No.	List Price (1-pkg.)
風風	1/2" NPT adapter	SM6	E40200	\$58.00
	1/2" NPT adapter	SM7	E40191	\$58.00
	1/2" NPT adapter	SM8	E40192	\$58.00
	3/4" NPT adapter	SM8	E40193	\$58.00
	1-1/2" NPT adapter	SM2 and SM9	E40229	\$122.00
<b>A A</b> 0	2" NPT adapter	SM2 and SM9	E40228	\$122.00
3.5	1/4" NPT adapter	SM4	US0059	\$30.00

#### **Technical Specs**

Fluid conductivity Fluid viscosity Supply voltage Accuracy (flow) Repeatability (flow)  $\geq$  20  $\mu$ S / cm ≤ 70 cSt at 104 °F

19...30 VDC (20...30 VDC SMxxx4)

 $< \pm (0.8\%$  measured value + 0.5% of full range) ± 0.2% of full range

### **Optional Accessories and Cordsets**

Туре	Description	Part No.	List Price (1-pc.)
	LineRecorder Device, software for parameter setting (requires E30390 cable)	QA0011	\$110.00
0-10	USB IO-Link master cable for parameter setting	E30390	\$367.00
-	Memory plug to store sensor's parameters for easy upload without a computer	E30398	\$51.00
	M12 Micro DC (4-pin) 2 m, PUR	EVC001	\$11.00
On the second	M12 Micro DC (4-pin) 5 m, PUR	EVC002	\$15.00
6	M12 Micro DC (4-pin) 2 m, PUR	EVC004	\$11.00
	M12 Micro DC (4-pin) 5 m, PUR	EVC005	\$15.00

Response time (flow) Accuracy (temperature) Response time (temperature) T09 = 30 secPressure rating

Wetted parts Protection rating

< 150 msec ± 4.5 °F (2.5 °C) 232 psi (16 bar)

316L stainless steel, PEEK™, FKM

RF identification

Safety Pressure



Flow



192 - 207

Level



Temperature



AS-i



Safety

systems





Diagnostic



Power





products





















264 - 277

144 - 155

208 - 225

240 - 251



- Simultaneously monitors flow rate, fluid temperature and totals liquid volume
- Monitors water, glycol and oil up to 53 gpm
- Integrated display with pushbutton setup
- Ultrasonic sensing principle uses no moving parts
- Selectable outputs for switching, totalizer and pulse

### ifm's in-line flow meter provides accurate feedback for your critical flow applications



The SU Ultrasonic Flow meter is designed to simultaneously monitor flow rate, detect fluid temperature and provide a totalizer function for a variety of flow applications. With its compact design, the ultrasonic flow meter is intended for small diameter pipes – 1" or less.

The meter provides a four-digit numeric display of the liquid's flow rate (gal/min or I/ min), total quantity accumulated (gallons or liters), and medium temperature (°F or °C). The setpoints are established

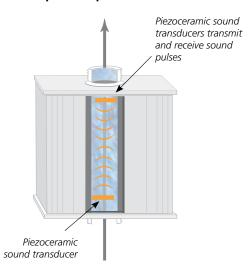
through a simple pushbutton setup. The meter can be programmed to provide switching output (flow rate and/or temperature), pulse output (flow volume), or analog output (flow rate or temperature).

#### **Batching applications**

The ultrasonic flow meter has the capability to count the number of gallons of fluid. In addition to the totalizer display, the meter provides a pulse output for each gallon (or liter).



#### SU Ultrasonic Flow Meter-**Principle of Operation**



Ultrasonic technology is based on the differential transit time principle. Sound pulses are alternately emitted and detected with and against the direction of flow using piezoceramic sound transducers. The flow rate is calculated from the difference of the transit time.

2D/3D Cvlinder / valve Photoelectrics/ Distance / Encoders / Company 🔕 IO-l ink Inductive Capacitive Ultrasonic lasers/fiber optics Application specific Speed monitors inspection 22 - 55 56 - 61 72 - 111 112 - 117 118 - 119 120 - 127 128 - 143





Measuring Range (Flow)	Output 1	Output 2	Measuring Range (Temperature)	Display Units Available	Part No.	List Price (1-pc.)
013.2 gpm		PNP / NPN Switching /			SU7001	\$739.00
026.4 gpm	PNP / NPN Switching or pulse (flow)	Switching 420 mA / 010V	14176 °F	gpm, gph, gal, °F	SU8001	\$763.00
053 gpm	(flow or temperature)			SU9001	\$1,320.00	
050 lpm	PNP / NPN Switching / PNP / NPN Switching 420 mA / 010V or pulse (flow) Scaleable analog (flow or temperature)	PNP / NPN Switching /		lpm, m³/h, L, °C	SU7000	\$739.00
0100 lpm		Scaleable analog	-1080 °C		SU8000	\$801.00
0200 lpm			SU9000	\$1,320.00		
0200 lpm	420 mA Scaleable analog (temperature)	420 mA Scaleable analog (flow)	14176 °F (-1080 °C)	lpm, m³/h, gpm, gph, °C, °F	SU9004	\$1,320.00

#### Required Accessories (2 adapters per package)

Туре	Description	Use With	Part No.	List Price (1-pkg.)
	1/2" NPT adapter	SU7	E40191	\$58.00
A.A.	1/2" NPT adapter	SU8	E40192	\$58.00
0	3/4" NPT adapter	SU8	E40193	\$58.00
	1" NPT female adapter	SU8	US0041	\$54.00
	1" NPT adapter	SU9	E40206	\$223.00

Adapter material: 316 stainless steel

#### **Optional Accessories and Cordsets**

Туре	Description	Part No.	List Price (1-pc.)
	SU mounting bracket	E40166	\$27.00
	M12 Micro DC (4-pin) 2 m, PUR	EVC001	\$11.00
	M12 Micro DC (4-pin) 5 m, PUR	EVC002	\$15.00
	M12 Micro DC (4-pin) 10 m, PUR	EVC003	\$19.00
	M12 Micro DC (4-pin) 2 m, PUR	EVC004	\$11.00
1	M12 Micro DC (4-pin) 5 m, PUR	EVC005	\$15.00
	M12 Micro DC (4-pin) 10 m, PUR	EVC006	\$19.00



Can't find the right sensor for your application, call 800-441-8246 or visit www.ifm.com/us

#### **Technical Specs**

Supply voltage: 19...30 VDC Maximum load current: 2 x 250 mA

Accuracy (flow): SU7, SU8, SU9: ±3% of measured value + 0.2% of full range (water) SU7 and SU8: ±5% of measured value + 0.5% of full range (oil and glycol)

SU9: ±8% of measured value + 0.5% of full range (oil and glycol)

Repeatability (flow): SU7, SU8: 0.2% of full range SU9: 0.5% of full range

Response time (flow): < 0.25 sec

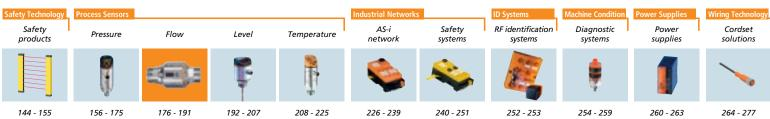
Load resistance for analog output:  $4...20 \text{ mA: } \max 500\Omega / 0...10V: \min. 2,000\Omega$ 

Pressure rating: 232 psi (16 bar)

Wetted parts: Stainless steel (316L); FKM; PES (Ultrason 2010); Centellen 200

Protection rating: IP67







- Accurate point-level indication of liquids and solids with low dielectric constant (e.g. oils, plastic pellets)
- Additional features such as plug-and-play replacement, real-time recipe changes and diagnostic feedback
- **♦** Continuous digital transmission of capacitance value with IO-Link
- Senses level through mounting well, sight glass, plastic tank or by direct contact with media
- Sensor offers superior immunity to electrical noise
- Broad range of mounting well accessories

### Reliable point-level detection with pushbutton teach function



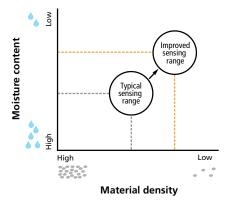
ifm point-level sensors provide accurate level detection of solid and liquid materials. A ring LED display provides output status indication that is visible from long distances.

#### **Pushbutton teach function**

The KI and KG Series point-level sensors feature a two pushbutton teach function that calibrates the proper setpoint value and simplifies the setup process. The sensor is quickly and easily adjusted for a specific application. The integrated microprocessor automatically balances the sensitivity to provide the safest operating condition.


#### Improved noise immunity

ifm's patented "charge balance" circuit design for level sensors offers reliable noise immunity and enables ifm level sensors to perform effectively in high noise level environments.



Plastic materials are now being dried at higher temperatures producing very low moisture content. The resulting materials can cause sensing problems for traditional capacitive level sensors.

ifm's capacitive level sensors incorporate sensing electrodes and patented circuitry to detect low-moisture, low-density materials. Combined, these innovations enable the sensors to perform in today's plastic processing applications.







Output Function	Housing Diameter	Sensing Face Temperature	Sensor Connection	Part No.	List Price (1-pc.)
DC units DC					
PNP / NPN - N.O. / N.C.	30 mm	-13230 °F (-25110 °C)	M12 Micro DC	KI5082 🏵	\$133.00
PNP - N.O. / N.C.	30 mm	-13230 °F (-25110 °C)	M12 Micro DC	KI5083 🏵	\$131.00
PNP / NPN - N.O. / N.C.	18 mm	-13230 °F (-25110 °C)	M12 Micro DC	KG5065 🏵	\$169.00
PNP - N.O. / N.C.	18 mm	-13230 °F (-25110 °C)	M12 Micro DC	KG5066 <b>⊘</b>	\$169.00
AC units AC					
N.O. / N.C.	30 mm	-13230 °F (-25110 °C)	1/2" Micro AC	KI0054	\$166.00
N.O. / N.C.	18 mm	-13230 °F (-25110 °C)	1/2" Micro AC	KG0016	\$166.00

#### **Optional Accessories**

Туре	Description	Part No.	List Price (1-pc.)
	3/4" NPT Mounting adapter, PTFE (KG series 18 mm housing)	U10000	\$46.00
	1-1/4" NPT Mounting adapter, PTFE (KI series 30 mm housing)	U10003	\$48.00
	1/2" OD 3/4" OD Sight glass mounting set, Delrin (KI series 30 mm housing)	U20213	\$38.00
	LineRecorder Device, software for parameter setting (requires E30390 cable)	QA0011	\$110.00
0-10	USB IO-Link master cable for parameter setting	E30390	\$367.00
-	Memory plug to store sensor's parameters for easy upload without a computer	E30398	\$51.00

#### **Cordsets**

Туре	Description	Part No.	List Price (1-pc.)
	M12 Micro DC (4-pin) 2 m, PUR	EVC001	\$11.00
	M12 Micro DC (4-pin) 5 m, PUR	EVC002	\$15.00
	M12 Micro DC (4-pin) 10 m, PUR	EVC003	\$19.00
	M12 Micro DC (4-pin) 2 m, PUR	EVC004	\$11.00
-	M12 Micro DC (4-pin) 5 m, PUR	EVC005	\$15.00
	M12 Micro DC (4-pin) 10 m, PUR	EVC006	\$19.00
-	1/2" Micro AC 2 m, PVC	E18212	\$15.00
0	1/2" Micro AC 5 m, PVC	E18213	\$19.00
	1/2" Micro AC 2 m, PVC	E18214	\$15.00
	1/2" Micro AC 5 m, PVC	E18215	\$19.00

For more information on IO-Link, see pages 6 - 21.

#### **Technical Specs**

DC units 10...36 VDC

Supply voltage: Maximum load current: 200 mA Voltage drop: Current consumption: Leakage current: Housing material:

<2.5 V <20 mA N.A.

Plastic (PBT, PC and TPE)

Protection rating: IP65 / IP67 AC/DC units

20...250 VDC / 30...250 VAC 150 mA @ 40 °C

< 10 V N.A.

1.7 mA @ 110 V AC Plastic (PBT, PC and TPE)

IP65 / IP67

#### Simple and comprehensive website Data sheets, application examples, software downloads, virtual product demos... just one click away. Place orders, tech support 800-441-8246



Shop for products online Easy ordering via eShop

Safety Technology	Process Sensors				Industrial Networks	s	ID Systems	Machine Condition	Power Supplies	Wiring Technology
Safety products	Pressure	Flow	Level	Temperature	AS-i network	Safety systems	RF identification systems	Diagnostic systems	Power supplies	Cordset solutions
			F			<b>&amp;</b>		•		
144 - 155	156 - 175	176 - 191	192 - 207	208 - 225	226 - 239	240 - 251	252 - 253	254 - 259	260 - 263	264 - 277



- No moving parts for reliable point-level indication
- Additional features such as plug-and-play replacement, real-time recipe changes and diagnostic feedback
- Easy setpoint adjustment with multi-turn potentiometer
- Senses level through mounting well, sight glass, plastic tank or by direct contact with media
- Sensor offers superior immunity to electrical noise

### Point-level sensor with easy setpoint adjustment saves time!



**NEW!** ifm's KI6000 and KG6000 point-level sensors provide accurate level detection of solid and liquid materials. A unique 11-LED bar display indicates power and output and alerts the user if conditions have changed, build-up is occurring or if more material needs to be delivered.

The setup process is simplified by using a potentiometer to select a normally open or normally closed output and to adjust sensitivity for your application.

#### Reliable level detection

ifm offers a variety of point-level sensors to fit your application. Standard housings are available with AC or DC voltage and various

connections. Using capacitive technology, they feature a potentiometer that adjusts the sensitivity of the sensors for a specific application. LEDs provide power and output indication. LEDs can alert if conditions have changed, buildup is occurring, or if more materials need to be delivered.

#### Improved noise immunity

ifm's patented "charge balance" circuit design for level sensors offers reliable noise immunity and enables ifm level sensors to perform effectively in high noise environments.



The KI and KG sensors detect granulars such as plastic regrind.



Using a mounting well, the sensor detects the level of liquid.



Company

🔕 IO-l ink



22 - 55

Inductive



56 - 61



Cvlinder / valve







118 - 119

Encoders / Speed monitors













72 - 111

Photoelectrics/



112 - 117

Distance /





120 - 127 128 - 143

194



Output Function	Housing Diameter	Sensing Face Temperature	Electrical Connection	Supply Voltage	Part No.	List Price (1-pc.)
DC units DC						
NEW! PNP, N.O. / N.C.	30 mm	-13176 °F (-2580 °C)	M12 connector	1036 VDC	KI6000 🍣	\$99.00
PNP, N.O. / N.C.	30 mm	-13176 °F (-2580 °C)	0.1 m pigtail with M12 micro DC	1036 VDC	KI5209	\$132.00
NPN, N.O. / N.C.	30 mm	-13176 °F (-2580 °C)	0.1 m pigtail with M12 micro DC	1036 VDC	KI5210	\$132.00
PNP, N.O.	18 mm	-13176 °F (-2580 °C)	Prewired, 2 m cable	1036 VDC	KG5043	\$199.00
PNP, N.C.	18 mm	-13176 °F (-2580 °C)	Prewired, 2 m cable	1036 VDC	KG5044	\$199.00
EW! PNP, N.O.	18 mm	-13176 °F (-2580 °C)	M12 connector	1036 VDC	KG6000 🏵	\$99.00
AC units AC N.O.	30 mm	-13158 °F (-2570 °C)	Prewired, 2 m cable	20250 VAC	KI0202	\$159.00
N.C.	30 mm	-13158 °F (-2570 °C)	Prewired, 2 m cable	20250 VAC	KI0203	\$159.00
N.O. / N.C.	30 mm	-13158 °F (-2570 °C)	Terminal chamber	20250 VAC	KI0205	\$171.00
N.O. / N.C.	30 mm	-13158 °F (-2570 °C)	0.1 m pigtail with 1/2" Micro AC	20250 VAC	KI0206	\$159.00
N.O. / N.C.	30 mm	-13158 °F (-2570 °C)	0.1 m pigtail with 1/2" Micro AC	20250 VAC	KI0207	\$159.00
N.O.	18 mm	-13158 °F (-2570 °C)	Prewired, 2 m cable	20250 VAC	KG0009	\$178.00
N.C.	18 mm	-13158 °F (-2570 °C)	Prewired, 2 m cable	20250 VAC	KG0010	\$178.00
N.O. / N.C.	18 mm	-13158 °F (-2570 °C)	Terminal chamber	20250 VAC	KG0008	\$178.00

#### **Optional Accessories**

Туре	Description	Part No.	List Price (1-pc.)
	3/4" NPT Mounting adapter, PTFE (KG series 18 mm housing)	U10000	\$46.00
	1-1/4" NPT Mounting adapter, PTFE (KI series 30 mm housing)	U10003	\$48.00
4	1/2" OD 3/4" OD Sight glass mounting set, Delrin (KI series 30 mm housing)	U20213	\$38.00

#### **Technical Specs**

DC sensors

Maximum load current: 250 mA, 500 mA (KI6000, KG6000)

Voltage drop: <2.5

Protection rating: IP65 (KI020x, KI520x, KI6000, KG6000), IP67 (KI6000, KG000x, KG504x, KG6000), IP69K (KI6000, KG6000)

AC sensors

Maximum load current: 250 mA @ 50 °C (KI020x), 350 mA @ 50°C (KG00xx)

Min. load current: 5 mA (KI020x), 4 mA (KG00xx)

Leakage current: <2.5 mA @ 250 VAC), <1.7 mA @ 110 VAC) Voltage drop: <10 VAC (KI020x), <6 VDC (KG00xx)

Protection rating: IP65

#### **Cordsets**

Туре	Description	Part No.	List Price (1-pc.)
-	1/2" Micro AC 2 m, PVC	E18212	\$15.00
-	1/2" Micro AC 5 m, PVC	E18213	\$19.00
	1/2" Micro AC 2 m, PVC	E18214	\$15.00
Man 3	1/2" Micro AC 5 m, PVC	E18215	\$19.00
	M12 Micro DC (4-pin) 2 m, PUR	EVC001	\$11.00
0	M12 Micro DC (4-pin) 5 m, PUR	EVC002	\$15.00
	M12 Micro DC (4-pin) 2 m, PUR	EVC004	\$11.00
2	M12 Micro DC (4-pin) 5 m, PUR	EVC005	\$15.00





Pressure



Flow



Level







Safety



RF identification



Diagnostic





Cordset

144 - 155

156 - 175 176 - 191

192 - 207

208 - 225

226 - 239 240 - 251

252 - 253

254 - 259





- Detects bulk materials or liquids through non-metallic materials such as plastic and glass
- Additional features such as plug-and-play replacement, real-time recipe changes and diagnostic feedback
- Continuous digital transmission of capacitance value with IO-Link
- Sensor offers low-profile mounting less than 15 mm high provides same sensing range as traditional 30 mm tubular sensor
- Mounts on a flat surface, sight glass, plastic tube, or bypass pipe using brackets or cable ties
- Several models offer auto detection of PNP or NPN output loads

# KQ Series point-level sensor with simple pushbutton setup

The KQ capacitive point-level sensor offers low-profile mounting for level sensing applications. The sensor detects bulk materials or liquids through non-metallic materials such as plastic and glass. The compact sensor is only 14 mm high and has the same sensing range as a traditional 30mm tubular sensor.


Application parameters are quickly set up with the sensor's pushbuttons. The sensor's teach function eliminates difficult sensitivity adjustments. Several models offer automatic detection of the PNP or NPN output loads. ifm's patented "charge balance" circuit design provides reliable noise immunity and enables the sensor to reliably perform in high noise level environments.

The sensor mounts on a flat surface, sight glass, plastic tube, or bypass pipe using brackets or cable ties. The 3-wire DC sensors are available in three models: 2m cabled, pigtail with M8 connector, and pigtail with M12 connector.

# Detects bulk materials and liquids through non-metallic materials



Detection of liquids on a bypass tube.







Outputs	Operating Voltage	Max. Load Current	Supply Current	Voltage Drop	Sensor Connection	Part No.	List Price (1-pc.)
PNP / NPN, N.O. / N.C.	1030 VDC	100 mA	17 mA	2.5 V	2m PVC cable	KQ6001 🗞	\$100.00
PNP, N.O. / N.C.	1030 VDC	100 mA	17 mA	2.5 V	2m PVC cable	KQ6002 🗞	\$100.00
PNP / NPN, N.O. / N.C.	1030 VDC	100 mA	17 mA	2.5 V	40 mm PVC pigtail with M8 Pico DC	KQ6003 🗞	\$99.00
PNP, N.O. / N.C.	1030 VDC	100 mA	17 mA	2.5 V	40 mm PVC pigtail with M8 Pico	KQ6004 🗞	\$99.00
PNP, N.O. / N.C.	1030 VDC	100 mA	17 mA	2.5 V	100 mm PVC pigtail with M12 Micro DC	KQ6005 🏖	\$108.00

#### **Mounting Accessories**

Туре	Description	Part No.	List Price (1-pc.)
$\bigcirc$	Mounting straps (set of 5)	E10880	\$7.00
<i>Q</i>	Mounting adapter for strap mounting	E12153	\$7.00

#### **Cordsets**

Туре	Description	Part No.	List Price (1-pc.)
	M12 Micro DC (4-pin) 2 m, PUR	EVC001	\$11.00
0	M12 Micro DC (4-pin) 5 m, PUR	EVC002	\$15.00
	M12 Micro DC (4-pin) 10 m, PUR	EVC003	\$19.00
	M8 Pico DC (4-pin) 2 m, PUR cable	EVC150	\$15.00
	M8 Pico DC (4-pin) 5 m, PUR cable	EVC151	\$18.00

#### **Optional Accessories**

optional /			
	LineRecorder Device, software for parameter setting (requires E30390 cable)	QA0011	\$110.00
0-10	USB IO-Link master cable for parameter setting	E30390	\$367.00
•	Memory plug to store sensor's parameters for easy upload without a computer	E30398	\$51.00


For more information on IO-Link, see pages 6 - 21.

#### **Technical Specs**

Dimensions: Ambient temperature: Housing materials: Protection rating:

48 x 20 x 14 mm -13...176 °F (-25...80 °C) Plastic (PBT, TPE-U and PC) IP65/IP67










- Protects against overflow in fluid sensing applications
- Capacitive sensing principle with no moving parts
- Polypropylene housing resistant to most chemicals
- Top-down mounting and simple setup with two pushbuttons
- Available in four lengths with adjustable insertion depths

### New generation of overflow level sensors



The LI Series level sensor offers reliable limit level detection in tanks, indicating high or low level of hydraulic oils and coolants. They may also be used to monitor the minimum level, leakage or overflow of tanks.


The sensor can be used as an independent overflow protection device or with other level sensors for added security against overflow.

The sensor's 16mm diameter probe is inserted directly into the fluid and is highly resistant to aggressive oils and lubricants. Setup and adjustment is easy using the sensor's "output on - output off" pushbutton teach function without removing the sensor from the process.

#### **Pushbutton setup**



The operating concept enables setting and adjustment of the output function via two pushbuttons. Deposits can be suppressed during operation without carrying out a new adjustment.





Output	Probe Length	Active Sensing Area (from bottom of probe)	Process Connection	Medium Temperature Range	Part No.	List Price (1-pc.)
PNP, N.O. / N.C.	132 mm	31 mm	See Required Accessories	32149 °F (065 °C)	LI5141	\$173.00
PNP, N.O. / N.C.	273 mm	31 mm	See Required Accessories	32149 °F (065 °C)	LI5142	\$179.00
PNP, N.O. / N.C.	481 mm	31 mm	See Required Accessories	32149 °F (065 °C)	LI5143	\$184.00
PNP, N.O. / N.C.	737 mm	31 mm	See Required Accessories	32149 °F (065 °C)	LI5144	\$191.00

#### **Required Accessories (choose one)**

Туре	Description	Part No.	List Price (1-pc.)
	3/4" NPT adapter	E43012	\$41.00
W	1" NPT adapter	E43013	\$45.00
	G3/4 BSPP adapter	E43003	\$41.00
	G1 BSPP adapter	E43004	\$43.00
	Flange adapter	E43001	\$39.00
9	Weldable adapter	E43002	\$41.00

#### Cordsets

Туре	Description	Part No.	List Price (1-pc.)
	M12 Micro DC (4-pin) 2 m, PUR	EVC001	\$11.00
0	M12 Micro DC (4-pin) 5 m, PUR	EVC002	\$15.00
	M12 Micro DC (4-pin) 10 m, PUR	EVC003	\$19.00
	M12 Micro DC (4-pin) 2 m, PUR	EVC004	\$11.00
0	M12 Micro DC (4-pin) 5 m, PUR	EVC005	\$15.00
	M12 Micro DC (4-pin) 10 m, PUR	EVC006	\$19.00



Can't find the right sensor for your application, call 800-441-8246 or visit www.ifm.com/us

#### **Technical Specs**

Supply voltage: 10...36 VDC Maximum load current: 200 mA Pressure rating: 7 psi

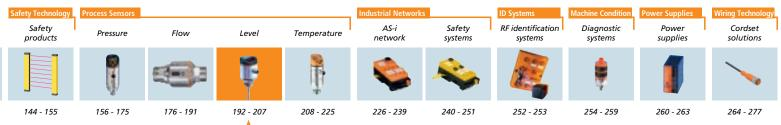
Wetted parts: Polypropylene (PP)

Recommended media: Aqueous coolant, oil, water, water-based media

Operating temperature range: -13...176 °F (-25...80 °C)

Protection rating: IP67







- Point level sensor with the most reliable deposit suppression on the market
- Additional features such as plug-and-play replacement, real-time recipe changes and diagnostic feedback
- Media differentiation is possible via IO-Link
- Plug and play setup with factory media settings for water or oil
- Compact stainless steel housing with IP69K environmental protection
- Robust electronics with high shock and vibration resistance

### Point level sensor reliably suppresses residues, splashes and foam

**NEW!** The LMC family reliably monitors level in a variety of industrial applications including machine tools, wastewater management, hydraulic systems, and pump run dry protection. Additionally, the back thread option provides a top-mount level solution for custom depths.

#### Versatile sensor for all media types

The LMC sensor can be set to detect almost any liquid or viscous media as well as bulk materials. Permanent media temperatures up to 212 °F (100 °C) or heavy adhesion are no problem for the LMC.

Identifying two different types of media is possible due to the two programmable switching outputs. Parameters can be set for each output independently with IO-Link LR device software and USB cable accessory.



The LMC sensor is ideal for pipe level applications and eliminates obstructions in the flow path that reduce throughput.

Photoelectrics/ 2D/3D Cvlinder / valve Distance / Encoders / Company 🔕 IO-l ink Inductive Capacitive Ultrasonic lasers/fiber optics Application specific Speed monitors inspection 22 - 55 56 - 61 72 - 111 112 - 117 118 - 119 120 - 127





Discretion							
Process Connection	Length (mm)	Factory Default Media Setting	Programmable	Medium Temp	Part No.	List Price (1-pc.)	
M12 connector · N.O. / N.C. complem	entary						
1/2" NPT	34	Water-based	Yes	-13212 °F	LMC500 <b>♦</b>	\$145.00	
1/2" NPT	34	Oil-based	Yes	-13212 °F	LMC510 🚷	\$145.00	
1/2" NPT	38	Water-based	Yes	-13212 °F	LMC502 🔇	\$213.00	
G 1/2 BSPP	12	Water-based	Yes	-13212 °F	LMC100 🗞	\$145.00	
G 1/2 BSPP	12	Oil-based	Yes	-13212 °F	LMC110 🚷	\$145.00	
G 1/2 BSPP Thread at the back	21	Water-based	Yes	-13212 °F	LMC400 <b>♦</b>	\$145.00	
G 1/2 BSPP Thread at the back	21	Oil-based	Yes	-13212 °F	LMC410 <b>♦</b>	\$145.00	

#### **Optional Accessories**

Туре	Description	Part No.	List Price (1-pc.)
	Welding adapter for LMC4xx, G 1/2, 316 stainless steel	E43375	\$12.00
	Flat seal for LMC1xx and LMC4xx, pack of 6	E43376	\$4.00
	LR device (supplied on USB flash drive) Software for online and offline parameter setting	QA0011	\$110.00
010	USB IO-Link master cable for parameter setting	E30390	\$367.00
•	Memory plug to store sensor's parameters for easy upload without a computer	E30398	\$51.00

#### **Cordsets**

Type	Description	Part No.	List Price (1-pc.)
	M12 Micro DC (4-pin) 2 m, PUR	EVC001	\$11.00
000	M12 Micro DC (4-pin) 5 m, PUR	EVC002	\$15.00
***	M12 Micro DC (4-pin) 2 m, PUR	EVC004	\$11.00
3	M12 Micro DC (4-pin) 5 m, PUR	EVC005	\$15.00



For more information on IO-Link, see pages 6 - 21.

#### **Technical Specs**

Operating Voltage: 18...30 V DC Current Rating: 100 mA

Housing materials: 316L stainless steel

Materials wetted parts: PEEK, 316L stainless steel, FPM

Protection: IP 68 / IP 69K Ambient temp: -13...185 °F Medium temp: -13... 212 °F



Safety Technology	Process Sensors				Industrial Networks	s	ID Systems	Machine Condition	Power Supplies	Wiring Technology
Safety products	Pressure	Flow	Level	Temperature	AS-i network	Safety systems	RF identification systems	Diagnostic systems	Power supplies	Cordset solutions
			F			<b>&amp;</b>		•		
144 - 155	156 - 175	176 - 191	192 - 207	208 - 225	226 - 239	240 - 251	252 - 253	254 - 259	260 - 263	264 - 277

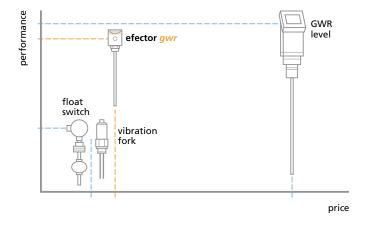


- Ideal for level detection of water-based media in compact tanks
- Additional features such as plug-and-play replacement, real-time recipe changes and diagnostic feedback
- Easy setup and commissioning with IO-Link parameterization
- No moving parts replaces float switches
- Built-in switching and analog output
- Simple mounting with cut-to-length measuring probe

### High performance at a great value

The **efector gwr** provides all of the advantages of reliable level detection using innovative guided wave radar technology at a very low price. Alternative level solutions may offer a lower price but may not perform in challenging applications.

Mechanical float switches can stick in an application due to deposits. Vibration forks offer slightly better performance, but multiple units are required to detect the level of the medium. Traditional GWR level sensors offer an improved performance, but at a very high price point.



#### **Easy installation**




The **efector** *gwr* is directly mounted into the tank via a threaded process connection or metal bracket. Power and output are provided with an M12 connector. If needed, the probe can be cut to length by the user.

#### Longer probe lengths



The LR Series offers long probe lengths for depths up to 63".







Output	Process Connection	Probe Length	Media	Medium Temperature Range	Part No.	List Price (1-pc.)
With 4-digit LED Display						
EW! 420 mA / 010 V and PNP, N.O. / N.C.	3/4" NPT	See required accessories	Water-based solutions	-4212 °F (-20100 °C)	LR2350 🗞	\$525.00
2 x PNP, N.O. / N.C.	3/4" NPT	See required accessories	Water-based solutions	32176 °F (080 °C)	LR7300 🗞	\$441.00
4 x PNP, N.O. / N.C.	3/4" NPT	See required accessories	Water-based solutions	32176 °F (080 °C)	LR8300 📀	\$518.00
420 mA / 010 V and PNP, N.O. / N.C.	3/4" NPT	See required accessories	Water-based solutions	32176 °F (080 °C)	LR3300 🗞	\$526.00
420 mA / 010 V and PNP, N.O. / N.C	G3/4 BSPP	See required accessories	Water-based solutions	-4212 °F (-20100 °C)	LR2050 🍣	\$525.00
2 x PNP, N.O. / N.C.	G3/4 BSPP	See required accessories	Water-based solutions	32176 °F (080 °C)	LR7000 🕙	\$441.00
4 x PNP, N.O. / N.C.	G3/4 BSPP	See required accessories	Water-based solutions	32176 °F (080 °C)	LR8000 🗞	\$518.00
420 mA / 010 V and PNP, N.O. / N.C.	G3/4 BSPP	See required accessories	Water-based solutions	32176 °F (080 °C)	LR3000 🗞	\$526.00
Without Display						
420 mA / 010 V DC	G3/4 BSPP	See required accessories	Water-based solutions	32176 °F (080 °C)	LR9020 🔇	\$386.00

#### **Required Accessories (choose one)**

Туре	Description	Part No.	List Price (1-pc.)
	240 mm Sensing probe, 316 SS	E43203	\$19.00
	450 mm Sensing probe, 316 SS	E43204	\$31.00
	700 mm Sensing probe, 316 SS	E43205	\$42.00
	1000 mm Sensing probe, 316 SS	E43207	\$68.00
	1200 mm Sensing probe, 316 SS	E43208	\$79.00
	1400 mm Sensing probe, 316 SS	E43209	\$94.00
	1600 mm Sensing probe, 316 SS	E43210	\$110.00
	2000 mm Sensing probe, 316 SS for LR2xxx	E43353	\$105.00

#### **Optional Accessories**

Туре	Description	Part No.	List Price (1-pc.)
600	Mounting flange, 3/4" NPT	E43206	\$48.00
	Mounting flange, G3/4 BSPP	E43201	\$48.00
	LineRecorder Device, software for parameter setting (requires E30390 cable)	QA0011	\$110.00
0-10	USB IO-Link master cable for parameter setting	E30390	\$367.00
•	Memory plug to store sensor's parameters for easy upload without a computer	E30398	\$51.00

#### **Cordsets**

Туре	Description	Part No.	List Price (1-pc.)
	M12 Micro DC (4-pin) 2 m, PUR	EVC001	\$11.00
	M12 Micro DC (4-pin) 5 m, PUR	EVC002	\$15.00
<b>W</b>	M12 Micro DC (4-pin) 10 m, PUR	EVC003	\$19.00
	M12 Micro DC (4-pin) 2 m, PUR	EVC004	\$11.00
<b>1</b>	M12 Micro DC (4-pin) 5 m, PUR	EVC005	\$15.00
	M12 Micro DC (4-pin) 10 m, PUR	EVC006	\$19.00
4	M12 Micro DC (8-pin) 2 m, PUR (for LR8)	E11231	\$29.00
	M12 Micro DC (8-pin) 5 m, PUR (for LR8)	E11232	\$36.00
<b>30.</b>	T-splitter (8-pin female M12 to two 4-pin male M12)	E11627	\$55.00

#### **Technical Specs**

Supply voltage: 18...30 VDC Maximum load current: 200 mA per output Pressure rating: -14.5...58 psi (-1...4 bar) ±0.6" +0.5% of full range Accuracy:  $(\pm 1.5 \text{ cm} + 0.5\% \text{ of full range})$ 

Repeatability: ±0.2" (±0.5 cm)

316 stainless steel, PTFE, NBR, FKM Wetted parts: Protection rating: IP67, IP169K (LR2350, LR2050, LR9020)

For more information on IO-Link, see pages 6 - 21.





Pressure



Flow





Level





AS-i



Safety



RF identification





Diagnostic

systems



Power



Cordset

144 - 155

192 - 207

208 - 225

240 - 251



- Modular level sensor is ideal for level detection of oils or water-based media in compact tanks
- Additional features such as plug-and-play replacement, real-time recipe changes and diagnostic feedback
- Easy setup and commissioning with IO-Link parameterization
- Stainless steel housing with no moving parts that can stick is an ideal alternative to float switches
- Built-in switching and analog output
- Simple mounting with cut-to-length measuring probe



# Reliable level detection for oils or water-based media

#### Versatile level sensor for harsh applications

The LR Series level sensor's measuring principle uses guided wave radar technology to detect liquid level in applications such as parts cleaning, coolant monitoring, water treatment, hydraulic power units and hot glue in corrugated cardboard manufacturing. This technology enables a powerful signal and the ability to suppress foam and buildup that causes false triggers.

#### Quick and easy installation

The modular design consists of a compact, 316 stainless

steel sensor housing with digital display, pushbutton setup and stainless steel measuring probe that easily attaches to the sensor housing. A wide variety of common adapters and probe lengths are available. Probes can be cut to fit any custom length.

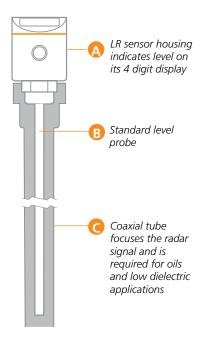
To monitor oil and low-dielectric fluids, a coaxial tube is required that slips over the probe and provides a direct 3/4" NPT (or G3/4 BSPP) process connection.


#### **Resistant construction materials**

The one-piece, completely welded LR2050 sensor eliminates moisture ingress and has a high protection rating of IP 69K. Parameters are easily set by using the sensor's pushbutton menu, ifm's LineRecorder software or IO-Link.

ifm's LR Series continuous level sensor has no moving parts to stick and break, withstands the harshest of environments and provides long life-in-application.

# Modular level system is easy to install









LR Level Sensor					
Output	Display	Media	Medium Temperature Range	Part No.	List Price (1-pc.)
420 mA and PNP / NPN switching	4 digit LED	Oil and water-based solutions	-4212 °F (-20100 °C)	LR2050 🔇	\$525.00
2 x PNP, N.O. / N.C.	4 digit LED	Oil and water-based solutions	32176 °F (080 °C)	LR7000 🏖	\$441.00
4 x PNP, N.O. / N.C.	4 digit LED	Oil and water-based solutions	32176 °F (080 °C)	LR8000 🏵	\$518.00
420 mA / 010 V and PNP, N.O. / N.C.	4 digit LED	Oil and water-based solutions	32176 °F (080 °C)	LR3000 🏖	\$526.00
420 mA / 010 V DC	No display	Oil and water-based solutions	32176 °F (080 °C)	LR9020 🔇	\$386.00

#### Required Accessory - Probe (choose one)

Туре	Description	Part No.	List Price (1-pc.)
	240 mm Probe, 316 SS	E43203	\$19.00
	450 mm Probe, 316 SS	E43204	\$31.00
	700 mm Probe, 316 SS	E43205	\$42.00
	1000 mm Probe, 316 SS	E43207	\$68.00
	1200 mm Probe, 316 SS	E43208	\$79.00
	1400 mm Probe, 316 SS	E43209	\$94.00
	1600 mm Probe, 316 SS	E43210	\$110.00
	2000 mm Probe, 316 SS for LR2xxx	E43353	\$105.00

#### **Cordsets**

Туре	Description	Part No.	List Price (1-pc.)
	M12 Micro DC (4-pin) 2 m, PUR	EVC001	\$11.00
	M12 Micro DC (4-pin) 5 m, PUR	EVC002	\$15.00
0	M12 Micro DC (4-pin) 10 m, PUR	EVC003	\$19.00
	M12 Micro DC (4-pin) 2 m, PUR	EVC004	\$11.00
	M12 Micro DC (4-pin) 5 m, PUR	EVC005	\$15.00
	M12 Micro DC (4-pin) 10 m, PUR	EVC006	\$19.00
	M12 Micro DC (8-pin) 2 m, PUR for (LR8)	E11231	\$29.00
-	M12 Micro DC (8-pin) 5 m, PUR (for LR8)	E11232	\$36.00
<b>10</b>	T-splitter (8-pin female M12 to two 4-pin male M12)	E11627	\$55.00

#### **Technical Specs**

18...30 VDC Supply voltage: Maximum load current: 200 mA per output -14.5...58 psi (-1...4 bar) Pressure rating:

Accuracy: ±0.6"+0.5% of full range; (±1.5 cm +0.5% of full range)

Repeatability: ±0.2" (±0.5 cm)

316 stainless steel, PTFE, NBR, FKM Wetted parts: IP67; IP69K (LR2350, LR2050, LR9020) Protection rating:

#### G Required Accessory - Coaxial Tube (choose one)

Туре	Description	Part No.	List Price (1-pc.)
	450 mm tube, 3/4" NPT, 304 SS	E43218	\$92.00
	700 mm tube, 3/4" NPT, 304 SS	E43219	\$105.00
	1000 mm tube, 3/4" NPT, 304 SS	E43220	\$120.00
	1200 mm tube, 3/4" NPT, 304 SS	E43223	\$144.00
	1400 mm tube, 3/4" NPT, 304 SS	E43224	\$170.00
	1600 mm tube, 3/4" NPT, 304 SS	E43221	\$191.00
	2000 mm tube, 3/4" NPT (for LR2xxx only)	E43378	\$218.00
	240 mm tube, G3/4 BSPP, 304 SS	E43211	\$80.00
	450 mm tube, G3/4 BSPP, 304 SS	E43212	\$92.00
	700 mm tube, G3/4 BSPP, 304 SS	E43213	\$105.00
	1000 mm tube, G3/4 BSPP, 304 SS	E43214	\$120.00
	1200 mm tube, G3/4 BSPP, 304 SS	E43215	\$144.00
	1400 mm tube, G3/4 BSPP, 304 SS	E43216	\$169.00
	1600 mm tube, G3/4 BSPP, 304 SS	E43217	\$191.00

#### **Optional Accessories**

Туре	Description	Part No.	List Price (1-pc.)
	Replacement centering piece with fixing bracket and o-ring for coaxial tubes	E43222	\$15.00
	LineRecorder Device, software for parameter setting (requires E30390 cable)	QA0011	\$110.00
0-10	USB IO-Link master cable for parameter setting	E30390	\$367.00
	Memory plug to store sensor's parameters for easy upload without a computer	E30398	\$51.00

Safety Technology	Process Sensors				Industrial Network	S	ID Systems	Machine Condition	Power Supplies	Wiring Technology
Safety products	Pressure	Flow	Level	Temperature	AS-i network	Safety systems	RF identification systems	Diagnostic systems	Power supplies	Cordset solutions
			F			<b>&amp;</b>		•		
144 - 155	156 - 175	176 - 191	192 - 207	208 - 225	226 - 239	240 - 251	252 - 253	254 - 259	260 - 263	264 - 277





- Electronic level sensor replaces mechanical float switches that can stick
- Additional features such as plug-and-play replacement, real-time recipe changes and diagnostic feedback
- Pushbutton setup allows the sensor's parameters to be easily adjusted without removing the sensor from the process
- Independent overflow protection
- Highly visible numeric display
- Models are available with integrated temperature monitoring

### Replaces mechanical float switches

Fluids that contain particles such as metal chips can cause floats on traditional mechanical level switches to stick. ifm efector's LK level sensor is an electronic "floatless" sensor that accurately detects fluid level without any moving parts. Using ifm's patented capacitive sensing technology, the sensor determines level by measuring the point of dielectric contrast that occurs at the level height.



continuous level indication.

LK level sensors feature an enhanced software algorithm that scans 16 sensing fields along the length of a probe to determine the point at which the change in dielectric occurs. Upon startup, the sensing fields are evaluated every eight milliseconds to provide precise continuous level indication.

#### Replaces up to four binary switches


ifm's LK level sensors are available with 2 or 4 switching outputs, as well as an analog and switching output model. Thus, one level sensor can replace up to four binary switches, reducing wiring, material, and mounting costs. Versions are available with a single swtichpoint indicating an overflow alarm.

The LT Series level sensors are designed with a Pt element at the base of the probe and are capable of monitoring temperature as well as

#### Easy mounting



ifm's electronic LK level sensors can be inserted into a tank opening as small as 20 mm in diameter.







Output	Probe Length	Active Measuring Zone	Required Accessories	Suitable Media	Part No.	List Price (1-pc.)
Continuous Level Monitoring						
2x PNP / NPN, N.O. / N.C.	264 mm	196 mm	See below	Water / Oil	LK1022 🏖	\$441.00
2x PNP / NPN, N.O. / N.C.	472 mm	391 mm	See below	Water / Oil	LK1023 🏖	\$478.00
2x PNP / NPN, N.O. / N.C.	729 mm	584 mm	See below	Water / Oil	LK1024 🏖	\$510.00
3x PNP / NPN, N.O. / N.C. & OP*	264 mm	196 mm	See below	Water / Oil	LK8122 🏖	\$503.00
3x PNP / NPN, N.O. / N.C. & OP*	472 mm	391 mm	See below	Water / Oil	LK8123 🔇	\$546.00
3x PNP / NPN, N.O. / N.C. & OP*	729 mm	584 mm	See below	Water / Oil	LK8124 🔇	\$575.00
420 mA / 010 V & OP*	264 mm	196 mm	See below	Water / Oil	LK3122 🔇	\$509.00
420 mA / 010 V & OP*	472 mm	391 mm	See below	Water / Oil	LK3123 🔇	\$552.00
420 mA / 010 V & OP*	729 mm	584 mm	See below	Water / Oil	LK3124 🔇	\$581.00

<sup>\*</sup>Dedicated overflow output protection

#### **Continuous Level and Temperature Monitoring**

NEW! 420 mA / 010 V, PNP / NPN, N.O. / N.C.	264 mm	195 mm	See below	Water / Oil	LT3022 🗞	\$530.00
NEW! 420 mA / 010 V, PNP / NPN, N.O. / N.C.	472 mm	391 mm	See below	Water / Oil	LT3023 🔇	\$565.00
NEW 420 mA / 010 V, PNP / NPN, N.O. / N.C.	728 mm	585 mm	See below	Water / Oil	LT3024 🚷	\$590.00
2x PNP / NPN, N.O. / N.C. (level and temp)	264 mm	196 mm	See below	Water / Oil	LT8022 🚷	\$536.00
2x PNP / NPN, N.O. / N.C. (level and temp)	472 mm	391 mm	See below	Water / Oil	LT8023 🚷	\$577.00
2x PNP / NPN, N.O. / N.C. (level and temp)	729 mm	584 mm	See below	Water / Oil	LT8024 🚷	\$606.00

#### **Required Accessories**

Туре	Description	Part No.	List Price (1-pc.)
	3/4" NPT adapter	E43012	\$41.00
~	1" NPT adapter	E43013	\$45.00
	G3/4 BSPP adapter	E43003	\$41.00
	G1 BSPP adapter	E43004	\$41.00
	Flange adapter	E43001	\$39.00
8	Weldable adapter	E43002	\$41.00

#### **Technical Specs**

Supply voltage: Maximum load current: Pressure rating: Media temperature: Accuracy:

200 mA per channel 7 psi 32...149 °F (0...65 °C) ±5% of full range Repeatability: ±2% of full range Wetted parts: IP67 Protection rating:

#### **Optional Accessory and Cordsets**

Туре	Description	Part No.	List Price (1-pc.)
<b>10.</b>	T-splitter (8-pin female M12 to two 4-pin male M12)	E11627	\$52.00
	LineRecorder Device, software for parameter setting (requires E30390 cable)	QA0011	\$110.00
0-10	USB IO-Link master cable for parameter setting	E30390	\$367.00
-	Memory plug to store sensor's parameters for easy upload without a computer	E30398	\$51.00
	M12 Micro DC (4-pin) 5 m, PUR	EVC002	\$15.00
000	M12 Micro DC (4-pin) 10 m, PUR	EVC003	\$19.00
600	M12 Micro DC (4-pin) 5 m, PUR	EVC005	\$15.00
	M12 Micro DC (4-pin) 10 m, PUR	EVC006	\$19.00
~	M12 Micro DC (8-pin) 5 m, PUR (for LK8 and LT8)	E11232	\$36.00

Safety products



Pressure



Flow

18...30 VDC



Level





AS-i



Safety









144 - 155

192 - 207

208 - 225

240 - 251



Power

264 - 277





- One-piece temperature switch with high protection rating for harsh environments
- Measuring range -58...302 °F (-50...150 °C)
- Additional features such as plug-and-play replacement, real-time recipe changes and diagnostic feedback
- Two solutions: continuous transmission of process value via IO-Link and 2 switching outputs
- Extremely high accuracy of ± 0.5 °F

### Two temperature sensors in one

**NEW!** The TV temperature sensor provides long-term, highly accurate temperature monitoring of fluids in a variety of industrial applications. The one-piece housing, with integrated electronics, 6 mm diameter probe and threaded process connector, is made of durable 316 stainless steel and can withstand harsh environments. Its compact design is ideal for mounting the TV sensor in tight application spaces.

#### Fast and precise

ifm's TV temperature sensors use a high accuracy Pt1000 class A RTD with a low mass tip design for fast response.


The sensor has two switch points that can be easily set via the Line Recorder device software. The sensor can be integrated into any control system either by using the dual switching outputs or via an IO-Link master block connected to the plc.

#### Reliable digital transmission via IO-Link

IO-Link provides a pure digital transmission that is more accurate than analog signal transmission. Using IO-link, the TV temperature sensor reliably transmits minimum and maximum temperature values to the controller. By continually analyzing real-time process data, machines can be maintained with greater accuracy and operators can better maximize overall equipment effectiveness.









RTD Length (mm)	Pressure Rating (psi)	Process Connection	Factory Default PNP N.O. Setpoint 1/2	Maximum Temperature Range	Part No.	List Price (1-pc.)
2 x PNP / NPN · NC	O / NC					
25	5800	1/4" NPT	140 °F / 248 °F	-58302 °F (-50150 °C)	TV7603 🗞	\$134.00
30	4350	1/2" NPT	140 °F / 248 °F	-58302 °F (-50150 °C)	TV7303 🏖	\$139.00
25	5800	G 1/4	60 °C / 120 °C	-58302 °F (-50150 °C)	TV7105 🗞	\$134.00
30	4350	G 1/2	60 °C / 120 °C	-58302 °F (-50150 °C)	TV7405 🗞	\$139.00

#### **Accessories**

	Description	Part No.	List Price (1-pc.)
	LineRecorder device, software for parameter setting (requires E30390 cable)	QA0011	\$110.00
0-10	USB IO-Link master cable for parameter setting	E30390	\$367.00
•	Memory plug to store sensor's parameters for easy upload without a computer	E30398	\$51.00

#### Cordsets

	Description	Part No.	List Price (1-pc.)
	M12 Micro DC (4-pin) 2 m, PUR	EVC001	\$11.00
000	M12 Micro DC (4-pin) 5 m, PUR	EVC002	\$15.00
	M12 Micro DC (4-pin) 10 m, PUR	EVC003	\$19.00
	M12 Micro DC (4-pin) 2 m, PUR	EVC004	\$11.00
07	M12 Micro DC (4-pin) 5 m, PUR	EVC005	\$15.00
	M12 Micro DC (4-pin) 10 m, PUR	EVC006	\$19.00



Can't find the right sensor for your application, call 800-441-8246 or visit www.ifm.com/us

#### **Technical Specs**

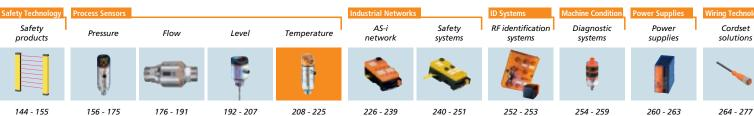
Measuring element: Pt1000, class A
Supply voltage: 18...32 VDC
Maximum load current: < 100 mA
Accuracy of switch point: ± 0.54 °F (± 0.3 °C)

Response time T05 / T09: 1/3 sec

Ambient temperature: -13...176 °F (-25...80 °C) Wetted parts: 316L stainless steel

Protection rating: IP69K







- Simple setup with rotating adjustment dials that quickly establish setpoint and resetpoint
- Space-saving design with no moving parts that can wear or break
- Bright LEDs indicate switching status and power
- Fast response times (less than 3 seconds)
- One TK switch replaces two mechanical switches

# Compact temperature sensor with 316 stainless steel probe



The compact TK Series temperature switch and its integrated 316 stainless steel RTD probe measure only 4" long and can be directly mounted into a pipe.

Two mechanical setup dials rotate to quickly establish the setpoint and resetpoint temperatures. The switch's high accuracy insures that the setpoint does not drift and calibration is not required. Two bright LEDs indicate switching and operating status.

With no moving parts to stick in the process or break, the ifm TK Series switch maintains high performance and long term stability. A locking device prevents unintentional setpoint changes.

ifm's TK temperature sensor is a new benchmark for price / performance value.

# Quick setup! Rotating setup dials establish parameters



TK temperature switches feature mechanical adjustment dials that rotate to quickly establish the setpoint and resetpoint.

2D/3D Cvlinder/valve Photoelectrics/ Distance / Encoders / Company 🔕 IO-l ink Inductive Capacitive Ultrasonic lasers/fiber optics Application specific Speed monitors inspection 22 - 55 56 - 61 72 - 111 118 - 119 120 - 127





Output	RTD Length	Setpoint Range	Resetpoint Range	Process Connection	Response Time	Part No.	List Price (1-pc.)
PNP, N.O. and N.C. adjustable hysteresis	50mm	3284 °F (-16140 °C)	-4277 °F (-20136 °C)	1/4" NPT	< 3 sec.	TK6310	\$140.00
PNP, N.O. and N.C. adjustable hysteresis	50 mm	3284 °F (-16140 °C)	-4277 °F (-20136 °C)	G1/4 BSPP	< 3 sec.	TK6110	\$140.00
PNP, 2X N.O. with fixed hysteresis (9 °F / 5 °C)	50 mm	-4284 °F (-20140 °C)	_	G1/4 BSPP	< 3 sec.	TK7110	\$140.00
PNP, N.O. and N.C. with fixed hysteresis (9 °F / 5 °C)	250 mm	-4284 °F (-20140 °C)	-	G1/2 BSPP	< 3 sec.	TK7460	\$140.00

#### **Optional Accessories**

Туре	pe Description		List Price (1-pc.)
	Protective cover	E30094	\$9.00

#### Cordsets

Туре	Description	Part No.	List Price (1-pc.)
	M12 Micro DC (4-pin) 2 m, PUR	EVC001	\$11.00
N. Land	M12 Micro DC (4-pin) 5 m, PUR	EVC002	\$15.00
	M12 Micro DC (4-pin) 10 m, PUR	EVC003	\$19.00
	M12 Micro DC (4-pin) 2 m, PUR	EVC004	\$11.00
0	M12 Micro DC (4-pin) 5 m, PUR	EVC005	\$15.00
	M12 Micro DC (4-pin) 10 m, PUR	EVC006	\$19.00



Can't find the right sensor for your application, call 800-441-8246 or visit www.ifm.com/us

#### **Technical Specs**


Measuring element: Pt1000, class A Supply voltage: 9.6...32 VDC Maximum load current: 2x 500 mA Accuracy of switch point: 2x 500 mA

Pressure rating: 5800 psi (400 bar); TK7460 is 4350 psi (300 bar) -40... 176 °F (-40... 80 °C) at max 176 °F (80 °C); -40... 122 °F (-40... 50 °C) at max 293 °F (145 °C)

Wetted parts: 316L stainless steel

Protection rating: IP67







- Integrated solution: RTD, display and switching/transmitter output
- Integrated process connections: 1/2" NPT, 1/4" NPT, G 1/2" and G 1/4"
- Additional features such as plug-and-play replacement, real-time recipe changes and diagnostic feedback
- Digital transmission of process value eliminates analog signal drift and noise
- Parameter setup in less than 5 minutes with 3-pushbutton menu
- Configurable for dual switching output (2 x PNP / NPN) or 1 switching and 1 analog output (4...20 mA / 0...10 V)

### **Enclosure free, local mounting**



ifm's compact TN Series process temperature sensors provide highly accurate temperature indication of fluids. The sensors are self-contained units that feature an integrated control monitor and probe. The sensor's robust stainless steel probe is resistant to aggressive media, withstands shock and vibration and features a rotatable display for system temperature.

These models simplify installation in small pipes where local indication is needed. The monitor's integrated display allows a user to view temperature directly at the process. The robust, stainless steel housing with-

stands harsh conditions and is mounted without the need for an enclosure or control box. With its flexible design, the temperature monitoring system adapts to most applications.

#### Pushbutton programming



Using the monitor's microprocessor-based pushbutton setup, users can toggle through a variety of menu items. Two output options are available: models with scaleable analog and switching outputs, and models with dual PNP / NPN outputs. The switching output has an independent setpoint and reset-point that can be programmed as normally open or normally closed.

#### **Versatile mounting**



A rotatable display allows the process temperature to be viewed from any angle.

2D/3D Cvlinder/valve Photoelectrics/ Distance / Encoders / Company 🔕 IO-l ink Inductive Capacitive Ultrasonic lasers/fiber optics Application specific Speed monitors inspection 22 - 55 56 - 61 72 - 111 118 - 119 120 - 127 128 - 143





Output	Probe Length (mm)	Switchpoint Setting Range	Scaleable Analog Start Point	Scaleable Analog End Point	Pressure Rating (psi)	Process Connection	Part No.	List Price (1-pc.)
4-20 mA / 0-10 V and PNP / NPN N.O. / N.C.	45	-58302 °F (-50150 °C)	-58293 °F (-50145 °C)	-49302 °F (-45150 °C)	4350	See required accessories	TN2511 😵	\$299.00
PNP/NPN N.O./N.C.	45	-58302 °F (-50150 °C)	-	-	4350	See required accessories	TN7511 🏖	\$299.00
4-20 mA / 0-10 V and PNP / NPN N.O. / N.C.	30	-58302 °F (-50150 °C)	58293 °F (-50145 °C)	-49302 °F (-45150 °C)	4350	1/2" NPT	TN2303 🏖	\$314.00
4-20 mA / 0-10 V and PNP / NPN N.O. / N.C.	50	-58302 °F (-50150 °C)	-58293 °F (-50145 °C)	-49302 °F (-45150 °C)	4350	1/2" NPT	TN2313 🏖	\$314.00
4-20 mA / 0-10 V and PNP / NPN N.O. / N.C.	100	-58302 °F (-50150 °C)	-58293 °F (-50145 °C)	-49302 °F (-45150 °C)	3625	1/2" NPT	TN2333 🏖	\$319.00
4-20 mA / 0-10 V and PNP / NPN N.O. / N.C.	150	-58302 °F (-50150 °C)	-58293 °F (-50145 °C)	-49302 °F (-45150 °C)	3625	1/2" NPT	TN2343 🏖	\$319.00
4-20 mA / 0-10 V and PNP / NPN N.O. / N.C.	25	-58302 °F (-50150 °C)	-58293 °F (-50145 °C)	-49302 °F (-45150 °C)	5800	1/4" NPT	TN2603 🏵	\$309.00
4-20 mA / 0-10 V and PNP / NPN N.O. / N.C.	50	-58302 °F (-50150 °C)	-58293 °F (-50145 °C)	-49302 °F (-45150 °C)	5800	1/4" NPT	TN2613 🏖	\$309.00

#### **Required Accessories (choose 1)**

	Description	Part No.	List Price (1-pc.)
A.	1/4" NPT adapter	E40106	\$22.00
Teri	1/2" NPT adapter	E40107	\$24.00
	3/4" NPT adapter	U40085	\$45.00
	1" NPT adapter, 304 stainless steel and brass	U40080	\$72.00
	G1/4 BSPP adapter	E40099	\$22.00
T	G1/2 BSPP adapter	E40096	\$27.00
	Weldable adapter, carbon steel	E40113	\$19.00
	Weldable adapter, 316 stainless steel	E40124	\$41.00
Ī	1/2" NPT thermowell, 27 mm (no other adapters required)	UT0028	\$46.00

#### **Technical Specs**

Measuring element: Response time T05/T09: Supply voltage:

Maximum load current: Accuracy of analog signal: Pt1000, Class A 1/3 sec 18...32 VDC 250 mA

± 0.54 °F (± 0.3 °C)

Accuracy of switch point: Ambient temperature: Wetted parts: Protection rating:

#### **Cordsets and Optional Accessories**

	Description	Part No.	List Price (1-pc.)
	M12 Micro DC (4-pin) 2 m, PUR	EVC001	\$11.00
000	M12 Micro DC (4-pin) 5 m, PUR	EVC002	\$15.00
	M12 Micro DC (4-pin) 10 m, PUR	EVC003	\$19.00
	M12 Micro DC (4-pin) 2 m, PUR	EVC004	\$11.00
0	M12 Micro DC (4-pin) 5 m, PUR	EVC005	\$15.00
	M12 Micro DC (4-pin) 10 m, PUR	EVC006	\$19.00
	Transparent protective cover	E30006	\$8.00
	LineRecorder Device, software for parameter setting (requires E30390 cable)	QA0011	\$110.00
0-10	USB IO-Link master cable for parameter setting	E30390	\$367.00
•	Memory plug to store sensor's parameters for easy upload without a computer	E30398	\$51.00

Safety products



Pressure



Flow



Level





AS-i



Safety

systems

± 0.54 °F (± 0.3 °C) -13...176 °F (-25...80 °C)

316 stainless steel; FKM O-ring









144 - 155

192 - 207

208 - 225

226 - 239 240 - 251

IP67

264 - 277



- One-piece temperature transmitter with 2-wire loop power installation and maximum temperature up to 200 °C (392 °F)
- Fast response time: T05 / T09 = 1/3 sec
- LED indicates the operating status
- Installation lengths from 25...150 mm
- Additional features such as plug-and-play replacement, real-time recipe changes and diagnostic feedback
- Digital transmission of process value eliminates analog signal drift and noise

# Compact one-piece design, fast response temperature transmitters

ifm's new line of TA2 transmitters offer an ideal combination of features, performance and value. The TA2 is a compact transmitter with a 4...20 mA current output and pre-scaled to common measuring ranges. Scaling over the maximum measuring range is done simply via LineRecorder or IO-Link.

The bright LED indicator located in the M12 connector gives visible indication of operational status.

#### Ready to install

Pre-programmed and ready for use, the one-piece design with integrated electronics, 6 mm diameter probe and threaded process connectors makes ordering easy with a single part number.


#### Fast and precise


The TA2 transmitters use a high accuracy Pt1000 class A RTD with a low mass tip design for fast response.

Integrated electronics and factory calibration ensure a reliable ready-to-use transmitter for monitoring temperature in industrial automation applications.



Fluid temperatures are critical measurements in process applications. The TA2 transmitter is ideal for monitoring their process fluids.







RTD Length (mm)	Pressure Rating (psi)	Process Connection	Factory Default Temperature Range (scaled 420 mA)	Maximum Temperature Range	Part No.	List Price (1-pc.)
25	5800	1/4 NPT	0300 °F	-58302 °F	TA2603 🏵	\$174.00
50	5800	1/4 NPT	0300 °F	-58302 °F	TA2613 🏖	\$174.00
100	4350	1/4 NPT	0300 °F	-58302 °F	TA2633 🏵	\$179.00
150	4350	1/4 NPT	0300 °F	-58302 °F	TA2643 🏵	\$179.00
30	5800	1/2 NPT	0300 °F	-58302 °F	TA2303 🗞	\$184.00
50	4350	1/2 NPT	0300 °F	-58302 °F	TA2313 🔇	\$184.00
100	4350	1/2 NPT	0300 °F	-58302 °F	TA2333 🏖	\$190.00
150	4350	1/2 NPT	0300 °F	-58302 °F	TA2343 🏖	\$190.00
25	5800	G 1/4 BSPP	-50150 °C	-50150 °C	TA2105 🏵	\$174.00
50	5800	G 1/4 BSPP	-50150 °C	-50150 °C	TA2115 🗞	\$174.00
100	4350	G 1/4 BSPP	-50…150 °C	-50150 °C	TA2135 🗞	\$179.00
150	4350	G 1/4 BSPP	-50150 °C	-50150 °C	TA2145 🗞	\$179.00
30	5800	G 1/2 BSPP	-50150 °C	-50150 °C	TA2405 🏵	\$184.00
50	4350	G 1/2 BSPP	-50150 °C	-50150 °C	TA2415 🕙	\$184.00
100	4350	G 1/2 BSPP	-50150 °C	-50150 °C	TA2435 🗞	\$190.00
150	4350	G 1/2 BSPP	-50150 °C	-50150 °C	TA2445 🏵	\$190.00
150	2320	1/2 NPT	-50…150 °C	-50150 °C	TA2345 🗞	\$190.00
50	4350	G 1/2 BSPP	0100 °C	-50150 °C	TA2417 🍣	\$184.00
100	2320	G 1/2 BSPP	0100 °C	-50150 °C	TA2437 🗞	\$190.00
150	4350	G 1/2 BSPP	-50150 °C	-50150 °C	TA2445 🏵	\$100.00
150	2320	G 1/2 BSPP	0100 °C	-50150 °C	TA2447 🏖	\$185.00

#### **Optional Accessories**

Туре	Description	Part No.	List Price (1-pc.)
•	1/2" NPT thermowell, 63.5 mm insertion length for TA2333, TA2435	E37210	\$23.00
	1/2" NPT thermowell, 114 mm insertion length for TA2343, TA2445	E37220	\$35.00
	LineRecorder Device, software for parameter setting (requires E30390 cable)	QA0011	\$110.00
0-10	USB IO-Link master cable for parameter setting	E30390	\$367.00
•	Memory plug to store sensor's parameters for easy upload without a computer	E30398	\$51.00

### For more information on IO-Link, see pages 6 - 21.

#### Cordsets

Туре	Description	Part No.	List Price (1-pc.)
	M12 Micro DC (4-pin) 2 m, PUR	EVC001	\$11.00
N. Janes	M12 Micro DC (4-pin) 5 m, PUR	EVC002	\$15.00
	M12 Micro DC (4-pin) 10 m, PUR	EVC003	\$19.00
	M12 Micro DC (4-pin) 2 m, PUR	EVC004	\$11.00
07	M12 Micro DC (4-pin) 5 m, PUR	EVC005	\$15.00
	M12 Micro DC (4-pin) 10 m, PUR	EVC006	\$19.00


#### **Technical Specs**

Response time T05 / T09: 1/3 sec.
Supply voltage: 18...32 V DC

Maximum measuring range: -58...302 °F (-50...150 °C) Accuracy:  $\pm 0.54 + (\pm 0.1$  % scaled range)  $\pm 0.3 + (\pm 0.1$  % scaled range)

Ambient temperature: 13...176 °F (-25...80 °C)
Wetted parts: 316L stainless teel; FKM O-ring

Protection rating: IP 67 / IP 68 / IP 69K





- Transmitters provide highly accurate temperature indication
- Additional features such as plug-and-play replacement, real-time recipe changes and diagnostic feedback
- Digital transmission of process value eliminates analog signal drift and noise
- One-piece 316 stainless steel housing features integrated electronics, process connector and Class "A" RTD probe that are laser-welded and factory calibrated
- LED indicates the operating status of the TA; the bright, 4-digit LED display of the TD indicates measured temperature directly at the instrument

### Temperature transmitters are completely assembled, calibrated and ready to install


**NEW!** The TD and TA Series temperature transmitters monitor the temperature of liquids in industrial automation applications. The one-piece housing is made of durable 316 stainless steel to withstand tough environments. The 2-wire loop powered programmable transmitter is pre-scaled for the most common ranges. A bright, 4-digit LED display of the TD is protected with a high performance polymer display window that is resistant

Temperature measurement uses high accuracy Pt1000 class A RTDs (resistive thermal detector). Evaluation electronics are optimized for accuracy over the full working range and calibrated to within 0.5 °F.

to chemicals and high temperatures.

The highly engineered tip design reduces thermal mass and precisely locates the RTD element with a constant position and force. The benefit of the tip design is very fast reaction speeds of 1 second to 50% and 3 seconds to 90% of the temperature change. There is no calibration or matching of the RTD with the transmitter module.

The TD and TA come fully assembled and factory calibrated for the highest degree of reliability. This saves both installation and commissioning time.



#### One-piece solution mounts directly in process



The TD temperature transmitter reliably monitors the fluid temperature in many industrial applications.



Process and compression fittings attach to the RTD probe to provide a secure connection in the process.



Optional thermowell mounting allows the sensor to be removed without stopping process.

A compression fitting and nylon ferrule are required for thermowell mounting.







22 - 55



56 - 61



Cvlinder / valve

are prone to damage from

moisture ingress.



72 - 111

Photoelectrics/



112 - 117

Distance /

and moisture ingress.





Ultrasonic

118 - 119



Encoders /

Speed monitors



120 - 127



2D/3D



Maximum Temperature	RTD Length	RTD Diameter	Optional Thermowell	Part No. Factory Default Temperature Range (scaled 420 mA)			List Price
Range	[mm]	[mm]	1/2" NPT	-10150 °C	0300 °F	0100 °C	(1-pc.)
TD with display							
-58302 °F (-50150 °C)	50	6	_	TD2211 😵	TD2213 🔇	TD2217 🏖	\$235.00
-58302 °F (-50150 °C)	100	6	_	TD2231 😵	TD2233 🔇	TD2237 🔇	\$242.00
-58302 °F (-50150 °C)	150	6	UT0050 / E37210	TD2241 😵	TD2243 😵	TD2247 😵	\$247.00
-58302 °F (-50150 °C)	200	6	UT0051 / E37220	TD2251 😵	TD2253 😵	TD2257 😵	\$255.00
-58302 °F (-50150 °C)	250	6	_	TD2261 😵	TD2263 😵	TD2267 😵	\$260.00
-58302 °F (-50150 °C)	300	6	E37230 / E37430	TD2271 🏵	TD2273 🍣	TD2277 🏖	\$266.00
-58302 °F (-50150 °C)	350	6	E37250 / E37450	TD2291 🏖	TD2293 <b>❸</b>	TD2297 🏖	\$272.00
A without display					-10150 °C	0200 °C	
-58392 °F (-50200 °C)	50	6	_	-	_	TA2212 😵	\$185.00
-58392 °F (-50200 °C)	100	6	_	-	_	TA2232 🏵	\$191.00
-58392 °F (-50200 °C)	150	6	UT0050 / E37210	_	TA2241 🍣	TA2242 🏵	\$191.00
-58392 °F (-50200 °C)	250	6	_	-	_	TA2262 🏵	\$197.00
-58392 °F (-50200 °C)	350	6	E37250 / E37450	-	_	TA2292 🗞	\$202.00

#### Thermowell Mounting (Requires UT0042 compression fitting)

Туре	Description	Part No.	List Price (1-pc.)
	1/2" NPT compression fitting with nylon ferrules for removable installation in thermowell	UT0042	\$31.00

#### **Direct Mounting** (Select one of the fittings below)

1/4" NPT, 316 SS compression fitting	E30049	\$34.00	
T	1/2" NPT, 316 SS compression fitting	UT0038	\$35.00

#### Cordsets

N. Salar	M12 Micro DC (4-pin) 2 m, PUR	EVC001	\$11.00
	M12 Micro DC (4-pin) 5 m, PUR	EVC002	\$15.00
	M12 Micro DC (4-pin) 10 m, PUR	EVC003	\$19.00
9	M12 Micro DC (4-pin) 2 m, PUR	EVC004	\$11.00
	M12 Micro DC (4-pin) 5 m, PUR	EVC005	\$15.00
	M12 Micro DC (4-pin) 10 m, PUR	EVC006	\$19.00

#### **Optional Accessories**

	LineRecorder Device, software for parameter setting (requires E30390 cable)	QA0011	\$110.00
0-10	USB IO-Link master cable for parameter setting	E30390	\$367.00
-	Memory plug to store sensor's parameters for easy upload without a computer	E30398	\$51.00

#### **Technical Specs**

 $\begin{array}{lll} \text{Measuring element} & \text{Pt 1000, Class A} \\ \text{Response time T05 / T09} & 1/3 \text{ sec.} \\ \text{Supply voltage} & 18...32 \text{ V DC} \\ \text{Accuracy of analog signal} & \pm 0.54 + (0.1 \% \\ & \pm 0.3 + (0.19 \% \\ \text{Pressure rating} & 232 \text{ psi} \end{array}$ 

Pressure rating Ambient temperature Wetted parts Protection rating 1/3 sec. 18...32 V DC ± 0.54 + (0.1 % of measuring span) °F ± 0.3 + (0.19 % of measuring span) °C

232 psi -13...176 °F (-25...80 °C) 316L stainless steel IP67 / IP68 / IP69K

For more information on IO-Link, see pages 6 - 21.

Safety products



Pressure





Flow



Level







240 - 251

Safety





Diagnostic





 144 - 155
 156 - 175
 176 - 191
 192

208 - 225

252 - 253

59 260 -

264 - 277




- Compact transmitter with "Lock in Place" M12 connectors
- Plug-and-play connection eliminates wiring errors
- Additional features such as plug-and-play replacement, real-time recipe changes and diagnostic feedback
- Digital transmission of process signal eliminates analog signal drift and noise
- Integrated LED confirms operating status
- Over-molding technology guarantees integrity in harsh environments

# Turns any RTD into a programmable 4...20 mA temperature transmitter

The innovative TP transmitter module with "plug and play" M12 connectors solves the common installation and environmental problems associated with conventional terminal chamber-head transmitters.

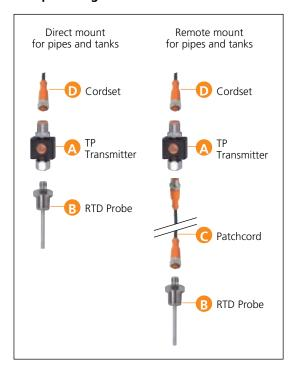
Error sources from screw terminals, wiring mistakes, and fluid ingress are eliminated. An integrated LED gives local indication that the transmitter is powered and transmitting.




#### Completely configurable

Compatible with any Pt100 or Pt1000 probe, the TP temperature module verifies the type of RTD and automatically makes the correct settings. Usable with 2, 3, or 4-wire RTDs, the TP can be scaled and offset using ifm's USB interface. With it's "overmolded" construction, the TP is suitable for harsh environments allowing for use in almost any application.

#### Component guide









A Transmitter Module							
Туре	Output	Factory Default Range	Scaleable Analog Start Point	Scaleable Analog End Point	In steps of	Part No.	List Price (1-pc.)
		-58302 °F (-50150 °C)	-58563 °F (-50295 °C)	-49572 °F (-45300 °C)	0.1 °F (0.1 °C)	TP3231 <b>⊗</b>	\$95.00
	420 mA	-58572 °F		0.1 °F (0.1 °C)	TP3232 🍣	\$95.00	
	420 IIIA	0300 °F (-18149 °C)	-58563 °F (-50295 °C)	-49572 °F (-45300 °C)	0.1 °F (0.1 °C)	TP3233 🏖	\$95.00
U		32212 °F (0100 °C)	-58563 °F (-50295 °C)	-49572 °F (-45300 °C)	0.1 °F (0.1 °C)	TP3237 <b>❸</b>	\$95.00
	010 V	32212 °F (0100 °C)	-58563 °F (-50295 °C)	-49572 °F (-45300 °C)	0.1 °F (0.1 °C)	TP9237 🍣	\$95.00

#### Pt 100 RTD Probes, 316L Stainless Steel\*

-	Process Connection	Insertion Depth	RTD Diameter	Temperature Range	Response Time	Part No.	List Price (1-pc.)
W	1/2" NPT	50 mm	6 mm	-40302 °F (-40150 °C)	1/3 sec.	TM4311	\$100.00
	1/2" NPT	100 mm	6 mm	-40302 °F (-40150 °C)	1/3 sec.	TM4331	\$103.00
	1/2" NPT	150 mm	6 mm	-40302 °F (-40150 °C)	1/3 sec.	TM4341	\$105.00
	1/2" NPT	250 mm	6 mm	-40302 °F (-40150 °C)	1/3 sec.	TM4361	\$114.00

<sup>\*</sup> For other RTD probes and accessories, please see pages 222 - 223.

#### **Optional Accessories**

	LineRecorder Device, software for parameter setting (requires E30390 cable)	QA0011	\$110.00
0-10	USB IO-Link master cable for parameter setting	E30390	\$367.00
•	Memory plug to store sensor's parameters for easy upload without a computer	E30398	\$51.00

### For more information on IO-Link, see pages 6 - 21.

#### **Technical Specs**

Supply voltage: 20...32 VDC

Ambient Temperature: -13...158 °F (-25...70 °C)

 $\pm 0.54$  °F + ( $\pm 0.1$ %) of the scaled span Accuracy of analog output:

 $\pm 0.3$  °C + ( $\pm 0.1$ %) of the scaled span

Housing material: TPU with FKM seal Material coupling nut: 316L stainless steel

Protection rating: IP67

#### Cordsets

Туре	Description	Part No.	List Price (1-pc.)
	M12 Micro DC (4-pin) 2 m, PUR	EVC001	\$11.00
N. Janes	M12 Micro DC (4-pin) 5 m, PUR	EVC002	\$15.00
	M12 Micro DC (4-pin) 10 m, PUR	EVC003	\$19.00
	M12 Micro DC (4-pin) 2 m, PUR	EVC004	\$11.00
0	M12 Micro DC (4-pin) 5 m, PUR	EVC005	\$15.00
	M12 Micro DC (4-pin) 10 m, PUR	EVC006	\$19.00

#### Patchcords for remote mount

Туре		Description	Part No.	List Price (1-pc.)
		M12, straight to straight, 2 m, PUR	EVC013	\$20.00
	Carried States	M12, straight to straight, 5 m, PUR	EVC014	\$21.00
	W-	M12, straight to straight, 10 m, PUR	EVC108	\$26.00

Diagnostic

products	



Pressure



Flow









AS-i



Safety

systems



RF identification







Power



Cordset

solutions

144 - 155

156 - 175

Level

208 - 225

240 - 251

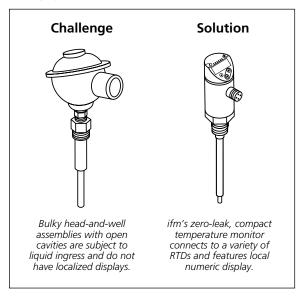
264 - 277



- Temperature monitor has integrated display with switching and transmitter outputs
- Dual color (red I green) display for at-a-glance indication; large bright LEDs can be seen from all angles and indicate output status
- Additional features such as plug-and-play replacement, real-time recipe changes and diagnostic feedback
- Digital transmission of process value eliminates analog signal drift and noise
- Directly interfaces with any 2, 3, and 4 wire RTDs

# More compact and easier to install than head-and-well assemblies

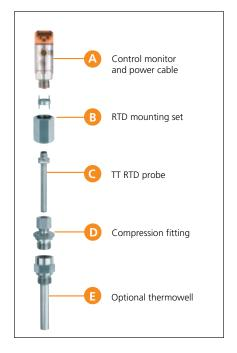
The TR Series process temperature monitors provide highly accurate temperature indication of fluids. The monitor's integrated display allows a user to view temperature directly at the process. The robust, stainless steel housing withstands harsh conditions. Programmable in either °F or °C, the highly-visible display can be viewed from a distance which is advantageous in low-lit areas.




#### Two monitors available:

- Model TR2439 provides a scaleable analog and switching output.
- Model TR7439 features a dual switching output.
- Both monitors have a temperature range of -40 to 1112 °F and interface with 2-, 3- and 4-wire RTDs (Pt 100 or Pt 1000). The compact monitors feature a 4-digit numeric LED display that indicates temperature in 0.1 °F resolution.

#### **Component Guide**









#### Control Monitor

-	Output	Switchpoint Setting Rang
T	4-20 mA / 0-10V and PNP / NPN N.O. / N.C.	-1481112 ° (-100600 °C
4	Dual PNP / NPN N.O. / N.C.	-1481112 ° (-100600 °C

Output	Switchpoint Setting Range	In steps of	Scaleable Analog Start Point	Scaleable Analog End Point	Part No.	List Price (1-pc.)
4-20 mA / 0-10V and PNP / NPN N.O. / N.C.	-1481112 °F (-100600 °C)	0.1 °F (0.1 °C)	-1481103 °F (-100595 °C)	-139 1112°F (-95600.0 °C)	TR2439	\$303.00
Dual PNP / NPN N.O. / N.C.	-1481112 °F (-100600 °C)	0.1 °F (0.1 °C)	-	-	TR7439 🐔	\$244.00

#### Pt 100 RTD Probes, 316L Stainless Steel\*



Usable RTD Length	Total RTD Length	RTD Diameter	Temperature Range	Part No.	List Price (1-pc.)
100 mm	160 mm	10 mm	-40302 °F (-40150 °C)	TT1081	\$82.00
200 mm	260 mm	10 mm	-40302 °F (-40150 °C)	TT2081	\$90.00
300 mm	360 mm	10 mm	-40302 °F (-40150 °C)	TT3081	\$96.00
500 mm	560 mm	10 mm	-40302 °F (-40150 °C)	TT5081	\$105.00

<sup>\*</sup> For other RTD probes and accessories, please see pages 222-223.

#### **Accessories**

Туре	Description	Part No.	List Price (1-pc.)
B	RTD mounting set	E30017	\$36.00
D 🖥	1/2" NPT Compression fitting, 316 stainless steel	E30024	\$26.00
A	1/2" NPT Thermowell, 100 mm, 316 stainless steel	UT0009	\$34.00
1	1/2" NPT Thermowell, 200 mm, 316 stainless steel	UT0010	\$40.00
4	1/2" NPT Thermowell, 300 mm, 316 stainless steel	UT0011	\$46.00
	1/2" NPT Thermowell, 500 mm, 316 stainless steel	UT0012	\$55.00

## For more information on IO-Link, see pages 6 - 21.

#### **Optional Accessories and Cordsets**

Туре	Description	Part No.	List Price (1-pc.)
	LineRecorder Device, software for parameter setting (requires E30390 cable)	QA0011	\$110.00
0-10	USB IO-Link master cable for parameter setting	E30390	\$367.00
-	Memory plug to store sensor's parameters for easy upload without a computer	E30398	\$51.00
	M12 Micro DC (4-pin) 2 m, PUR	EVC001	\$11.00
	M12 Micro DC (4-pin) 5 m, PUR	EVC002	\$15.00
0	M12 Micro DC (4-pin) 10 m, PUR	EVC003	\$19.00
	M12 Micro DC (4-pin) 2 m, PUR	EVC004	\$11.00
	M12 Micro DC (4-pin) 5 m, PUR	EVC005	\$13.50
	M12 Micro DC (4-pin) 10 m, PUR	EVC006	\$18.00

#### **Technical Specs**

Supply voltage: Maximum load current: Accuracy of switch point: Accuracy of analog signal: Ambient temperature:

18...32 VDC 250 mA ±0.54 °F (±0.3 °C) ± 0.54 °F (±0.3 °C) -13...176 °F (-25...80 °C)

Protection rating:



Safety products





Flow



Level





AS-i



Safety

systems



RF identification



Diagnostic



Power



Cordset

144 - 155

156 - 175

208 - 225

226 - 239 240 - 251

264 - 277



- A variety of RTD probe lengths offer a wide range of insertion depths
- Various thermowells are available that allow the probe to be removed without shutting down the process
- 316 stainless steel design detect rapid temperature changes and is compatible with a wide range of chemicals
- For a custom temperature monitoring system, RTDs can be used with or without ifm's TR control monitor or TP transmitter module
- Standard M12 connectors allow for a multitude of mounting options

#### ifm's modular temperature components allow flexibility in any application

Select an RTD probe and process fitting that will suit your application. Optional thermowells allow the RTD probe to be removed without stopping the process.

#### Select an RTD probe

ifm stainless steel temperature probes are available in 6 mm, 8.2 mm and 10 mm diameters

Probes are available in varying lengths to suit a wide range of installation depths.

#### Select a process / compression fitting

Process and compression fittings attach to the probe to provide a secure connection in the process

Models are available in 1/4", 1/2", 3/4" and 1" NPT, G 1/4 and G 1/2 BSPP and weldable adapters.

#### If needed, select a thermowell

Optional thermowell mounting allows the RTD probe to be removed without stopping process.

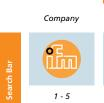
Thermowells are available in various diameter options and lengths.

#### Selection Guide for RTD Probes, Fittings and Thermowells

Туре	Usable Length Temperature (after fitting) Range	Part No.	List Price (1-pc.)
\$	-40257 °F (-40 125 °C)	TM9950	\$119.00
Proces	s Fitting	Part No.	List Price (1-pc.)
W	1/4" NPT adapter	E40106	\$22.00
W	1/2" NPT adapter	E40107	\$24.00
	3/4" NPT adapter	U40085	\$45.00
	1" NPT adapter, 304 stainless steel and brass	U40080	\$72.00
風	G1/4 BSPP adapter	E40099	\$22.00
T	G1/2 BSPP adapter	E40096	\$27.00
8	Weldable adapter, carbon steel	E40113	\$19.00
	Weldable adapter, 316 ss	E40124	\$41.00
Optio	nal Thermowell, 1/2" NPT	Part No.	List Pric (1-pc.)
I	1/2" NPT thermowell, 27 mm (no other adapters required)	UT0028	\$46.00

#### Selection Guide for RTD Probes, Fittings and Thermowells

	liameter · Pt 100 · M ted 1/2" process co			
Туре	Usable Length (after fitting)	Temperature Range	Part No.	List Price (1-pc.)
ф	50 mm	-40302 °F (-40 150 °C)	TM4311	\$100.00
	100 mm	-40302 °F (-40 150 °C)	TM4331	\$103.00
Ţ	150 mm	-40302 °F (-40 150 °C)	TM4341	\$105.00
·	250 mm	-40302 °F (-40 150 °C)	TM4361	\$114.00









56 - 61



62 - 71

Cvlinder / valve



72 - 111

Photoelectrics/



112 - 117



Distance /



Ultrasonic

120 - 127





118 - 119





222




#### Selection Guide for RTD Probes, Fittings and Thermowells (continued)

	Usable Length (after fitting)	Temperature Range	Part No.	List Price (1-pc.)
(III)	12 mm	-40302 °F (-40150 °C)	TT9291	\$94.00
Ψ.	62 mm	-40302 °F (-40150 °C)	TT0291	\$103.00
ļ	100 mm	-40302 °F (-40150 °C)	TT1291	\$105.00
	200 mm	-40302 °F (-40150 °C)	TT2291	\$103.00
	300 mm	-40302 °F (-40150 °C)	TT3291	\$113.00

	Part No.	List Price (1-pc.)
0	<b>E30049</b> 1/4" NPT	\$34.00

	ional Thermo Juires E30049		NPT
	Length	Part No.	List Price (1-pc.)
	_	-	-
80	_	_	_
¥	100 mm	UT0022	\$35.00
	200 mm	UT0023	\$40.00
	300 mm	UT0024	\$46.00



(-40...150 °C)





<b>A</b> 10 r	nm diameter P	t 100 · Prewired wit	h M12 quick	disconnect
	Cable Length	Temperature Range	Part No.	List Price (1-pc.)
1 a	2 m, PUR	-40194 °F (-4090 °C)	TS2089	\$60.00
	5 m, PUR	-40194 °F (-4090 °C)	TS5089	\$66.00
U	2 m, PTFE	-58482 °F (-50250 °C)	TS2056	\$117.00

B Compression Fitting **List Price Part** No. (1-pc.) E30025 \$27.00 1/2" NPT

(req	uires E30025	)*	NFI
	Length	Part No.	List Price (1-pc.)
	100 mm	UT0009	\$36.00
4	200 mm	UT0010	\$40.00
	300 mm	UT0011	\$46.00
	500 mm	UT0012	\$55.00

A	Bolt	-on · Pt 100	· Prewired	d with M12 qui	ck disconn	ect
		Cable Length	RTD Element	Temperature Range	Part No.	List Price (1-pc.)
1		2 m	Pt 100	-13194 °F (-2590 °C)	TS2229	\$74.00

\*Thermal grease for thermowells (order separately), Part No. 700692, List price: \$2.50

#### **Technical Specs**

Wetted parts: 316 stainless steel Response time T05/T09:

TTxxxx: 1/3 sec; TSx051: 6/25 sec; TS2056: 12/39 sec; TM9950: 1/3 sec

Ambient temperature:

-13...176 °F (-25...80 °C) Protection rating: TTxxxx: IP68 / IP69K; TSxxxx: IP67; TM9950: IP68 / IP69K

#### **Cordsets**

Туре	Description	Part No.	List Price (1-pc.)
	M12 Micro DC (4-pin) 2 m, PUR	EVC001	\$11.00
ON THE PARTY OF	M12 Micro DC (4-pin) 5 m, PUR	EVC002	\$15.00
	M12 Micro DC (4-pin) 10 m, PUR	EVC003	\$19.00
	M12 Micro DC (4-pin) 2 m, PUR	EVC004	\$11.00
05	M12 Micro DC (4-pin) 5 m, PUR	EVC005	\$15.00
	M12 Micro DC (4-pin) 10 m, PUR	EVC006	\$19.00

Safety Technology	Process Sensors				Industrial Networks	5	ID Systems	<b>Machine Condition</b>	Power Supplies	Wiring Technology
Safety products	Pressure	Flow	Level	Temperature	AS-i network	Safety systems	RF identification systems	Diagnostic systems	Power supplies	Cordset solutions
			<b>F</b>	Ĵ		<b>&amp;</b>		•		
144 - 155	156 - 175	176 - 191	192 - 207	208 - 225	226 - 239	240 - 251	252 - 253	254 - 259	260 - 263	264 - 277



- Non-contact temperature sensor reliably detects hot objects up to 4500 °F (2500 °C) using long-distance sensing technology
- Additional features such as plug-and-play replacement, real-time recipe changes and diagnostic feedback
- Digital transmission of process value eliminates analog signal drift and noise
- Integrated LED aiming pointer for alignment and control
- Integrated scratch-resistant precision quality lens for reliability in extremely harsh environments

# Compact infrared temperature sensor for detecting objects with temperatures up to 4500 °F

Many industries involve detection of objects that are too hot for the use of standard position sensors, such as in the manufacturing of asphalt, steel, glass, or ceramic products. ifm's TW Series non-contact infrared temperature switch is designed to detect objects ranging in temperature from 32 to 4500 °F.

The TW sensor solves these applications by detecting the infrared radiation emitted by the object and converting it into an output signal. The TW2 sensor provides an accurate temperature measurement based on the target emissivity.

#### High precision in a robust housing

ifm's TW temperature series features a compact robust housing. The integrated scratch-resistant precision quartz lens with anti-reflective coating provides minimum sensitivity to scattered light for reliability in extremely harsh environments.

The TW is available with an M12 Micro quick disconnect connector. For mounting restrictions with limited space, fiber optic units are available. A special lens attachment is required in this case.

#### Easy setup


Outputs can easily be set using the pushbuttons and digital display of the sensor or via IO-Link.



The TW Series temperature sensor can be used to detect a hot steel slab by measuring the infrared radiation intensity emitted from the hot slab.

The TW2 transmitter displays actual temperature of the hot slab and provides a corresponding analog signal.

The TW7 switch displays a percentage of the infrared radiation intensity and provides a switchpoint set by the user.







Туре	Output	Temperature Range	Accuracy (E=1)	Wave Length	Laser Pointer	Part No.	List Price (1-pc.)
Self-contained	Scaleable 420 mA and PNP N.O. / N.C.	321831 °F (0995.5 °C)	< ±1% of measured value	814 µm	-	TW2000 🏖	\$1,142.00
NEW! Self-contained	Scaleable 420 mA and PNP N.O. / N.C.	321831 °F (0995.5 °C)	< ±1% of measured value	814 μm	Yes	TW2100	\$1,535.00
NEW! Self-contained	Scaleable 420 mA and PNP N.O. / N.C.	4822912 °F (2501600 °C)	< ±0.5% of measured value	1.01.7 μm	-	TW2001 🍣	\$1,427.00
NEW! Self-contained	Scaleable 420 mA and PNP N.O. / N.C.	4822912 °F (2501600 °C)	$< \pm 0.5\%$ of measured value	1.01.7 μm	Yes	TW2101	\$1,726.00
NEW! Self-contained	Scaleable 420 mA and PNP N.O. / N.C.	9324532 °F (5002500°C)	< ±0.3% of measured value	0.78106 μm	-	TW2002 🏖	\$1,443.00
<b>NEW!</b> Fiber Optic	Scaleable 420 mA and PNP N.O. / N.C.	5722912 °F (3001600 °C)	$< \pm 0.5\%$ of measured value	1.01.7 μm	-	TW2011 🗞	\$2,072.00
Self-contained	2 x PNP N.O. / N.C.	122932 °F (50500 °C)	< ±1% of measured value	814 μm	-	TW7000	\$854.00
Self-contained	2 x PNP N.O. / N.C.	4822282 °F (2501250 °C)	< ±1% of measured value	1.01.7 µm	-	TW7001	\$1,208.00
Fiber Optic	2 x PNP N.O. / N.C.	6622462 °F (3501350 °C)	< ±1% of measured value	1.01.7 μm	-	TW7011	\$1,154.00

#### **Required Accessories TW2011/TW7011**

	Description	Part No.	List Price (1-pc.)
///	Fiber optic cable, 2 m	E35061	\$290.00
	Fiber optic cable, 5 m	E35062	\$350.00
40)10	Sensor head, lens attachment for IR temperature sensors	E35060	\$300.00

#### **Cordsets**

Туре	Description	Part No.	List Price (1-pc.)
N. Contract of the Contract of	M12 Micro DC (5 pin) 10 m, PUR, shielded	EVC546	\$47.00
6	M12 Micro DC (5 pin) 10 m, PUR, shielded	EVC549	\$47.00

#### **Technical Specs**

Supply voltage: TW2: 18...32 V DC; TW7: 10...34 V DC Current rating: 150 mA per switching output Ambient temperature:

TW2: 32...149 °F (0...65 °C) TW7: 32...140 °F (0...60 °C)

E35060: -4...480 °F (-20...250 °C)

Protection rating:

#### **Optional Accessories**

Туре	Description	Part No.	List Price (1-pc.)
	Air purge	E35063	\$127.00
	Cooling jacket	E35068	\$290.00
	Mounting bracket	E35065	\$59.00
	Protective tube	E35066	\$87.00
	Heat isolator	E35067	\$47.00
	LineRecorder Device, software for parameter setting (requires E30390 cable)	QA0011	\$110.00
0.10	USB IO-Link master cable for parameter setting	E30390	\$367.00
•	Memory plug to store sensor's parameters for easy upload without a computer	E30398	\$51.00

Safety Technology
C . C . t .







Flow



Level







AS-i



Safety

systems





RF identification



Diagnostic



Power



Cordset

144 - 155

156 - 175

208 - 225

226 - 239

240 - 251



264 - 277



The AS-i network connects hundreds of sensors on a single two-wire cable. AS-i I/O modules use quick plug-and-play functionality that simplifies installation.

## AS-i is a simple solution for networking actuators and sensors

An AS-interface network offers a simple, cost-efficient alternative to conventional cabling at the lowest level of the automation. This network can operate directly in conjunction with an existing PLC or can be linked to a higher-level bus system for low-cost remote I/O. AS-interface is tailored to the needs of devices such as sensors and actuators where low connection cost per node is critical and simplicity is essential.

#### Global support for AS-interface

ifm efector engineers are trained on AS-interface and can help design and implement a network on industrial equipment. On-site technical support is available and application assistance is immediate by calling our technical support hotline: 800-441-8246.

#### Aggressive product development

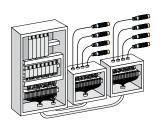
ifm is committed to investing in new product development for AS-interface. Our goal is to improve functionality, simplify installation and maintain competitive price points.

# Point-to-point wiring vs. AS-i networking

Industrial automation systems require a large amount of control devices. The number of binary actuators and sensors placed on a typical system has grown over the years.

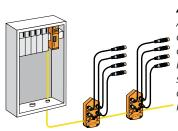
Current methods for wiring include point-to-point connection or bus systems. However, point-to-point wiring results in large wire bundles, and bus systems can be too complex for networking simple binary devices.

As a solution to these challenges, ifm offers the Actuator Sensor interface (AS-i), a simple network for actuators and sensors. AS-i is cost-effective, easy to install, and features modular components that offer design flexibility. AS-i is a complete networking solution for industrial control applications.



#### **Before**

Point-to-point wiring is still the most common wiring method found in industry. One cable from each device results in large wire bundles running through the system. Due to the sheer volume of wires, installation time is considerable and troubleshooting is complex.



#### After

AS-i network connects multiple binary devices with only one 2-wire cable, completely eliminating wire bundles. Its simple, plug-and-play wiring supports all topologies and eliminates device profiles and expensive hardware.



Visit www.ifm.com/us to view all AS-i networking products.

20/30 Cvlinder / valve Photoelectrics/ Distance / Encoders / Company 🔕 IO-l ink Inductive Capacitive Ultrasonic lasers/fiber optics Application specific Speed monitors inspection 22 - 55 56 - 61 72 - 111 112 - 117 118 - 119 120 - 127 128 - 143



#### A simple 2-wire flat cable

The normal collection of wire bundles are replaced by a single, two-wire flat cable that carries both data and power.



#### Insulation displacement

Insulation displacement technology enables fast connection to all devices. The cable is pierced to make the electric connection and features a mechanical profile to proper insure polarity.



#### Flexible topology

AS-i supports topologies including open tree, ring, star, and trunk and drop lines to allow maximum design freedom.



#### **Extremely fast system**

Data transfer is fast – less than 10 ms on a fully-loaded system of 248 inputs and 248 outputs.



#### **Cost effective**

Since actuators and sensors are among the least expensive devices on a network, their connecting hardware should be comparable in price. AS-i's price-per-point is one of the best in industry.



#### Modular system

AS-i's design flexibility makes it a true plug-and-play networking system. Modular machines can be easily connected with the aid of splitter modules to form a production line.



#### Best fit

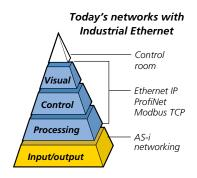
Actuator and sensor manufacturers developed AS-i for the sole purpose of connecting actuators and sensors. Every component on the network is specially designed to fit these binary devices.

# Industrial Ethernet and AS-i networking offer the best of both worlds

Industrial Ethernet (IE) is commonly applied as the networking protocol for automation and plant control. IE is well known in industry, can carry large packets of data, and is ideal for HMIs, PLCs, drives, and barcode scanners.

For bit-level data such as sensors and actuators – which account for 90% of devices in automation – a lower level I/O network, such as AS-i, is better suited for these devices.

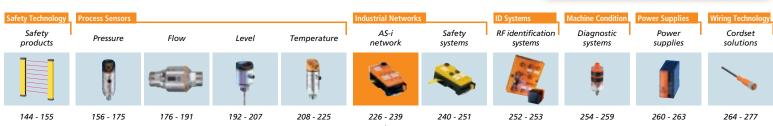
AS-i offers a better alternative to wiring bit-level devices and is an ideal complement to Industrial Ethernet at the I/O level. A single Ethernet IP address can transmit up to 992 I/O points. AS-i uses quick plug-and-play functionality that simplifies installation in the controls architecture.





ifm efector is one of 11 founding members of the AS-interface Association, established in 1990.
AS-i is a non-profit independent organization that is currently supported by more than 100 vendors worldwide.







## **AS-i system overview**

All of the components needed to create a complete AS-i system are illustrated in this overview. Because of its flexibility, an AS-i system has unlimited design capabilities. Choose from a variety of masters, I/O modules, power supplies and accessories depending on your current controls platform and application environment.

AS-i Master / Gateway Controls the data transfer for the AS-i network.

#### **AS-i Power Supply**

Couples power and signal together for transmission over the 2-wire flat cable.

#### **Cabinet Module**

Designed to be an inexpensive solution for connecting control cabinet I/O to the AS-i

#### **Compact Field Module**

Designed specifically for harsh environments.

#### **Quick Slide Field Modules**

IP67 module features a mounting technology that does not require tools for installation.

#### **Quick Slide Pneumatic Output Modules**

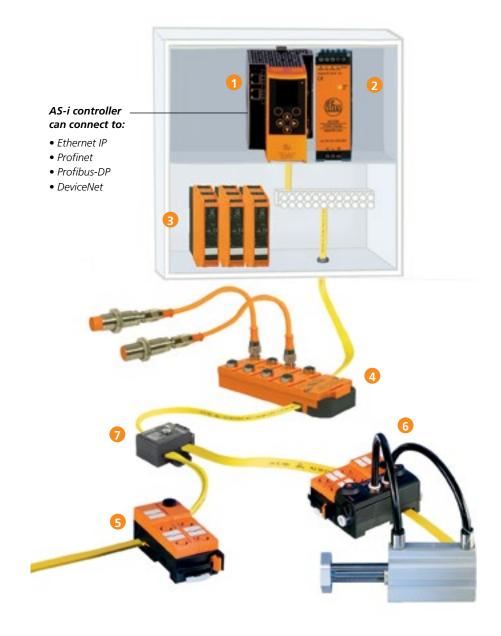
4 inputs and 1 or 2 solenoid outputs integrated into one housing.

#### **Splitter Module**

Allows for maximum flexibility in both the design and commissioning phases of a project.

#### **Technical Specifications:**

- 62 nodes per master
- 41/40 maximum per node (248 inputs/248 outputs per master)
- 100 m network length (up to 300 m with repeaters)
- Less than 10 ms scan time on a fully loaded system (62 nodes)





Company



🔕 IO-l ink





Capacitive



Cvlinder / valve



Photoelectrics/



Distance /



Ultrasonic





22 - 55

56 - 61

62 - 71

72 - 111

112 - 117

118 - 119

120 - 127





## Controllers and gateways

- AS-i Controllers provide direct connection of AS-i to EtherNet/IP, Profibus and to DeviceNet
- AS-i Backplane Masters provide connection of AS-i to most PLCs
- Single or dual master options available for application versatility
- User friendly display for setup and diagnostics

Туре	Number o AS-i Maste	ers Data I	amming nterface	Fieldbus Interface	AS-i Version	Curren Consumption 24 V DC (r	n From Co	Current nsumption Froi AS-i (mA)	m Part No.	List Price (1-pc.)
AS-i Ether	net / IP Contr	oller-E • Ful	l master fu	nctions • Co	lor graphic di	splay				
	1	Ethern	et RJ 45	Ethernet IP	3.0	< 500		< 10	AC1421	\$1,193.00
	2	Ethern	et RJ 45	Ethernet IP	3.0	< 500		< 10	AC1422	\$1,434.0
AS-i Profir	net Gateway	• Full maste	r functions	• Color grap	hic display					
	1	Ethern	et RJ 45	Profinet	3.0	< 500		< 10	AC1401	\$1,193.0
	2	Ethern	et RJ 45	Profinet	3.0	< 500		< 10	AC1402	\$1,434.0
AS-i Profik	ous Gateway	<ul> <li>Full maste</li> </ul>	r functions	• Color gra	ohic display					
	1	Ethern	et RJ 45	Profibus-DP	3.0	< 500		< 10	AC1411	\$1,069.0
	2	Ethern	et RJ 45	Profibus-DP	3.0	< 500		< 10	AC1412	\$1,238.0
SmartLink	DP • AS-i ga	teway / Prof	fibus DP • F	ull master f	unctions • Gr	aphic display	1			
Ė	1		_	Profibus-DP	3.0	_		< 200	AC1375	\$927.00
200	2		_	Profibus-DP	3.0	< 400		< 10	AC1376	\$1,153.0
AS-i Devic	eNet controll	er E • AS-i c	ontroller w	ith DeviceN	et interface •	Full master t	functions • G	raphic display	1	
Gii .	1		_	DeviceNet	3.0	< 500		< 10	AC1318	\$1,529.0
100	2		_	DeviceNet	3.0	< 500		< 10	AC1324	\$1,727.0
Туре		Application	n			O and iguration		Number of AS-i Masters	Part No.	List Price (1-pc.)
AS-i Backp	olane Masters	;								
V	AS-i Ma	ster for SLC5 F	LC Platform		inputs and 248 ( len-Bradleys' RSI AS-i v	,		2	U71000	\$1,530.0
		or Compactlog 1500 PLC platf			inputs and 248 ( len-Bradleys' RSI AS-i v			1	U71003	\$854.00
	AS-i master	for Controllog	ix PLC platfor		inputs and 248 ( len-Bradleys' RSI AS-i v			2	U71005	\$1,479.0
ty Technology	Process Sensors				Industrial Network	(S	ID Systems	<b>Machine Condition</b>	Power Supplies	Wiring Technolog
Safety products	Pressure	Flow	Level	Temperature	AS-i network	Safety systems	RF identification systems	Diagnostic systems	Power supplies	Cordset solutions
			F			<b>&amp;</b>		•		
144 - 155	156 - 175	176 - 191	192 - 207	208 - 225	226 - 239	240 - 251	252 - 253	254 - 259	260 - 263	264 - 277






## AS-i power supplies

- High efficiency design generates less heat and eliminates external cooling
- Couples and de-couples power and signal for transmission over the network
- Compact housing with DIN rail occupies minimal cabinet space
- Selectable 115 / 230 VAC input voltage with short circuit and overload protection

Туре	Dimensions (mm)	Output Current AS-i (A)	Output Voltage AS-i (V)	Nominal Voltage (V)	Efficiency (%)	Part No.	List Price (1-pc.)
Power sup	ply						
	40 x 124 x 114.6	2.8	30.5 DC	115 / 230 AC	η = 86.9	AC1256	\$331.00
	40 x 124 x 114.6	4	30.5 DC	115 / 230 AC	η = 88	AC1254	\$454.00
	62 x 124 x 114.6	8	30.5 DC	115 / 230 AC	η = 89.4	AC1258	\$540.00
	40 x 124 x 114.6	4	30.5 DC	24 DC	η = 90.5	AC1257	\$416.00
Power sup	ply • 3-phase						
	62 x 124 x 114.6	8	30.5 DC	3 x 400 AC	η = 92	AC1253	\$604.00







## **Cabinet modules**

- DIN rail mountable modules designed for cabinet or junction box applications
- Removable combicon connectors included for easy connection of periphery devices
- Low profile models available for small enclosures
- Integrated socket for easy addressing

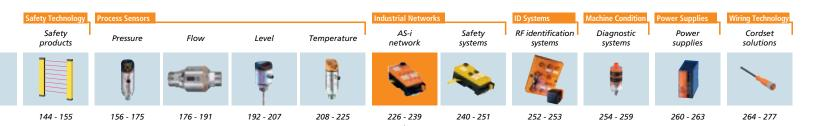
Туре	Dimensions (mm)	No. of Inputs	No. / Type of Outputs	Max. Input Current per Module	Output Current per Channel / Total (A)	AS-i Profile	AS-i Version	Extended Addressing Mode	Part No.	List Price (1-pc.)
ini modu	les for small cab	inets								
	59 x 25 x 129	4	4 PNP	200	1 / 4	S-7.A.7	3.0	yes	AC3200	\$161.00
	59 x 25 x 129	4	4 PNP	1000	1 / 4	S-7.A.7	3.0	yes	AC3201	\$161.00
£ .	108 x 25 x 123	4	4 relay	200	6/6	S-7.A.7	3.0	yes	AC3220	\$176.00
1	108 x 25 x 123	4	4 relay	1000	6/6	S-7.A.7	3.0	yes	AC3221	\$176.00
binet I/C	) modules for sn	nall cabin	ets							
	25 x 114 x 105	4	_	200	_	S-0.A.E	2.1	yes	AC2250	\$129.00
	25 x 114 x 105	_	4 PNP	_	1 / 4	S-8.0.E	2.1	no	AC2252	\$152.00
#	25 x 114 x 105	4	4 PNP	200	1 / 4	S-7.0.E	2.1	no	AC2251	\$175.00
	25 x 114 x 105	4	4 PNP	200	1 / 4	S-7.A.7	3.0	yes	AC2261	\$175.00
	25 x 114 x 105	4	3 PNP	200	1/3	S-7.A.E	2.1	yes	AC2264	\$175.00
	25 x 114 x 105	4	4 PNP	200	1 / 4	S-7.A.7	3.0	yes	AC2267	\$176.00
	25 x 114 x 105	4	2 relay	200	6/6	S-7.A.E	2.1	yes	AC2256	\$181.00
	50 x 114 x 105	4	4 relay	200	6/6	S-7.0.E	2.1	no	AC2258	\$224.00

#### Accessories

Туре	Description	Part No.	List Price (1-pc.)
-	Addressing unit	AC1154	\$509.00
	Cable for addressing unit	E70213	\$22.00

#### **Technical Specs**

Output voltage supply: AC2267, AC3201, AC3221:
24 VDC power supply for inputs and outputs
All other models: AS-i power supply for inputs only
and 24 VDC power supply for outputs only







# I/O field modules for industrial automation

- Field modules feature digital inputs and/or digital outputs
- Modules offer three directions of rotation for AS-i cable that provide flexible installation
- Simple mounting, no tools required

Туре	Dimensions (mm)	No. of Inputs	No. / Type of Outputs	Max. Input Current per Module (mA)	Output Current per Channel / Total (A)	AS-i Profile	AS-i Version	Extended Addressing Mode	Part No.	List Price (1-pc.)
	45 x 103 x 45	4	_	200	_	S.0.A.E	2.1	yes	AC5215	\$167.00
	45 x 103 x 45	4	-	1000	_	S.0.A.E	2.1	yes	AC5290	\$167.00
0.0	45 x 103 x 45	-	4 PNP	-	1 / 2	S.8.0.E	2.1	no	AC5208	\$186.00
0.0	45 x 103 x 45	2	2 PNP	100	1 / 2	S.B.A.E	2.1	yes	AC5214	\$181.00
	45 x 103 x 45	2	2 PNP	200	0.2 / 0.2	S.B.A.E	2.1	yes	AC5224	\$181.00
0000	90 x 103 x 45	4	4 PNP	200	1 / 2	S.7.A.7	3.0	yes	AC5235	\$262.00
	90 x 103 x 45	4	4 PNP	1000	1/3	S.7.A.7	3.0	yes	AC5293	\$262.00

#### **Accessories**

Туре	Description	Part No.	List Price (1-pc.)
	Addressing unit	AC1154	\$509.00
1	Cable for addressing unit	E70213	\$22.00
9	Protective cap – 10 pack	L35001	\$8.00

#### **Patchcords**

Туре			Design	ı	Cable Length	Part No.	List Price (1-pc.)
		Male	Female	M12 straight	1 M	EVC042	\$19.00
	100	2	1 2 5 —	male to M12 straight	2 M	EVC043	\$21.00
		3 4	4 3	female	5 M	EVC044	\$22.00
	40	Male	Female	M12 straight	1 M	EVC047	\$19.00
	8	2	1 2	male to M12	2 M	EVC048	\$21.00
		3 4	4 3	90° female	5 M	EVC049	\$22.00


#### **Technical Specs**

Output voltage supply: AC5290, AC5293: 24 VDC power supply required for inputs and outputs

AC5224: AS-i power supply for inputs and outputs

All other models: AS-i power supply for inputs only and 24 VDC power supply for outputs only

Can't find the right sensor for your application, call 800-441-8246 or visit www.ifm.com/us







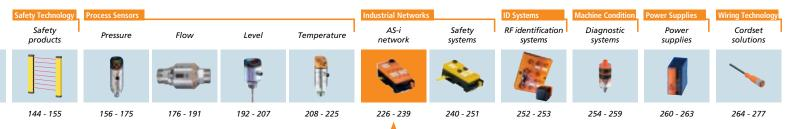
# Fully potted I/O field modules for outdoor and high vibration areas

- Low profile housing
- Fully potted for outdoor and high vibration environments (IP67 rating)
- Up to 4 amps available for output devices
- ifm ecolink technology in each port enables secure lock-in-place connection
- Flat cable base included

Туре	Dimensions (mm)	No. of Inputs	No. of Outputs	Max Input Current per Module (mA)	Output Current per Channel / Total (A)	AS-i Profile	AS-i Version	Extended Addressing Mode	Part No.	List Price (1-pc.)
VI12 Micro	DC Connectors									
	60 x 118 x 27	4	-	200	_	S-0.A.E	2.1	yes	AC2457	\$213.00
38	60 x 118 x 27	2	2 PNP	200	2/4	S-3.F.E	2.1	no	AC2458	\$254.00
	60 x 152 x 27	4	4 PNP	200	2/4	S-7.F.E	2.1	no	AC2459	\$344.00
M8 Pico D	C Connectors									
2	30 x 90.5 x 23.5	2	2 PNP	180	180 mA / 180 mA	S-B.A.E	2.1	yes	AC2482	\$155.00
į	30 x 90.5 x 23.5	4	-	180	_	S-0.A.E	2.1	yes	AC2484	\$146.00
	30 x 134.5 x 23.5	8	_	180	-	S-7.A.A.	3.0	yes	AC2488	\$185.00

Accessories			
Туре	Description	Part No.	List Price (1-pc.)
	Addressing unit	AC1154	\$509.00
<b>\</b>	Addressing cable	E70423	\$43.00
•	Protective cap – 10 pack	L35001	\$8.00

Patchcords						
Туре		Desig	n	Cable Length	Part No.	List Price (1-pc.)
	Male	Female	M12 straight	1 M	EVC042	\$19.00
(6)	2 1	1 2	male to M12 straight	2 M	EVC043	\$21.00
	3 4	4 3	female	5 M	EVC044	\$22.00
<b>(6)</b>	Male	MI	M12 straight	1 M	EVC047	\$19.00
8	2 1		male to M12	2 M	EVC048	\$21.00
	3 4	4 3	90° female	5 M	EVC049	\$22.00
	Male	Female	M8 straight	1 M	EVC267	\$23.00
4	4	4	male to M8 straight	2 M	EVC268	\$25.00
	103 001		female	5 M	EVC269	\$28.00
	Male	Female	MO straight	1 M	EVC277	\$23.00
6	4	4	M8 straight male to M8	2 M	EVC278	\$25.00
	1 3	3 1	90° female	5 M	EVC279	\$28.00







## I/O modules for harsh environments

- Stainless steel modules for use in harsh applications
- Resistant to standard cleaning agents (Ecolab tested)
- AS-i and 24 V supply via common M12 connector
- For direct use in wet areas (protection ratings IP 68 and IP 69 K)
- AS-i splitters high-grade stainless steel flat cable insulation displacement connector suitable for field use


Туре	Dimensions (mm)	No. of Inputs	No. of Outputs	Max Input Current per Module (mA)	Output Current per Channel / Total (A)	AS-i Profile	AS-i Version	Extended Addressing Mode	Part No.	List Price (1-pc.)
I/O module	s for harsh envi	ronments								
	Ø137.3 x 80	8 passive splitter	-	-	4/4	_	-	-	AC2900	\$212.00
	Ø137.3 x 80	4	3 PNP	200	0.7 / 2.1	S-7.A.E.	2.1	yes	AC2904	\$402.00
00	Ø137.3 x 80	8	_	400	-	S-0.A.E.	2.1	yes	AC2910	\$374.00

#### Micro DC patchcords 5-pin MPPE jacket

Туре		Desig	n	Cable Length	Part No.	List Price (1-pc.)
	Male	Female		0.3 M	EVF058	\$39.00
/	iviaic	remaie	M12 straight	0.6 M	EVF059	\$40.00
11	2 1	1 2	male to	1 M	EVF060	\$41.00
610	3 4	4 3	M12 straight female	2 M	EVF061	\$43.00
			remaie	5 M	EVF062	\$46.00
				10 M	EVF063	\$53.00

#### Accessories

Туре	Description	Part No.	List Price (1-pc.)
1	Flat cable, AS-i and auxiliary, to 4-pin female M12 Micro DC connector, 316 SS, EPDM O-ring	E70354	\$43.00
	Flat cable to 4-pin female M12 Micro DC connector, 316 SS, EPDM O-ring	E70454	\$31.00
1	Flat cable splitter, two channel, AS-i or auxiliary, 8 A current rating, 316 SS, EPDM O-ring	E70377	\$41.00





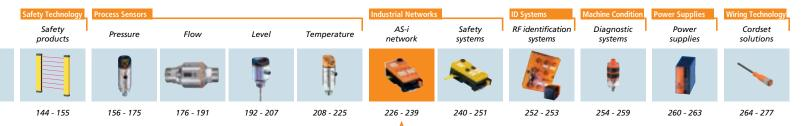


## Analog I/O field modules

- Modules available for various industrial environments
- High resolution and transfer rates
- Up to 4 inputs or 4 outputs of 4...20 mA or 0...10 V per module

25 x 114 x 105	Туре	Dimensions (mm)	No. of Inputs	No. of Outputs	Max Input Current per Module (mA)	AS-i Profile	AS-i Version	Extended Addressing Mode	Part No.	List Price (1-pc.)
25 x 114 x 105	Analog I/C	modules for the	e cabinet							
25 x 114 x 105		25 x 114 x 105	4 x 420 mA	-	100 (500)	S-7.3.E	2.1	no	AC2216	\$626.00
25 x 114 x 105	#	25 x 114 x 105	4 x 010 V	_	100 (500)	S-7.3.E	2.1	no	AC2217	\$626.00
Analog I/O modules with quick slide housing  45 x 103 x 45		25 x 114 x 105	_	4 x 020 mA	-	S-7.3.6	2.1	no	AC2218	\$626.00
Analog I/O modules with quick slide housing  45 x 103 x 45		25 x 114 x 105	_	4 x 010 V	-	S-7.3.6	2.1	no	AC2219	\$626.00
45 x 103 x 45		25 x 114 x 105	4 x Pt100	-	80 mA	S-7.3.E	2.1	no	AC2220	\$617.00
45 x 103 x 45	Analog I/C	) modules with q	uick slide housi	ing						
45 x 103 x 45		45 x 103 x 45	4 x 420 mA	_	2000 mA	S-7.3.E	2.11 + 3.0	no	AC5216 <sup>1</sup>	\$390.00
45 x 103 x 45	-	45 x 103 x 45	_	2 x 420 mA	50 mA	S-7.3.5	2.11 + 3.0	no	AC5218	\$195.00
## According to the first standard housing ## According for harsh environments  ## According to the first standard for harsh environments ## According for harsh environments		45 x 103 x 45	2 x 420 mA	_	250 mA	S-7.3.D	2.11 + 3.0	no	AC52221	\$318.00
Analog I/O modules with compact housing  60 x 118 x 27  2 x 420 mA	9.0	45 x 103 x 45	2 x 420 mA	_	250 mA	S-7.3.D	2.11 + 3.0	no	AC5223 <sup>2</sup>	\$318.00
60 x 118 x 27 2 x 420 mA - 200 mA S-7.3.D 2.1 no AC2402¹ \$3 60 x 118 x 27 2 x 420 mA 200 mA S-7.3.D 2.1 no AC2403² \$3  Analog I/O modules with standard housings  83 x 90 4 x 420 mA - 100 (500) S-7.3.E 2.1 no AC2516 \$6 83 x 90 4 x 010 V - 100 (500) S-7.3.E 2.1 no AC2517 \$6 83 x 90 - 4 x 020 mA - S-7.3.6 2.1 no AC2518 \$6 83 x 90 - 4 x 010 V - S-7.3.6 2.1 no AC2519 \$6  Analog I/O modules for harsh environments  Ø137.3 x 80 4 x 420 mA - 380 mA S-7.3.E. 2.1 no AC2916¹ \$6		45 x 103 x 45	2 x digital 1 x 420 mA	1 x 420 mA	200 mA	S-7.5.5	3.0	no	AC5230	\$353.00
60 x 118 x 27 2 x 420 mA 200 mA S-7.3.D 2.1 no AC2403 2 \$3  Analog I/O modules with standard housings  83 x 90 4 x 420 mA - 100 (500) S-7.3.E 2.1 no AC2516 \$6 83 x 90 4 x 010 V - 100 (500) S-7.3.E 2.1 no AC2517 \$6 83 x 90 - 4 x 020 mA - S-7.3.6 2.1 no AC2518 \$6 83 x 90 - 4 x 010 V - S-7.3.6 2.1 no AC2519 \$6  Analog I/O modules for harsh environments  Ø137.3 x 80 4 x 420 mA - 380 mA S-7.3.E. 2.1 no AC2916 1 \$6	Analog I/C	modules with c	ompact housing	9						
Analog I/O modules with standard housings    83 x 90	-	60 x 118 x 27	2 x 420 mA	-	200 mA	S-7.3.D	2.1	no	AC24021	\$324.00
83 x 90  4 x 420 mA	學	60 x 118 x 27	2 x 420 mA		200 mA	S-7.3.D	2.1	no	AC2403 <sup>2</sup>	\$333.00
83 x 90	Analog I/C	modules with s	tandard housin	gs						
83 x 90 - 4 x 020 mA - S-7.3.6 2.1 no AC2518 \$6 83 x 90 - 4 x 010 V - S-7.3.6 2.1 no AC2519 \$6 Analog I/O modules for harsh environments  Ø137.3 x 80 4 x 420 mA - 380 mA S-7.3.E. 2.1 no AC2916 \$6		83 x 90	4 x 420 mA	_	100 (500)	S-7.3.E	2.1	no	AC2516	\$641.00
83 x 90 - 4 x 010 V - S-7.3.6 2.1 no AC2519 \$6  Analog I/O modules for harsh environments  Ø137.3 x 80 4 x 420 mA - 380 mA S-7.3.E. 2.1 no AC29161 \$6	0 1	83 x 90	4 x 010 V	_	100 (500)	S-7.3.E	2.1	no	AC2517	\$641.00
Analog I/O modules for harsh environments  Ø137.3 x 80  4 x 420 mA		83 x 90	_	4 x 020 mA	_	S-7.3.6	2.1	no	AC2518	\$641.00
Ø137.3 x 80 4 x 420 mA – 380 mA S-7.3.E. 2.1 no <b>AC2916</b> 1 <b>\$6</b>		83 x 90	_	4 x 010 V	-	S-7.3.6	2.1	no	AC2519	\$641.00
2137.3 X 60	Analog I/C	modules for ha	rsh environmen	its						
Ø137.3 x 80 4 x 420 mA – 380 mA S-7.3.E. 2.1 no <b>AC2923</b> <sup>2</sup> <b>\$6</b>	<i>~</i>	Ø137.3 x 80	4 x 420 mA	-	380 mA	S-7.3.E.	2.1	no	AC29161	\$667.00
		Ø137.3 x 80	4 x 420 mA	-	380 mA	S-7.3.E.	2.1	no	AC2923 <sup>2</sup>	\$667.00

1) for 2 and 3-wire sensors 2) for 2 and 4-wire sensors







## Pneumatic airboxes

- Pneumatic airboxes feature digital inputs combined with pneumatic outputs
- Airboxes offer three directions of rotation for AS-i cable that provide flexible installation
- Simple mounting, no tools required

Туре	Dimensions (mm)	No. of Inputs	Output Supply Voltage	No. of Outputs	Max Input Current per Module (mA)	AS-i Profile	AS-i Version	Extended Addressing Mode	Part No.	List Price (1-pc.)
Digital i	nputs with tv	vo 3/2 w	ay valve	s						
	85 x 108 x 50	4	24 VDC	2 single acting cylinders, monostable	200	S-7.A.E	2.1	yes	AC5243	\$343.00
	85 x 108 x 50	4	AS-i	2 single acting cylinders, monostable	200	S-7.A.E	2.1	yes	AC5228	\$343.00
Digital i	nputs with or	ne 5/2 w	ay valve							
	85 x 108 x 50	4	24 VDC	1 double acting cylinder, monostable	200	S-7.A.E	2.1	yes	AC5249	\$305.00
	85 x 108 x 50	4	24 VDC	1 double acting cylinder, bistable	200	S-7.A.E	2.1	yes	AC5253	\$368.00
	85 x 108 x 50	4	AS-i	1 double acting cylinder, monostable	200	S-7.A.E	2.1	yes	AC5246	\$305.00
	85 x 108 x 50	4	AS-i	1 double acting cylinder, bistable	200	S-7.A.E	2.1	yes	AC5251	\$368.00
Digital i	nputs with or	ne 5/3 w	ay valve							
312	85 x 108 x 50	4	AS-i	1 double acting cylinder	200	S-7.A.E	2.1	yes	AC5270	\$390.00
	85 x 108 x 50	4	24 VDC	1 double acting cylinder	200	S-7.A.E	2.1	yes	AC5271	\$390.00

<b>Accessories</b>	
71000301103	

Туре	Description	Part List Prio No. (1-pc.)		
	Addressing unit	AC1154	\$509.00	
	Cable for addressing unit	E70213	\$22.00	
•	Protective cap – 10 pack	L35001	\$8.00	
-	Silencer – 10 pack	E75232	\$55.00	
a -1	Push-in T-fitting – 10 pack	E75227	\$60.00	
testa	Push-in L-fitting – 10 pack	E75228	\$53 .00	

#### **Patchcords**

Туре	Design		Cable Length	Part No.	List Price (1-pc.)	
-0	Male	Female	M12 straight	1 M	EVC042	\$19.00
(6)	2	1 2	male to M12 straight	2 M	EVC043	\$21.00
	3 4	4 3	female	5 M	EVC044	\$22.00
40	Male	Female	M12 straight	1 M	EVC047	\$19.00
8	2	1 2	male to M12	2 M	EVC048	\$21.00
	3 4	4 3	90° female	5 M	EVC049	\$22.00











Cylinder / valve



Photoelectrics/



Distance /



Ultrasonic



6 - 21

22 - 55

56 - 61

62 - 71

72 - 111

112 - 117

118 - 119

120 - 127

128 - 143





# PCB modules for pushbutton applications

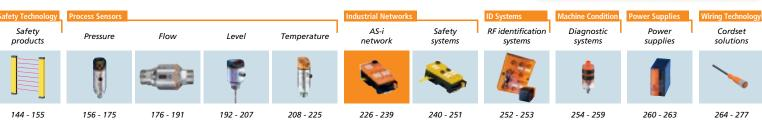
- PCB module for control cabinets
- Easy connection with cables or screw terminals
- Up to 4 inputs and 4 outputs for pushbuttons and LEDs
- Short circuit and overload protected

Туре	Dimensions (mm)	No. of Inputs	No. of Outputs	Connection	Supply Voltage (V DC)	Max Input Current per Module (mA)	AS-i Profile	AS-i Version	Extended Addressing Mode	Part No.	List Price (1-pc.)
	31 x 77 x 12	4	4	Wire	1831.6	150	S-7.A.7	3.0	yes	AC2750	\$121.00
	31 x 77 x 12	4	4	Screw terminals	1831.6	150	S-7.A.7	3.0	yes	AC2752	\$121.00
	105 x 45	4	3	Wire	26.531.6	120	S-7.A.E	3.0	yes	AC2739	\$179.00
	32 x 44 x 9	2	1 LED	Cable	26.531.6	50	S-7.A.E	2.11	yes	AC2729	\$140.00

#### **Technical Specs**

Output voltage (AS-i): 18...31.6 V DC < 180 mA Current consumption: Current rating per module: 150 mA Short circuit protection: yes Overload protection: yes -25...55 °C Ambient temperature: AS-i specification: 2.11 + 3.0Extended addressing mode: Housing material: potted PC









## **Cables**


- Flat cable provides 2-wire communication and power for AS-i network
- Flat cable easily connects I/O modules

Туре	Description	Environments	Part No.	List Price (1-pc.)
AS-i cable				
	AS-i flat cable, yellow, available in lengths of 100 m, EPDM	Industrial automation	E74005	\$229.00
	AS-i flat cable, black available in lengths of 100 m, EPDM	Industrial automation	E74015	\$229.00
	AS-i flat cable, yellow available in lengths of 100 m, TPE	Oils and coolants	E74205	\$438.00
	AS-i flat cable, black available in lengths of 100 m, TPE	Oils and coolants	E74215	\$438.00
	AS-i flat cable, grey available in lengths of 100 m, PVC	Wet and caustic	U71002	\$373.00
	AS-i flat cable, black available in lengths of 100 m, TPE-PVC compound	Wet and caustic	E74310	\$603.00
	AS-i flat cable, yellow available in lengths of 100 m, TPE-PVC compound	Wet and caustic	E74300	\$630.00

#### **Accessories**

Туре	Description	Part No.	List Price (1-pc.)
	Flat cable stripping tool	E70062	\$37.00
m del	Cable clip for AS-i cable – 100 pack	E70067	\$95.00
->>	Heat-shrink cap for sealing the flat cable ends – 10 pack	E70113	\$16.00

Туре	Description	Part List Pri No. (1-pc.		
	Flat cable seal – 10 pack	E70413	\$37.00	
•	Cable gland 1/2" NPT	E10101	\$7.00	
	Cable grommet PG11 for AS-i flat cables – 10 pack	AC3003	\$21.00	






## Adapters and accessories

- Splitter boxes split either AS-i or 24 VDC flat cable
- Insulation displacement connector distributes AS-i voltage and the external 24 V supply to an M12 socket

Туре	Description	Part No.	List Price (1-pc.)
Flat cable splitte	ers		
	Flat cable splitter, two channel, 8A current rating	E70381	\$23.00
1	Flat cable splitter, two channel, AS-i or auxiliary, 8 A current rating, 316 SS, EPDM O-ring	E70377	\$41.00
	Flat cable splitter, four channels, AS-i or auxiliary, 8 A current rating	E70600	\$46.00
Flat cable to M1	2 taps		
	Insulation displacement connector	E70487	\$29.00
50	Flat cable to 4-pin female M12 Micro DC connector, 1 m length	E70481	\$29.00
**	Flat cable to 4-pin female M12 Micro DC connector	AC5005	\$15.00
	Flat cable, AS-i and auxiliary, to 4-pin female M12 Micro DC connector, 316 SS, EPDM O-ring	E70354	\$43.00
	Flat cable to 4-pin female M12 Micro DC connector, 316 SS, EPDM O-ring	E70454	\$31.00
	Distributes AS-i and external voltage via M12 connector	E70588	\$52.00
<b>1</b>	Flat cable to M12 connector, 303 SS	E70271	\$16.00
	Transitions flat cable to round cable, 2 m length	E70498	\$18.00





# Seamless Integration of Safety Components

ifm efector's Safety at Work system connects safety-related components directly to the AS-i network to provide seamless integration into standard PLCs and higher level industrial networks.

Mechanical safety components such as door switches, emergency stop buttons and safety input modules are connected with the AS-i two-wire cable that carries power and signal to each safety device. The system simplifies wiring by eliminating wire bundles that form when connecting numerous input/output devices.

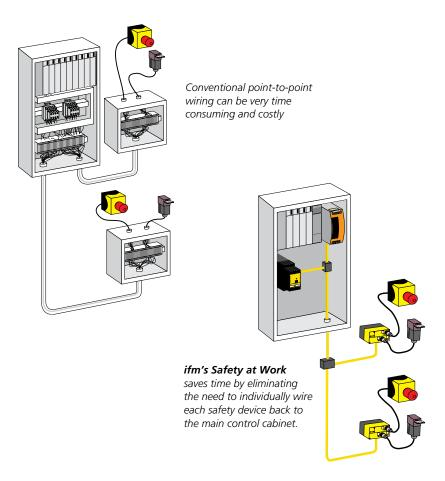
Plug-and-play wiring reduces installation time and eliminates junction boxes and additional input cards. The system provides fast and flexible expansion. Any modifications to the system, such as changing or adding e-stop buttons can be made quickly and easily. Safety zones can be configured and changed through a drag-and-drop configuration software.

The Safety at Work system provides status indication and diagnostic information for each safety device. The system offers increased diagnostic feedback for trouble-shooting and indicates where and when a fault occurs – without the need for additional wires for feedback.


### **Simplify Your Safety Wiring**

For networking safety components, point-to-point wiring is still the most common wiring method on industrial machines. This type of wiring results in large wire bundles running through the system. Due to the sheer volume of wires, installation time is considerable and troubleshooting is complex.

ifm's Safety at Work system is a simple solution for integrating all of your safety components with one two-wire cable. Its plug-and-play wiring supports all topologies and can be connected to most standard PLCs and higher level networks.



Visit www.ifm.com/us to view all Safety at Work networking products.





#### Saves wiring time

Safety at Work is plug-and-play. Connect an entire safety system with one cable that carries both data and power. This eliminates the need to individually wire each safety device back to the main control cabinet.



#### Simplifies design and build time

With less wires to handle, termination points are reduced. The system uses minimal cabinet space and machine drawings are less complex.



#### Saves time in disassembly and rebuild

Save installation and reduce rebuild-time by days. Equipment can be disassembled and rebuilt faster with Safety at Work's single-cable design.



#### **Provides diagnostic feedback**

The Safety at Work system provides increased diagnostic feedback for trouble-shooting. The system indicates where and when a fault occurs without any additional wiring.



#### Simple zone control

No more wiring changes! Safety zones can be configured easily and changed through a drag-and-drop configuration software.



#### **Universal connectivity**

The Safety at Work system can be used directly with most major PLCs including Allen Bradley and Siemens, as well as, DeviceNet, Profibus, and Ethernet bus systems. There are no requirements for special safety PLCs.



#### Flexible topology

The Safety at Work system can be configured in ring, star, and trunk and drop topologies. The system is also capable of handling multiple safety zones on one network.



#### Implements standard safety devices

The system is designed to use standard mechanical safety devices including door switches and e-stop buttons. There are no requirements to use system specific I/O devices.



#### Approved technology

Complies with the requirements:, Type 4 (IEC 61496-1), SIL 3 (IEC 61508), SILcl 3 (IEC 62061) and PL e (EN ISO 13849-1)

#### Safety RF identification Diagnostic AS-i Safetv Power Cordset Pressure Flow Level Temperature products network systems systems systems supplies solutions 240 - 251 252 - 253 144 - 155 156 - 175 192 - 207 208 - 225 226 - 239 254 - 259 264 - 277

#### Internationally approved

An international consortium of automation suppliers designed Safety at Work to reduce the cost of connecting widely distributed safety I/O. The Safety at Work system is the first fully-approved industrial safety networking system. The system is rated by TUV for up to SIL 3 according to IEC 61508, IEC 62061, and PL e according to ISO 13849-1.

The Safety at Work system uses the internationally accepted AS-i protocol. With over 3 million nodes installed, AS-i has been a major success in automation since 1994.



### Safety at Work system overview

Safety at Work utilizes the standard AS-i protocol. This provides the backbone for the system to transmit safety-related information. The basis is the transmission of dynamic code sequences (8x4-bit data sequence) which are stored in every safety module.



During installation and start-up, the safety monitor must learn these code sequences. While in operation the safety monitor constantly compares the target sequence with the current

safety module. If the safety module provides a wrong code sequence (e.g. 4x0 bit), the safety monitor switches to the safe state.

- Saves wiring time
- Simplifies design and build time
- Provides diagnostic feedback without additional wires
- Saves time in disassembly and rebuild
- Simple expandability
- ✓ Approved technology to IEC61508 and EN ISO13849
- Simple zone control up to 8 safety zones





#### Controllers and Gateways

Various controller options are available to fit directly to a plc or connected to higher-level networks such as EtherNet IP, Profibus, etc. A standalone option is available that can act as a plc.

See page 229.



#### **Power Supplies**

Safety-at-Work power supplies provide power for network modules and input devices. Also, 24 VDC power supplies are used to provide power to output devices over the Safetyat-Work network.

See page 230.



#### **Safety Relays**

ifm safety relays, or monitors, evaluate the data exchange between the safety modules and the Safety-at-Work controls. If the data transmission is disrupted or a wire-break occurs, the safety relay will fail to safe.

See page 244.

IO-Link
<b>⊘</b> IO-Link

Inductive

Capacitive



Photoelectrics/ lasers/fiber optics Application specific



Distance /

Ultrasonic



2D/3D inspection



Company



















22 - 55

56 - 61

62 - 71

72 - 111

112 - 117

118 - 119

120 - 127

128 - 143

All of the components needed to create a complete Safety at Work system are illustrated in this overview.

Because of its flexibility, a Safety at Work system has unlimited design capabilities.

Choose from a variety of controllers, I/O modules, power supplies and accessories depending on your current controls platform and application environment.





#### Safe input modules

I/O Modules are used to connect standard safety devices such as e-stops, door switches and light curtains to the Safety-at-Work System.

See page 246.



#### E-stop

Fully functional ifm e-stop buttons are designed to directly interface with the Safety at Work system.

Available with LED indication or key release.


See page 246.



#### **Guard Locking Door Switches**

AS-i door switches with guard locking have the function to keep moving-equipment safe as long as a dangerous state is present.

See page 248.



#### **Wiring Solutions**

Various AS-i splitters and branching modules can be used to provide maximum flexibility when designing and commissioning a project.

See page 238.



#### Accessories

A variety of accessories are available to help connect nodes and periphery devices to the Safety-at-Work system. In addition, products for extending the network, diagnosing faults and addressing modules are also available.

See page 239.

# Safety products

Pressure

Flow

Level

Temperature



Safety systems



RF identification



Diagnostic

systems



Power supplies

Cordset solutions





144 - 155

156 - 175

192 - 207

208 - 225



226 - 239

AS-i

240 - 251

252 - 253

254 - 259

260 - 263

264 - 277





- 2 safe electronic outputs locally, 6 triggerable outputs in the field
- 4 safe inputs or 8 standard inputs/outputs locally
- Configurable with an easy to use drag-and-drop software
- Saving of data on chip card for an easy exchange of units
- Certification to EN 62061/ SIL3, IEC 61508 / SIL3 and EN ISO13849-1/PLe

#### Safety made simpler with ifm's basic safety monitor

ifm's safety relay (monitor) evaluates the data exchange between safety modules and the AS-i controls. If the data transmission is disrupted or a wire break occurs, the safety monitor will fail to safe.

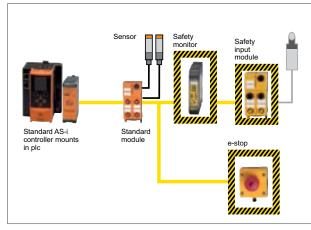
As a component of the AS-i Safety at Work system, the safety relay monitors the code sequences that are to be transmitted. In the case of message deviations or timeouts, the AS-i safety monitor ensures the safe state of the system. The new AS-i safety monitor processes up to four safe inputs or eight standard inputs / outputs locally and up to 31 safety modules / intelligent e-stops. One AS-i safety relay can replace many traditional safety relays.

The ASIMON configuration and diagnostic software provides clear and quick assignment of the safety-related components via a simple drag-and-drop interface.


Safety relay functions such as "e-stop", "stop categories 0 or 1", "two-hand operation", "enable switch" can be monitored via the software.

The safety monitor can be retrofitted on existing AS-i installations. Safe and non-safe I /O signals can be transmitted via the same system bus. All controllers, power supplies and bus components can still be used.

The Safety at Work system simplifies wiring by eliminating wire bundles that form when connecting numerous input / output devices. The system provides an ideal safety solution for industries such as conveying, special machines, material handling and the food industry.



System overview with safety-related components





Туре	Dimensions	Description	Channels	Outputs	Part No.	List Price (1-pc.)
	99 x 22.5 x 114	AS-i safety monitor	2	semi-conductor	AC041S	\$844.00

#### **Accessories**

Туре	Description	Part No.	List Price
	Configuration software ASIMON V3 G2 for safety monitor	E7050S	\$177.00
	USB interface cable for the connection of the safety monitor to PC	E7051S	\$45.00
	Chip card to save the configuration data	E7052S	\$11.00
	Safety relay expansion module, 2 independent channels, without delay, for AS-i safety monitor with semi-conductor outputs	E7053S	\$323.00



Can't find the right sensor for your application, call 800-441-8246 or visit www.ifm.com/us

#### **Technical Specs**

Operating voltage: 24 V DC
AS-i interface: 1
Stop category to EN 60204-1: 0/1
Semi-conductor outputs: 2
Current rating per output: 0.7 A
Service button: yes
AS-i profile: S-7.5.5
Ambient temperature: 0...55 °C
Protection: IP 20

Connection: Combicon screw terminals



Safety Technology	Process Sensors				Industrial Networks	5	ID Systems	<b>Machine Condition</b>	Power Supplies	Wiring Technology
Safety products	Pressure	Flow	Level	Temperature	AS-i network	Safety systems	RF identification systems	Diagnostic systems	Power supplies	Cordset solutions
			<b>F</b>			<b>*</b>		•		
144 - 155	156 - 175	176 - 191	192 - 207	208 - 225	226 - 239	240 - 251	252 - 253	254 - 259	260 - 263	264 - 277





- Easy connection of standard mechanical safety devices including door switches and E-stop buttons
- Non-safe relay outputs and LED output options available
- Rated up to category 4 according to EN954-1 and SiL 3 according to IEC61508
- 2-wire flat cable carries power and signal to each safety device
- Up to 50% reduction of installation in the field


# A variety of safety I/O modules to fit your fail-safe requirements

ifm offers a variety of input/output modules that receive safe and mechanical input signals. The AS-i safety controller communicates the input signals to intelligent safety devices, such as e-stops and door switches within the Safety at Work system.


Both field and cabinet modules are available. ifm safety field input modules do not require any tools. Connection is simple and is made via the AS-i system flat cable. Cabinet modules simply mount on din rail.

Safety pcb modules are available for pushbutton applications.

Modules are available with a standard output signal and can be used with your mechanical safety devices.



ifm's quick slide safety modules (Part No. AC505S) offer simple mounting. The module can accept the AS-i flat cable in three different directions to provide flexible cable routing.





Туре	Dimensions (mm)	Inputs	Non-Safe Outputs	Part No.	List Price (1-pc.)
Quick slide sa	afety field input modules				
0.0	103 x 45 x 45	2 safe mechanical inputs	-	AC505S	\$246.00
-0	103 x 45 x 45	2 safe solid state inputs	2 non-safe outputs	AC507S	\$272.00
0.0	103 x 45 x 45	2 safe solid state inputs, aux	2 non-safe outputs	AC508S	\$272.00
010	103 x 45 x 45	2 x 2 safe solid state inputs	2 non-safe outputs	AC509S	\$265.00
Cabinet mou	nted safety modules				
	108 x 25 x 105	2 safe mechanical inputs	2 non-safe relay outputs	AC009S	\$312.00
Intelligent sa	fety e-Stop modules				
0	67 x 59 x 105	2 safe inputs	-	AC010S	\$348.00
Ö	67 x 59 x 105	2 safe inputs	-	AC011S	\$348.00
Safety PCB m	odules				
	44 x 31 x 9	2 safe mechanical inputs	-	E7015S	\$175.00
	44 x 32 x 21	2 safe mechanical inputs	-	AC015S*	\$170.00
*with contacter	pins				







- Up to 31 safety door switches can be connected per network
- Solenoid lock is rated for 2500 N force
- Large LEDs for easy status and fault indication
- Rotatable actuating head for different mounting positions
- Suited for applications up to PLd according to EN ISO 13849-1 standard

# Safety at Work intelligent door switches with guard locking

ifm's intelligent safety door switches are safety switches with an integrated solenoid lock which allow the user to implement interlocking devices according to EN 1088.

An integrated locking mechanism keeps protective doors securely locked while equipment is operating within an enclosed guarded area.





ifm safety door switches are typically mounted on the frame of the guard door. Generally the key is mounted on the moving door and the switch body is mounted to the framing so that when the door closes, the key is fully inserted into the switch.

The door switch is connected to an input module via the AS-i system cable. AS-i reduces wiring time and is the protocol for the Safety at Work system.



As AS-i safety input signals are received by the intelligent door switches, the solenoid monitoring contacts are detected. AS-i output signals trigger the guard locking solenoid and the green/red LEDs for feedback. Evaluation is made via an AS-i safety monitor.





Туре	Description	Part No.	List Price (1-pc.)
	Power to unlock, solenoid supply ext. 24 V DC	AC901S	\$393.00
<u></u>	Power to lock, solenoid supply ext. 24 V DC	AC9025	\$393.00
	Power to unlock, solenoid supply by AS-i	AC903S	\$393.00
	Power to lock, solenoid supply by AS-i	AC9045	\$393.00

#### **Accessories**

Туре	Description	Part No.	List Price
□ 30000 1 1 1 1 1 1 1 1 1 1 1 1 1 1 1 1 1 1	Safety slide bolt, metal	E7901S	\$247.00
1 1 1 1 1 1 1 1 1 1 1 1 1 1 1 1 1 1 1	Safety slide bolt, plastic	E7902S	\$157.00
04	Actuator, straight	E7903S	\$11.00
	Actuator, angled	E7904S	\$11.00

Туре	Description	Part No.	List Price
00	Hinged actuator, left/right	E7905S	\$13.00
	Hinged actuator, top/bottom	E7906S	\$16.00
50	Distribution of the AS-i voltage / external 24V supply to M12 connector, 1M cable	E70481	\$29.00
*	Distribution of the AS-i voltage to M12 socket	AC5005	\$15.00



Can't find the right sensor for your application, call 800-441-8246 or visit www.ifm.com/us

<b>Technical Specs</b>	AC901S / AC902S	AC903S / AC904S
Operating voltage:	22.531.6 V DC	22.531.6 V DC
Current consumption:	≤ 45	≤ 400
Auxiliary voltage guard locking solenoid:	24 V DC	AS-i
Locking force:	≤ 2500 N	
Life:	10 <sup>6</sup> switching ope	rations
Safety related inputs:	2	
AS-i profile:	S-7.B.E.	
Ambient temperature:	-2055 °C	
Protection:	IP 67	
Connection:	Via connector M12	2 x 1



products
144 - 155



Pressure



Flow



Level



Temperature



AS-i



Safety











Cordset

156 - 175

192 - 207

208 - 225

226 - 239

240 - 251

264 - 277





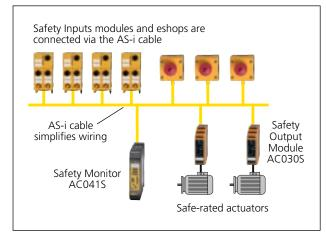
- 1 dependent safety relay output, double channel forced contacts
- 4 standard inputs (e.g. for start, EDM, etc.)
- Control category 4 according to EN 954-1, IEC 61508 / SIL 3 and EN 13849 / PL e
- 1 Local LED output (alarm) and 1 process output for optional start validation requests
- Create up to 6 independent safety zones

ifm's safe output module for the control cabinet AC030S incorporates data technology that can provide a safe output signal to motor starters or valve assemblies.


The output module is controlled by safety relay monitor, AC041S, which can be configured by using its diagnostic software ASIMON V3.0.

In conjunction with safety relay monitor, AC041S, up to 6 additional independent safety zones can be established. Each safety output module AC030S provides a decentralized safety output in the field for control of the safe-rated actuators.

The Safety at Work system simplifies wiring by eliminating wire bundles that form when connecting numerous input / output devices. The system provides an ideal safety solution for industries such as automotive assembly, conveying, special machines, material handling and the food industry.



The new Safety at Work output module enables decentralized control of actuators. Each module is mounted in the control cabinet and is connected to an actuator via the AS-i cable. In the example above, the output module is controlled by the AC041S Safety Monitor, which can ensure a safe state of the actuators.





Туре	Dimensions	Description	Non-Safe Digital Inputs	Safety Outputs	Part No.	List Price (1-pc.)			
Safety at Work output module									
	108 x 25 x 105 mm	Safe SmartLine output module	4	1 safety relay output	AC030S	\$558.00			



Can't find the right sensor for your application, call 800-441-8246 or visit www.ifm.com/us

#### **Technical Specs**

Operating voltage: 26.5...31.6 V DC Total current consumption:  $\leq$  200 mA Relay output positively driven: 1 pcs.


Max. current load of the output 2 safety-related NO contacts:

2 safety-related NO contacts: 3 A
Non-safe inputs: 4
Slide switch R/P: yes
AS-i profile: S-7.A.E.
Operating temperature: -25...55 °C
Protection: IP 20

Connection via

Combicon screw terminals: yes









- 4-port RFID controller configurable for read/write antennas or digital inputs and outputs
- Configuration through built in web page which includes read/ write capability
- Standard non-shielded M12 cables between antenna and controller
- 13.56 MHz system uses standard ISO 15693 tags for global compatibility
- Integrated Ethernet switch can be used to daisy-chain devices

# RFID high frequency system for tracking high speed processes

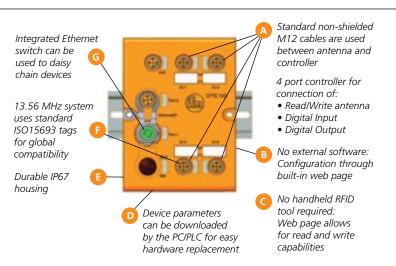
**NEW!** ifm's RFID DTE identification system is used to track, control and improve the quality of products throughout the automation process. ifm's DTE, RFID solution offers an easier and less expensive way to implement RFID. Widely used in conveying, mold / die management and pallet tracking, the DTE system is capable of reading and writing data at high speeds and can connect to all common plc's and industrial bus systems.

The robust DTE controller contains a built-in web-based tool for device setup, diagnosis and monitoring. Setting up the device can be done conveniently from the user's desk, without connection to a field bus system, for example, and thus allows the system to be tested prior to installation. No external software is necessary for configuring.

ifm's RFID antennas are tubular and rectangular shaped with M12 connection and can be used in applications where space is restricted. The read / write antennas are simply connected to the DTE controller with M12 patchcords. Because the devices use industry standard M12 connectors, no complicated wiring is necessary.

ID tags (transponders) are easy to mount to pallets or work-piece carriers. Information is quickly exchanged from the ID tag and the read / write antenna and transferred to the DTE controller providing an accurate real-time location, or any other parameters that have been set, of the pallet.











Туре	Description	Interface	Design	Part No.	List Price (1-pc.)
1 Select co	ntroller				
	RFID controller	Profibus DP	for up to 4 read/write heads type ANT4xx / ANT5xx	DTE100	\$536.00
200	RFID controller	PROFINET	for up to 4 read/write heads type ANT4xx / ANT5xx	DTE101	\$591.00
200	RFID controller	EtherNet/IP	for up to 4 read/write heads type ANT4xx / ANT5xx	DTE102	\$591.00
Wiele	RFID controller	Ethercat	for up to 4 read/write heads type ANT4xx / ANT5xx	DTE103	\$574.00
	RFID controller	Ethernet TCP/IP	for up to 4 read/write heads type ANT4xx / ANT5xx	DTE104	\$588.00

#### Select antenna(s)

Туре	Sensing Range	Dimensions (mm)	Part No.	List Price (1-pc.)
	≤ 12 mm*	M12 / L = 70 flush mountable	ANT410	\$221.00
e-mijm	≤ 18 mm*	M12 / L = 70 nonflush mountable	ANT411	\$221.00
-	≤ 18 mm*	M12 / L = 70 nonflush mountable	ANT420	\$216.00
1-C-11-11	≤ 30 mm*	M30 / L = 50 flush mountable	ANT421	\$216.00
	≤ 30 mm*	M30 / L = 50 flush mountable	ANT430	\$285.00
0	≤ 50 mm*	M30 / L = 50 nonflush mountable	ANT431	\$285.00
	≤ 60 mm*	40 x 40 x 66 nonflush mountable	ANT513	\$229.00
— <u>————————————————————————————————————</u>	≤ 50 mm*	M30 / L = 50 nonflush mountable	ANT515	\$210.00
	≤ 60 mm*	40 x 40 x 66 nonflush mountable	ANT516	\$210.00

<sup>\*</sup>As tested with E80371

#### Select patchcord for antenna connection

Туре	Design	Cable Length	Part No.	List Price (1-pc.)
	M12 straight male to	2 M	EVC013	\$20.00
	M12 straight female	5 M	EVC014	\$21.00

#### Select ID Tags

Туре	Description	Temperature	Part No.	List Price
	896 bits, Ø 50 x 3 mm	-2585 °C	E80384	\$12.00
	16 Kbits, Ø 30 x 2.8 mm	-2585 °C	E80370	\$22.00
	896 bits, Ø 22 x 3 mm	-2590 °C	E80404	\$54/10 pcs
	16 Kbits, Ø 20 x 3 mm	-2585 °C	E80349	\$70/5 pcs
0	1024 bits, Ø 9.5 x 1 mm	-2585 °C	UR0003	\$11.00

#### Select power cord

Type	Design	Cable Length	Part No.	List Price (1-pc.)
	M12 Micro DC male cordset	2 m	EVC076	\$17.00
<b>3</b>	M12 Micro DC male cordset	5 m	EVC077	\$19.00

#### Select communication cable

Туре	Design	Cable Length	Part No.	(1-pc.)
Wa	M12 Ethernet cable D-coded / RJ45, cross-link	2 M	E11898	\$45.00
		2 M	E21138	\$88.00
	M12 Ethernet cable	5 M	E21139	\$95.00
		10 M	E21137	\$117.00
	RFID amplifier for ANT420 and ANT421		E80390	\$59.00
	RFID amplifier for ANT515 and ANT516		E80391	\$59.00

barety realisonegy	occos schools	
Safety products	Pressure	Flow











Safety systems



RF identification







Cordset

144 - 155 156 - 175

Level

Diagnostic





- Easy-to-use sensors make vibration monitoring simple for prevention of machine downtime
- Monitoring in accordance with recognized industrial standard for machine protection (ISO 10816)
- VKV sensors combine both switching function and transmitter in one small package
- VTV transmitter is IP69K and made of 316L stainless steel for use in harsh environments
- VNB transmitters include display and provides trend history

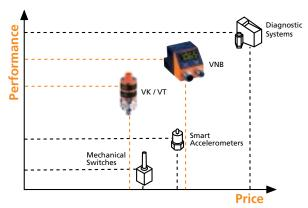
#### ifm's compact vibration sensors detect changing conditions of machinery for early warning of machine damage

In most industrial plants, every piece of equipment has its own vibration level that can change when it experiences unusual operating conditions. These changes can indicate potential machine damage or failure.

ifm's vibration sensors are designed to permanently mount on a machine to continuously monitor the machine's vibration level. By detecting vibration level changes when they first occur, these sensors can prevent equipment from catastrophically failing, reduce secondary damage and eliminate expensive downtime.

The VK, VT and VNB sensors monitor vibration levels on:

- Motors
- Pumps
- Compressors
- Fans
- Centrifuges
- Vibratory feeders



ifm's vibration sensors offer the advantages of high performance vibration monitoring devices for a fraction of the price.

#### VK vibration monitor

Transmitter with switching output Setpoint via rotatable dials Operating status LEDs



#### VT vibration monitor

Transmitter with time

Robust 316 stainless steel housing

Rated IP69K for harsh environments



#### NEW!

VNB vibration monitor with digital display

Display shows real-time vibration level and alarm status

Memory stores time-stamped trend history

Easy setup via two pushbuttons; free software available for VNB211







🔕 IO-l ink



22 - 55

Inductive



56 - 61

Capacitive





lasers/fiber optics Application specific



Distance /



Ultrasonic

Speed monitors

Encoders /





2D/3D

120 - 127







Cvlinder / valve



72 - 111

Photoelectrics/



112 - 117



118 - 119







	Output 1	Output 2	Input	Measuring Range	Frequency Range	Measuring Principle	Part No.	List Price (1-pc.)
-	PNP, N.C.	420 mA fixed	-	025 mm/s	101000 Hz	Vibration velocity RMS	VKV021	\$252.00
T.	PNP, N.C.	420 mA fixed	-	050 mm/s	101000 Hz	Vibration velocity RMS	VKV022	\$252.00
Å	-	420 mA fixed	-	025 mm/s	101000 Hz	Vibration velocity RMS	VTV122	\$275.00
	PNP, N.O. / N.C. or 420 mA scaleable	PNP, N.O. / N.C.	-	0500 mm/s	21000 Hz	Vibration velocity peak or RMS (set via pushbuttons)	VNB001	\$497.00
NEW!	PNP, N.O. / N.C. or 420 mA scaleable	PNP, N.O. / N.C.	0/420mA	025 g	26000 Hz	Vibration velocity / acceleration peak or RMS (set via pushbuttons or free software)	VNB211	\$536.00

Optional Accessories for VK and VT Sensors								
Туре	Description	Part No.	List Price (1-pc.)					
	VK protective cover, transparent plastic	E30094	\$9.00					
	Magnetic mounting base for temporary mounting, flat surface	UW0004	\$58.00					
4	Magnetic mounting base for temporary mounting, curved surface	F90043	\$112.00					
	Glue-on base for permanent mounting	F90042	\$20.00					
	Adhesive for F90042	F90037	\$45.00					

#### Cordsets Part **List Price** Type Description (1-pc.) M12 Micro DC (4-pin) 2 m, PUR EVC001 \$11.00 M12 Micro DC (4-pin) 5 m, PUR EVC002 \$15.00 M12 Micro DC (4-pin) 10 m, PUR EVC003 \$19.00 M12 Micro DC (4-pin) 2 m, PUR EVC004 \$11.00 M12 Micro DC (4-pin) 5 m, PUR EVC005 \$15.00 EVC006 M12 Micro DC (4-pin) 10 m, PUR \$19.00 USB/M8 cable and history software E30136 \$42.00 for VNB



Can't find the right sensor for your application, call 800-441-8246 or visit www.ifm.com/us

#### **Technical Specs**

VKVxxx VTV122 **VNB001 VNB211** M8 x 1.25 / UNF 1/4-28 Mounting threads: M8 x 1.25 M8 x 1 M5/M8 Supply voltage: 18...32 VDC 9.6...32 VDC 9.6...30 VDC 9.6...30 VDC Maximum load current: 500 mA 100 mA 100 mA Current consumption: <50 mA < 200 mA <70 mA -13...176 °F (-25...80 °C) -22...221 °F (-30...105 °C) -22...140 °F (-30...60 °C) -22...140 °F (-30...60 °C) Ambient temperature: <± 3% of full range ± 3 % of full range ± 3% of measured value ± 3% of measured value Accuracy: 400 g 100 g 50 g 400 g Shock resistance: Pocan; Makrolon; Viton; Housing material: 316L stainless steel Die-cast zinc, nickel plated Die-cast zinc, nickel plated 316L stainless steel IP69K IP67 IP67 Protection rating: IP67





Pressure



Flow



Level



Temperature







Safety

systems



RF identification



Diagnostic



Power



Cordset

144 - 155

156 - 175 176 - 191

192 - 207

208 - 225

226 - 239

AS-i

240 - 251

254 - 259

264 - 277



- Cost-effective real-time vibration monitoring system
- Direct Ethernet connectivity for remote monitoring of machine condition
- Digital and analog alarm outputs
- Time stamped internal memory for trend history
- Easy to use configuration and analysis software



#### **Real-time vibration monitoring**

By continuously monitoring a machine's condition, unforeseen problems can be identified and addressed. Vibration analysis protects machine components, tools and workpieces during machining against costly consequential damage and avoids scrap.

ifm's multiplex vibration monitor provides specific vibration analysis on components inside a machine such as rolling element bearings, rotational unbalances, and gear drives.

The system consists of a cabinet-mount diagnostic module, model VSE, and multiple compact accelerometers that are mounted permanently on the equipment.

The condition of the equipment is continually monitored and evaluated for any changes in the operating parameters. Time and frequency domain data is locally processed for triggering of the integrated programmable analog and digital outputs, or for transmission to SCADA systems via the integrated Ethernet communication port.

Programming of the monitor is straightforward with the user-friendly configuration software.

> Analysis tools included in the programming software give you the ability to remotely evaluate machine conditions. For example: the green / yellow / red damage level screen allows for a quick check on monitored components condition.





Pumps, blowers, ventilators, and cooling towers are monitored for unbalance. bearing damage, and general vibration levels using the VSE Multiplex system.



Accelerometers type VSA are connected to VSE units to monitor critical components of the process (pumps, motors, agitators).

Company



🔕 IO-l ink



Inductive



Capacitive



Cvlinder / valve



Photoelectrics/



Distance /





Ultrasonic



Encoders /



2D/3D

inspection

22 - 55

56 - 61

72 - 111

118 - 119

120 - 127





#### efector Octavis Diagnostic Monitors

Туре	Accelerometer Channels	Frequency Range [hz]	Spectral Resolution [hz]	Diagnostic Method	Comm. Port	Switching Inputs/Outputs	Part No.	List Price (1-pc.)
	4 channels configurable IEPE/MEMS	010,000 Hz	Variable	FFT, envelope curve FFT, trend analysis	Ethernet	2 inputs 2 outputs	VSE002	\$705.00
	4 channels configurable IEPE/MEMS	010,000 Hz	Variable	FFT, envelope curve FFT, trend analysis	Ethernet	2 inputs 2 outputs 8 configurable I/O	VSE100	\$907.00

#### **Accelerometers**

Туре	Frequency Range [Hz]	Mounting Thread	Operating Temperature	Part No.	List Price (1-pc.)
550	06,000	M8	-22257 °F (-30125 °C)	VSA001	\$161.00
-	010,000	M16	-22185 °F (-3085 °C)	VSA002	\$241.00
40(2)	010,000	M5	-4176 °F (-2080 °C)	VSA004	\$241.00
<b></b> ((0))	010,000	M5	-4176 °F (-2080 °C)	VSA005	\$255.00

#### **Accessories**

Туре	Description	Part No.	List Price (1-pc.)
11/11	Ethernet crossover cable for VSE / VSA	EC2080	\$19.00
6	Configuration analysis software	VES004	Downloadable*
	efector octavis OPC server software for 251000 connections	VOS001	\$505.00

<sup>\*</sup> Visit www.ifm.com/us for downloadable software

#### **Technical Specs Diagnostic Monitors**

Supply voltage:	24 V DC
Ambient temperature:	32158 °F (070 °C)
Data interface:	Ethernet TCP/IP, (10 / 100 MBits)
History function:	integrated
Counter function:	integrated
Protection rating:	IP20
Inputs:	4 vibration inputs IEPE or VSA type 2 analog inputs for speed
Outputs:	2x PNP switching for alarms or 1x PNP switching and scaleable
analog	
Additional I/O VSE100:	8 configurable digital I/O

#### **Technical Specs Accelerometers**

Housing material: 316L stainless steel Measuring range:

±25 g Resolution: 1.0 mg IP67 Protection rating:

Protection rating: IP67; VSA001: IP69K

Safety products	

Pressure



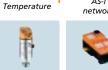


Flow



Level







Safety













144 - 155

208 - 225

AS-i

254 - 259





- In-line flow meter monitors compressed air systems and specialty gases (Ar,  $CO_2$ ,  $N_2$ )
- Monitors air and gas consumption to identify leakage areas and improve energy efficiencies
- Optimizes air and gas usage and improves system performance
- Totalizer function monitors overall compressed air and gas usage in a plant
- Units mounted on integrated pipes ensure easy installation

# efector

## metris compressed air and specialty gas meter



efector Metris monitors compressed air and specialty gases such as argon (Ar), carbon dioxide ( $CO_2$ ), and nitrogen ( $N_2$ ) to detect leakage areas and improve energy efficiencies. Compressed gases are considered one of the most expensive sources of energy consumption in a plant. By identifying leakage areas, efector Metris can optimize compressed gas usage, improve system performance, and reduce energy costs.

The compact sensor is fitted with an integrated pipe to ensure easy mounting and proper installation depth. The sensor's 4-digit numeric display provides air and gas

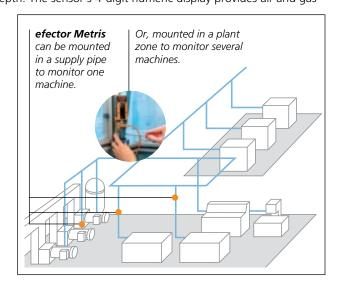
consumption readings and features

microprocessor-based pushbutton setup. Three display options are available: standard cubic feet per minute, standard cubic feet per hour, and total consumed standard cubic feet. The 24 VDC unit provides switching, analog and pulse output options.

#### Operating principle

efector Metris incorporates two ceramic sensing elements that each contain a thermistor.

As one sensor element is heated, the second element is used as a reference. Power is then altered to the heater to ensure a constant temperature difference (CTD) between the two elements.









🖎 IO-l ink



22 - 55



56 - 61



Cvlinder / valve



72 - 111

Photoelectrics/



Distance /



Ultrasonic















112 - 117



118 - 119



120 - 127 128 - 143

258





Output	Accuracy	Process Connection	~ ~ ~ ~ · · · · · · · · · · · · · · · ·	ange Operating [scff		netric Flow Monitoring [scf]	Part No.	List Price (1-pc.)
efector Metris for o	compressed air							
2 x PNP or		1/2" NPT	Γ 044	026	50 0.04	.4,000,000	SD6001	\$788.00
PNP and 4-20mA or	± (3% measured value + 0.3% of full range)	1" NPT	0132	079	45 0.04	.4,000,000	SD8001	\$822.00
PNP and pulse output	+ 0.3 % OF Tull Tarige/	2" NPT	0412	024,	720 0.04	.4,000,000	SD2001	\$1,094.00
Output	Accuracy	Process ( Connection	Operating Range [Ar]	Operating Range [CO <sub>2</sub> ]	Operating Range [N <sub>2</sub> ]	Display Units Available	Part No.	List Price (1-pc.)
efector Metris for s	pecialty gases (Ar, C	O <sub>2</sub> , N <sub>2</sub> )						
2 x PNP or PNP and 4-20mA or PNP and pulse output	± (6% measured value + 0.6% of full range)	1/2" NPT	069.5 scfm	042.2 scfm	043 scfm	scfm, scfh, scf	SD6101	\$860.00

#### **Cordsets**

Туре	Description	Part No.	List Price (1-pc.)
	M12 Micro DC (4-pin) 2 m, PUR	EVC001	\$11.00
0.0	M12 Micro DC (4-pin) 5 m, PUR	EVC002	\$15.00
	M12 Micro DC (4-pin) 10 m, PUR	EVC003	\$19.00
	M12 Micro DC (4-pin) 2 m, PUR	EVC004	\$11.00
0	M12 Micro DC (4-pin) 5 m, PUR	EVC005	\$15.00
	M12 Micro DC (4-pin) 10 m, PUR	EVC006	\$19.00



Can't find the right sensor for your application, call 800-441-8246 or visit www.ifm.com/us

#### **Technical Specs**

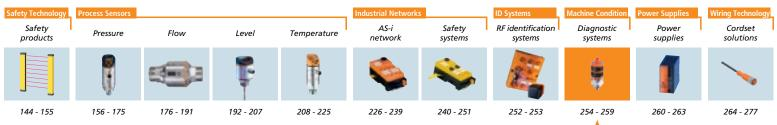
Supply voltage: 19...30 VDC
Maximum load current: 2 x 250 mA
Maximum relative air humidity: 90%
Pressure ration: 230 psi (16 h

Pressure rating: 230 psi (16 bar)
Medium temperature range: 32...140 °F (0...60 °C)

Wetted parts: 304 stainless steel, ceramics, passivated glass, PEEK, polyester, Viton, anodized aluminum

Protection: IP65









- Wide input range, single phase 100...240 V AC ±10 %
- Robust metal housing or compact plastic housings occupy minimal control cabinet space
- Extra power due to "power boost" design
- Energy-saving efficiencies up to 94% generate less heat and eliminate the need for external cooling
- Short-circuit and overload protection

#### Low power loss ensures uptime


**NEW!** ifm's power supplies are designed to provide the voltage supply for sensors, actuators, controllers, and other electronic loads. These new power supplies are compact and lightweight, generating less heat and occupying minimal space in control cabinets. Models operate from a wide input voltage range with short circuit and overload protection, including "no-hiccup" short circuit operation.

ifm's switched-mode power supplies have a typical regulated output voltage of 24 VDC. Between no-load and full-load, they ensure stable supply voltage and operational reliability in case of supply voltage fluctuations. Line voltage fluctuations up to +/- 15% as well as line interference can be compensated for and not passed on to the load. They have a high peak current capacity for inductive load switching and do not shut down or fold-back due to the high inrush currents required.

Each power supply undergoes a comprehensive test procedure including high frequency and high current load switching. To further insure reliability, all power supplies are fully burned in at elevated temperatures.



With its "power boost" design, ifm's power supplies provide up to 50% extra power above the rated load for up to 5 seconds. This additional power allows for difficult loads to start, such as motors.







Dimensions (mm)	Current (A)	Output Voltage (V)	Input Voltage Range (V)	Efficiency (%)	Part No.	List Price (1-pc.)
Power supply • 1-phase	(24 V DC)					
45 x 90 x 100	1.25	2428 DC	100240 AC	84.0	DN1030	\$141.00
45 x 90 x 100	2.5	2428 DC	100240 AC	88.0	DN1031	\$152.00
40 x 130 x 127	3.3	2428 DC	100240 AC	89.8	DN4011	\$157.00
40 x 130 x 127	5.0	2428 DC	100240 AC	90.2	DN4012	\$208.00
62 x 130 x 127	10.0	2428 DC	100240 AC	91.6	DN4013	\$271.00
65 x 130 x 137	20.0	2428 DC	100240 AC	94	DN4014	\$315.00
NEW! 125 x 130 x 133	40.0	2428 DC	100240 AC	93.6	E84016	\$568.00
Power supply • 3-phase	(24 V DC)					
62 x 130 x 127	10.0	2428 DC	3 x 380480 AC	92.8	DN4033	\$313.00
65 x 130 x 137	20.0	2428 DC	3 x 380480 AC	94	DN4034	\$418.00
NEW! 110 x 130 x 131	40.0	2428 DC	3 x 380480 AC	95.2	E84036	\$504.00

#### **Technology Comparison**

Technolo	gy Comparison		é	
Features	Low cost Brand A	Good performance Brand B	ifm's DN4012	Why is this important?
Power Supply Efficiency	86%	90%	90%	Efficiency reduces cabinet space: A more efficient power supply generates less heat in a cabinet. This allows a smaller enclosure to be designed, which reduces machine size and saves in build costs. ifm's new power supplies are designed to generate less heat and can be mounted in smaller cabinets.
Inrush Current	24 A	15 A	3 A	<b>Limiting inrush current reduces cost</b> : ifm's microprocessor-controlled inrush current limiter ensures minimum inrush current. This allows the option to use smaller circuit breakers and thinner gauge wires, which reduces the overall cost of the system.
Housing Size	63.5 x 142 x 116 mm	40 x 130 x 125 mm	40 x 124 x 127 mm	Compact housing size reduces cabinet space: Cabinet space is a valuable commodity. ifm's new slim-line power supplies occupy less space. Therefore, smaller enclosures may be designed resulting in considerable cost savings.
Mean Time Before Failure	450,000 hrs.	635,000 hrs.	869,000 hrs.	<b>High MTBF increases reliability</b> : Mean Time Between Failure (MTBF) values indicate the quality and reliability of the unit. ifm power supply's high quality components ensure long life in application.
AC Buffer Times	None	None	80 ms	AC buffering increases reliability: AC lines can be affected by EMC and other factors leading to an unstable AC input voltage and can cause a disruption on the 24 VDC side. Longer buffer times allow for brief disturbances on the AC input line without affecting the 24 VDC output power. ifm's power supplies are designed with AC buffering capability.
Power Reserve	None	20%	20%	Additional power reserve increases reliability: The ability to provide a continuous current beyond standard specifications allows difficult loads, such as motors, to start. ifm's power supplies provide 20% extra current to ensure uninterrupted operation.

Safety Technology	Process Sensors				Industrial Networks		ID Systems	Machine Condition	Power Supplies	Wiring Technology
Safety products	Pressure	Flow	Level	Temperature	AS-i network	Safety systems	RF identification systems	Diagnostic systems	Power supplies	Cordset solutions
			<b>F</b>	P		<b>&amp;</b>		•	1	
144 - 155	156 - 175	176 - 191	192 - 207	208 - 225	226 - 239	240 - 251	252 - 253	254 - 259	260 - 263	264 - 277



- Provides regulated 24 VDC power for 2 or 3-wire position sensors
- Suitable for PNP or NPN switching sensors
- Extra-slim housing with wide input operating voltage range
- Single and dual channel versions
- High sensor supply current: 24 VDC / 300 mA

#### **AC to DC Converters**

Switching amplifiers are used for powering DC sensors in AC voltage environments and for switching higher current loads or AC voltage.

The new switching amplifiers by ifm have a compact housing and mount on standard 35 mm DIN rail. Both one and two-channel models are available. Their wide input voltage range allows them to be powered with both 120 V AC and 220 V AC power sources. Additional features include plug-in terminals for simple installation and selectable PNP or NPN sensor inputs.

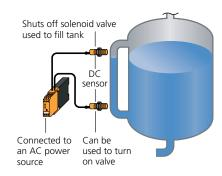
One-channel switching amplifiers are suitable for a sensor with one output, the dual channel types are suitable for a sensor with two outputs or two sensors with one output each. Current consumption must be taken into account.

#### Single channel - Part No. DN0210


Provides regulated 24 VDC power for 2- or 3-wire proximity sensors and converts the sensor signal to a relay output capable of switching up to 1250 VA. The unit can be used with either a positive-switching or negative-switching proximity switch and an LED indicates the status of the output relay.

#### Dual channel - Part No. DN0220

Two integrated 3A relays enable higher current loads such as solenoids to be switched by the sensors. This dual channel AC to DC converter provides regulated 24 VDC power to 2- or 3-wire position sensors. Suitable for PNP or NPN switching sensors, the DN0220 operates on a wide input voltage range and has a high sensor supply current. The compact, corrosion-resistant housing occupies minimal control cabinet space.



Dual channel converter can be used with two sensors with one output each.







Dimensions (mm)	Туре	Output Voltage (V)	Nominal Input Voltage (V)	Frequency (Hz)	Part No.	List Price (1-pc.)
109 x 25 x 113	Single channel	24 DC / 300 mA	110240 AC	5060	DN0210	\$182.00
109 x 25 x 113	Dual channel	24 DC / 2 x 150 mA	110240 AC	5060	DN0220	\$249.00

#### **Accessories**

Туре	Description	Part No.	Unit Price (1-pc.)
	Connector, 4 pins with screw terminals, pack of 5 (supplied)	E40173	\$23.00



Can't find the right sensor for your application, call 800-441-8246 or visit www.ifm.com/us

#### **Technical Specs**

Contact rating; 4 A (240 V AC, 24 V DC); resistive load

Auxiliary energy for sensors: 24 DC SELV,  $\pm$  10 %

300 mA

short circuit and overload protected

Protection housing / terminals: IP20

Ambient temperature: -4...140 °F (-20...60° C)
Display DN0210: Power supply 1 x green LED

Output 1 x yellow LED (lights if output relay is energized)

Fault 1 x red LED

Display DN0220: Power supply 1 x green LED

Output 2 x yellow LED (lights if output relay is energized)


Fault 1 x red LED

Potentiometer: Selection PNP / NPN Housing material: Plastic PC GF20

Mounting: Rail TH35 (according to EN 60715)

Connection: Unit: 4-pin terminal blocks with 5.0 mm pitch Connector: 4-pin with screw connection

# Simple and comprehensive website Data sheets, application examples, software downloads, virtual product demos... just one click away. Place orders, tech support 800-441-8246 Visit our product catalog www.ifm.com/us Shop for products online Easy ordering via eShop





- ifm's ecolink cordsets feature "Lock-in-Place" coupling nut that resists high levels of shock and vibration
- Cordsets offer high-flex PUR jacketed cable rated for over 5 million flex cycles
- A special insert design includes a mechanical end stop that prevents damage to viton o-ring from over tightening
- Right angle black housings feature highly-visible status indication LEDs that can be seen from farther distances



#### ecolink M8 DC Pico cordsets



ifm's rugged ecolink cordsets are designed and tested to withstand the harsh conditions in industrial automation applications. The product line meets cULus approval, RoHS standards and is silicon and halogen free. The high-flex PUR jacketed cable is rated to over 5 million flex cycles. ecolink's connection technology meets the M8 standard EN 61076.














**Problem** Traditional cordsets with transparent housings are hard to see.



ifm cordsets have high visibility LEDs with good contrast.



316 stainless steel sleeve with sawtooth contour maintains optimum sealing and prevents the cordset from detaching.

Special insert design acts as a mechanical end stop preventing possible damage to Viton o-ring from over tightening.

Company 🔕 IO-l ink

Inductive

Capacitive

Cvlinder / valve

Photoelectrics/ lasers/fiber optics Application specific

Distance /

Ultrasonic

Encoders / Speed monitors

2D/3D inspection

















22 - 55

56 - 61

72 - 111

118 - 119

120 - 127





Туре		ace iew	Maximum Supply Voltage	Protection Rating / Temperature Rating Approval	Cable Length	Part No.	List price USD
Pico M8 DC co	ordsets • 3-p	in • PUR jacket					
	Female	Pin 1 brown			2 m	EVC141	\$14.00
60	3 1	Pin 3 blue	50 VAC / 60 VDC	IP67 / IP68 / IP69K -25…90 °C	5 m	EVC142	\$17.00
	3 1	Pin 4 black		2550 €	10 m	EVC143	\$24.00
	Female	Pin 1 brown			2 m	EVC144	\$12.00
6	3 1	Pin 3 blue	50 VAC / 60 VDC	IP67 / IP68 / IP69K -25…90 °C	5 m	EVC145	\$17.00
	3 1	Pin 4 black		2550 C	10 m	EVC146	\$24.00
LED	Female	Pin 1 brown			2 m, 2 LED	EVC147	\$18.00
4	3 1	Pin 3 blue	1036 VDC	IP67 / IP68 / IP69K -25…90 °C	5 m, 2 LED	EVC148	\$22.00
	3 1	Pin 4 black		2330 C	10 m, 2 LED	EVC149	\$27.00
Pico M8 DC co	ordsets • 4-p	in • PUR jacket					
	Female	Pin 1 brown			2 m	EVC150	\$15.00
663	4 2 3 (°°°) 1	Pin 2 white Pin 3 blue	50 VAC / 60 VDC	IP67 / IP68 / IP69K -25…90 °C	5 m	EVC151	\$18.00
	-0.	Pin 4 black		-2390 C	10 m	EVC152	\$25.00
	Female	Pin 1 brown			2 m	EVC153	\$15.00
6	3 °°° 1	Pin 2 white Pin 3 blue	50 VAC / 60 VDC	IP67 / IP68 / IP69K -25…90 ℃	5 m	EVC154	\$18.00
	-0.	Pin 4 black		2550 C	10 m	EVC155	\$25.00
Field wirable	connectors	• 3-pin • IDC term	ination				
-	Male			IP68	3.05.0 mm		
Will be	1 3		-	-2590 °C	range	E11550	\$15.00
	Female						
	3 1		-	IP68 -25…90 °C	3.05.0 mm range	E11552	\$15.00
Field wirable	connectors •	4-pin • IDC termi	nation				
-	Male			IDCO	3.0 F.0 mans		
West of the last	1 4 3		-	IP68 -25…90 °C	3.05.0 mm range	E11551	\$16.00
-40	Female			IP68	3.05.0 mm		
Contract of the Contract of th	3 000 1		-	-2590 °C	range	E11553	\$16.00

#### **Technical Specs**

Current rating: Tightening torque coupling nut: 0.3...0.5 Nm Cable characteristics:

Housing / molded body: Coupling nut:


5 million flex cycles Nickel plated brass

Contacts: Sealing ring: Cable: Approvals

Gold-plated Viton™ PUR, halogen-free, 22 AWG cULus

Safety Pressure Flow Level Temperature products













144 - 155



Safety



156 - 175

208 - 225

226 - 239

AS-i

240 - 251

264 - 277





- Redesigned 3-pin wiring block can be used as input and I or output device
- Reduces installation time and simplifies wiring
- Power and signal LED displays for quick and accurate troubleshooting
- Additional O-ring seal between M12 connector and housing
- Smaller housing for applications with limited mounting space

# M8 wiring block systems offer quick installation and eliminate junction boxes and terminal strips



**NEW!** Eliminate junction boxes and terminal strips and make your wiring plug-and-play. ifm's **ecolink** wiring block systems ensure quick connection in industrial automation applications. Available in 4-port and 8-port configurations.

ifm's newly redesigned wiring blocks offer a higher protection rating (IP68) due to an additional O-ring seal between the M12 connector and housing. The block is manufactured with a smaller, more robust housing for low-profile mounting in applications with tight mounting space. The blocks meet the requirements of Class II protection insulation.

ifm's wiring block systems are vibration and shock resistant. Status indication LEDs indicate power and output at each port location. Dust caps and labels are provided with each port.

#### ecolink M8 patchcords ensure reliable connection

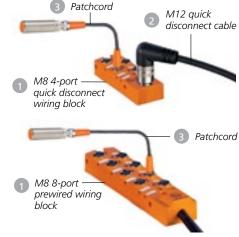
In addition to ecolink cordsets, ifm manufactures patchcords with the same reliable features such as "lock-in-place" coupling nuts, mechanical end stops that protect O-rings and stainless steel sleeves that maintain optimum sealing.

Cable lengths range from 0.3 meters to 5 meters. Patchcord options include:

- straight / straight design
- straight / right angle design

#### Wiring block systems:

- 4-port quick disconnect
- 4-port prewired
- 8-port prewired



#### **Technical Specs**

Operating voltage: 10...30 VDC, PNP

Housing material: PBT
Contacts: Gold plated
Receptacle housing: Nickel-plated brass
Temperature range: -25...90 °C

LEDs: Power, green; output, yellow

Cable: PUR Protection rating: IP68

• straight / right angle with status LED 2D/3D Cvlinder/valve Photoelectrics/ Distance / Encoders / Company 🖎 IO-l ink Inductive Capacitive Ultrasonic lasers/fiber optics Application specific Speed monitors inspection 22 - 55 56 - 61 72 - 111 112 - 117 118 - 119 120 - 127



# **Product** + accessory selector

Type		De	sign	Contact Pins	Operating Temperature	Function Display Power / Switching Status	Cable Length	Part No.	List price USD
18 Pico wir	ing block	• PNP • (	Quick disconnect						
	Female por		block for 3-wire sensors	3	-2580 °C	green / 4 x yellow	-	EBC050	\$59.00
2	Female	M12	right angle connector	8	-2580 °C	_	5 m	E11232	\$36.00
-	7 6 3 3 6 5 4		g ag.e coecco.	J	2300		10 m	E12260	\$75.00
18 Pico wir	ing block	• PNP • 3	B-Pin • prewired						
1	Female por						5 m	EBC054	\$110.00
11000	3 1	8-port l	olock for 3-wire sensors	3	-2580 °C	green / 8 x yellow	10 m	EBC055	\$120.00
1	Female por						5 m	EBC048	\$76.00
Section 1	3 1	4-port l	olock for 3-wire sensors	3	-2580 °C	green / 4 x yellow	10 m	EBC049	\$91.00
• • •	N	∕18 dust cap	os - pack of 10	-	-	-	_	E73005	\$8.00
•									
ontact ifm fo		ns.							
ontact ifm fo		Fa	ace ew		ximum y Voltage	Protection Rating / Temperature Rating Approval	Cable Length	Part No.	List price USD
Туре	r NPN versio	Fa Vi							
Туре	r NPN versio	Fa Vi 3-pin • P	ew						
Туре	r NPN versio	Fa Vi	WR jacket  M8 straight male to	Supply	y Voltage	Temperature Rating Approval	Length	No.	USD \$22.00
Туре	r NPN versio	Fa Vi <b>3-pin • P</b> Female	ew UR jacket	Supply		Temperature Rating Approval	Length  0.6 m	No. EVC266	\$22.00 \$23.00
Туре	r NPN versio	Fa Vi 3-pin • P Female	WR jacket  M8 straight male to	Supply	y Voltage	Temperature Rating Approval	0.6 m	No. EVC266 EVC267	\$22.00 \$23.00 \$25.00
Туре	cchcords •  Male  4  1  3	Favin • P  Female  4  000  3 1	WR jacket  M8 straight male to M8 straight female	Supply	y Voltage	Temperature Rating Approval	0.6 m 1 m 2 m	No.  EVC266  EVC267  EVC268	UŠD
Туре	r NPN versio	Female  Female  Female	WR jacket  M8 straight male to M8 straight female  M8 straight male	Supply 50 VAC	y Voltage	Temperature Rating Approval	0.6 m 1 m 2 m 5 m	EVC266 EVC267 EVC268 EVC269	\$22.00 \$23.00 \$25.00 \$28.00 \$22.00
Туре	cchcords •  Male  4  1  3	Female  Female  Female  Female  4  60  3  1	WR jacket  M8 straight male to M8 straight female  M8 straight male to M8 right angle	Supply 50 VAC	y Voltage	Temperature Rating Approval  IP67 / IP68 / IP69K  -2590 °C	0.6 m 1 m 2 m 5 m 0.6 m	EVC266 EVC267 EVC268 EVC269	\$22.00 \$23.00 \$25.00 \$28.00 \$22.00 \$23.00
Туре	r NPN versio  cchcords •  Male  4  1  3  Male  4	Female  Female  Female	WR jacket  M8 straight male to M8 straight female  M8 straight male	Supply 50 VAC	y Voltage	IP67 / IP68 / IP69K -2590 °C	0.6 m 1 m 2 m 5 m 0.6 m 1 m	EVC266 EVC267 EVC268 EVC269 EVC276	\$22.00 \$23.00 \$25.00 \$28.00
Type Pico pat	r NPN versio  cchcords •  Male  4  1  3  Male  4  1  3	Female  4  3-pin • P  Female  4  3  1  Female	WR jacket  M8 straight male to M8 straight female  M8 straight male to M8 right angle	50 VAC	y Voltage	IP67 / IP68 / IP69K -2590 °C	0.6 m 1 m 2 m 5 m 0.6 m 1 m 2 m	EVC266 EVC267 EVC268 EVC269 EVC276 EVC277	\$22.00 \$23.00 \$25.00 \$28.00 \$22.00 \$23.00 \$25.00
Type Pico pat	r NPN versio  cchcords •  Male  4  1  3  Male  4  1  3	Female  Female  Female  4 3 1  Female  4 3 1	M8 straight male to M8 straight female  M8 straight male to M8 right angle female	50 VAC	y Voltage	IP67 / IP68 / IP69K -2590 °C	0.6 m 1 m 2 m 5 m 0.6 m 1 m 2 m	EVC266 EVC267 EVC268 EVC269 EVC276 EVC277	\$22.00 \$23.00 \$25.00 \$28.00 \$22.00 \$23.00 \$25.00
Type Pico pat	mr NPN version  cchcords  Male  4  1  3  Male  4  1  3  Male  4  1  Male  4  Male  4  Male  4  Male	Female  4 3-pin • P  Female  4 3 1  Female  4 3 1  Female  4 5 3 1	WR jacket  M8 straight male to M8 straight female  M8 straight male to M8 right angle female  mcords • 3-pin • PUR	50 VAC	y Voltage	IP67 / IP68 / IP69K -2590 °C	0.6 m 1 m 2 m 5 m 0.6 m 1 m 2 m 5 m 0.6 m 1 m 2 m 5 m	EVC266 EVC267 EVC268 EVC269 EVC276 EVC277 EVC278	\$22.00 \$23.00 \$25.00 \$28.00 \$22.00 \$23.00 \$28.00 \$28.00
Type Pico pat	mr NPN version  cchcords  Male  4  1  3  Male  4  1  3  Male  4  1  Male  4  Male  4  Male  4  Male	Female  4 3-pin • P  Female  4 3 1  Female  4 3 1  Female  4 3 1  Female  1 Female  1 Female	M8 straight male to M8 straight female  M8 straight male to M8 right angle female	50 VAC	y Voltage	IP67 / IP68 / IP69K	0.6 m 1 m 2 m 5 m 0.6 m 1 m 2 m 5 m 0.6 m 1 m 0.6 m	EVC266 EVC267 EVC268 EVC269 EVC276 EVC277 EVC278 EVC279	\$22.00 \$23.00 \$25.00 \$28.00 \$22.00 \$23.00 \$28.00 \$18.00 \$19.00
Type Pico pat	r NPN versio  cchcords •  Male  4  1  3  Male  4  1  3	Female  4 3-pin • P  Female  4 3 1  Female  4 3 1  Female  4 5 3 1	WR jacket  M8 straight male to M8 straight female  M8 straight male to M8 right angle female  mcords • 3-pin • PUR  M8 straight male to	50 VAC	y Voltage	Temperature Rating Approval  IP67 / IP68 / IP69K -2590 °C  IP67 / IP68 / IP69K -2590 °C	0.6 m 1 m 2 m 5 m 0.6 m 1 m 2 m 5 m 0.6 m 1 m 2 m 5 m	EVC266 EVC267 EVC268 EVC269 EVC276 EVC277 EVC278 EVC279	\$22.00 \$23.00 \$25.00 \$28.00 \$22.00 \$23.00 \$28.00 \$18.00 \$19.00 \$22.00
Type Pico pat	Male	Female  4  3-pin • P  Female  4  3  1  Female  4  3  1  Female  4  3  1  Female  1  1  1  1  1  1  1  1  1  1  1  1  1	WR jacket  M8 straight male to M8 straight female  M8 straight male to M8 right angle female  mcords • 3-pin • PUR  M8 straight male to	50 VAC	y Voltage	Temperature Rating Approval  IP67 / IP68 / IP69K -2590 °C  IP67 / IP68 / IP69K -2590 °C	0.6 m 1 m 2 m 5 m 0.6 m 1 m 2 m 5 m 0.6 m 1 m 2 m 5 m	EVC266 EVC267 EVC268 EVC269 EVC276 EVC277 EVC278 EVC279  EVC256 EVC257 EVC256	\$22.00 \$23.00 \$25.00 \$28.00 \$22.00 \$23.00 \$25.00 \$18.00 \$19.00 \$22.00 \$26.00
Type Pico pat	mr NPN version  cchcords  Male  4  1  3  Male  4  1  3  Male  4  1  Male  4  Male  4  Male  4  Male	Female  4  3-pin • P  Female  4  3  1  Female  1  Female  1  Female  1  Female  1  Female  1  Female	M8 straight male to M8 straight male to M8 straight male to M8 right angle female  M8 straight male to M8 right angle female  M8 straight male to M12 straight female  M8 straight male to M12 straight female	50 VAC	y Voltage	IP67 / IP68 / IP69K -2590 °C IP67 / IP68 / IP69K -2590 °C	0.6 m 1 m 2 m 5 m 0.6 m 1 m 2 m 5 m 0.6 m 1 m 2 m 5 m	EVC266 EVC267 EVC268 EVC269 EVC276 EVC277 EVC278 EVC279  EVC256 EVC257 EVC258 EVC259	\$22.00 \$23.00 \$25.00 \$28.00 \$22.00 \$23.00 \$25.00 \$18.00 \$19.00 \$22.00 \$19.00
Type Pico pat	Male	Female  4  3-pin • P  Female  4  3  1  Female  4  3  1  Female  4  3  1  Female  1  1  1  1  1  1  1  1  1  1  1  1  1	M8 straight male to M8 straight female  M8 straight male to M8 right angle female  M8 straight male to M8 right angle female	50 VAC	y Voltage	Temperature Rating Approval  IP67 / IP68 / IP69K -2590 °C  IP67 / IP68 / IP69K -2590 °C	0.6 m 1 m 2 m 5 m 0.6 m 1 m 2 m 5 m 0.6 m 1 m 2 m 5 m	EVC266 EVC267 EVC268 EVC269 EVC276 EVC277 EVC278 EVC279  EVC256 EVC257 EVC256	\$22.00 \$23.00 \$25.00 \$28.00 \$22.00 \$23.00 \$25.00 \$28.00

Safety

Pressure products



Flow



Level





AS-i



Safety

systems





Diagnostic





Cordset

144 - 155

156 - 175

192 - 207

226 - 239

240 - 251

264 - 277





- New 4-pin wiring block with improved design can be used as input and I or output device
- Quick installation and simplified wiring
- Power and output LED indication for fast troubleshooting
- Increased IP68 protection rating due to additional O-ring seal between M12 connector and housing
- Smaller, more robust housing offers low-profile mounting

# M8 wiring block systems offer quick installation and robust housings



**NEW!** Eliminate junction boxes and terminal strips and make your wiring plug-and-play. ifm's **ecolink** wiring block systems ensure quick connection in industrial automation applications. Available in 4-port and 8-port configurations.

ifm's newly redesigned wiring blocks offer a higher protection rating (IP68) due to an additional O-ring seal between the M12 connector and housing. The block is manufactured with a smaller, more robust housing for low-profile mounting in applications with tight mounting space. The blocks meet the requirements of Class II protection insulation.

ifm's wiring block systems are vibration and shock resistant. Status indication LEDs indicate power and output at each

port location. Dust caps and labels are provided with each port.

#### ecolink M8 patchcords ensure reliable connection

In addition to ecolink cordsets, ifm manufactures patchcords with the same reliable features such as "lock-in-place" coupling nuts, mechanical end stops that protect O-rings and stainless steel sleeves that maintain optimum sealing.


Cable lengths range from 0.3 meters to 5 meters. Patchcord options include:

- straight / straight design
- straight / right angle design
- straight / right angle with status LED



#### Wiring block systems:

- 4-port quick disconnect
- 4-port prewired
- 8-port prewired





#### **Technical Specs**

Operating voltage: 10...30 VDC, PNP

Housing material: PBT
Contacts: Gold plated
Receptacle housing: Nickel-plated brass
Temperature range: -25...90 °C

LEDs: Power, green; output, yellow

Cable: PUR Protection rating: IP68

2D/3D Cvlinder / valve Photoelectrics/ Distance / Encoders / Company 🔕 IO-l ink Inductive Capacitive Ultrasonic lasers/fiber optics Application specific Speed monitors inspection 22 - 55 56 - 61 72 - 111 112 - 117 118 - 119 120 - 127



# **Product** + accessory selector

Туре		De	sign	Contact Pins	Operating Temperature	Function Display Power / Switching Status	Cable Length	Part No.	List price USD
18 Pico wiri	ing block	• PNP • (	Quick disconnect						
1	Female por		olock for 4-wire sensors	4	-2580 °C	green / 4 x yellow	-	EBC053	\$96.00
2	Female	Female  Market M		14	-2590 °C	-	5 m	E11697	\$82.00
	PE G						10 m	E11227	\$126.0
18 Pico wiri	ing block	• PNP • 4	I-Pin • prewired						
1	Female por						5 m	EBC051	\$86.00
No. of Street, or other Persons and Person	4 2 3 0 0 1	4-port b	llock for 4-wire sensors	4	-2580 °C	green / 4 x yellow	10 m	EBC052	\$115.0
1	Female por		1 1 6 4 1		25 00.05	/O !!	5 m	EBC056	\$141.0
	3 000 1	8-port b	llock for 4-wire sensors	4	-2580 °C	green / 8 x yellow	10 m	EBC057	\$164.0
	N	Л8 dust ca <sub>l</sub>	os - pack of 10	-	_	-	-	E73005	\$8.00
ontact ifm for	r NPN versio	ns.							
Туре			ace ew		ximum y Voltage	Protection Rating / Temperature Rating Approval	Cable Length	Part No.	List pri USD
Pico pate	chcords •	4-pin • P	UR jacket						
	Male	Female					0.6 m	EVC311	\$24.0
	2 4	4 2	M8 straight male to	50 VA	C / 60 VDC	IP67 / IP68 / IP69K	1 m	EVC312	\$25.0
(A)	1(•••)3	3(00)1	M8 straight female	30 77 1	2, 20, 12, 2	-2590 °C	2 m	EVC313	\$27.0
		$\sim$					5 m	EVC314	\$30.0
									\$24.0
/	Male	Female	Moderate				0.6 m	EVC301	
	2 4		M8 straight male	50 VA	C / 60 VDC	IP67 / IP68 / IP69K	1 m	EVC302	\$25.0
	2 4		M8 straight male to M8 right angle female	50 VA	C / 60 VDC	IP67 / IP68 / IP69K -2590 °C	1 m 2 m	EVC302 EVC303	\$25.0 \$27.0
	Male  2 4 1 3	Female	to M8 right angle	50 VA	C / 60 VDC		1 m	EVC302	\$25.0 \$27.0
	2 4		to M8 right angle	50 VA	C / 60 VDC		1 m 2 m	EVC302 EVC303 EVC304 EVC296	\$25.0 \$27.0 \$30.0 \$18.0
	2 4 1 3 Male	4 2 3 0 1 Female	to M8 right angle female  M8 straight male to			-2590 °C IP67 / IP68 / IP69K	1 m 2 m 5 m 0.6 m	EVC302 EVC303 EVC304 EVC296 EVC297	\$25.0 \$27.0 \$30.0 \$18.0 \$19.0
	1 3	4 2 3 0 1 Female	to M8 right angle female		C / 60 VDC	-2590 °C	1 m 2 m 5 m 0.6 m 1 m 2 m	EVC302 EVC303 EVC304 EVC296 EVC297 EVC298	\$25.0 \$27.0 \$30.0 \$18.0 \$19.0 \$22.0
	2 4 1 3 Male	4 2 3 0 1 Female	to M8 right angle female  M8 straight male to			-2590 °C IP67 / IP68 / IP69K	1 m 2 m 5 m 0.6 m	EVC302 EVC303 EVC304 EVC296 EVC297	\$25.0 \$27.0 \$30.0 \$18.0 \$19.0 \$22.0
	2 4 1 3 Male	4 2 3 0 1 Female	to M8 right angle female M8 straight male to M12 straight female			-2590 °C IP67 / IP68 / IP69K	1 m 2 m 5 m 0.6 m 1 m 2 m	EVC302 EVC303 EVC304 EVC296 EVC297 EVC298	\$25.0 \$27.0 \$30.0 \$18.0 \$19.0 \$22.0 \$26.0
	$ \begin{array}{c} 2 & 4 \\ 1 & 3 \end{array} $ Male $ \begin{array}{c} 2 & 4 \\ 1 & 3 \end{array} $ Male	4 2 3 1 Female	to M8 right angle female  M8 straight male to M12 straight female  M8 straight male	50 VA	C / 60 VDC	-2590 °C  IP67 / IP68 / IP69K -2590 °C  IP67 / IP68 / IP69K	1 m 2 m 5 m 0.6 m 1 m 2 m 5 m 0.6 m 1 m	EVC302 EVC303 EVC304 EVC296 EVC297 EVC298 EVC299 EVC286 EVC287	\$25.0 \$27.0 \$30.0 \$18.0 \$19.0 \$22.0 \$26.0 \$18.0 \$19.0
	2 4 1 3 Male 2 4 1 3	4 2 3 1 Female	to M8 right angle female M8 straight male to M12 straight female	50 VA		-2590 °C IP67 / IP68 / IP69K -2590 °C	1 m 2 m 5 m 0.6 m 1 m 2 m 5 m 0.6 m	EVC302 EVC303 EVC304 EVC296 EVC297 EVC298 EVC299	\$25.0 \$27.0 \$30.0 \$18.0 \$19.0 \$22.0 \$26.0 \$18.0 \$19.0 \$22.0

products





Flow



Level



Temperature











Power



144 - 155 156 - 175

176 - 191

208 - 225

226 - 239

264 - 277





- ecolink cordsets feature"Lock-in-Place" coupling nuts that resist high levels of shock and vibration
- Available with high-flex PUR cable rated for over 5 million flex cycles or weld slag resistant cable rated for over 2 million cycles
- Special insert design acts as a mechanical end stop preventing possible damage to Viton o-ring from over tightening
- Materials of construction tested to withstand harsh conditions and aggressive oils and coolants
- Cordsets feature a broad operating temperature of -25 to 90 °C with cULus approval

#### ecolink M12 Micro DC cordsets



ifm's ecolink M12 cordsets are designed and tested to resist harsh conditions in industrial automation and oils and coolants. The product line meets cULus approval, RoHS standards and is silicon and halogen free. The high-flex PUR jacketed cable is rated to over 5 million flex cycles. ecolink's connection technology meets the M12 standard EN 61076.







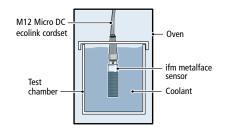




#### High temperature coolant test

Sensors and cordsets are completely submerged in industrial oils and coolants for a prolonged period at a temperature of 176° F.

Following the test, the product's characteristics and zero-leak design are verified for reliable operation.




# A variety of rugged cordsets to fit most applications

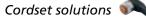


ifm ecolink cordsets are available in a variety of configurations and cable lengths for application versatility. The family includes right angle models with LEDs, standard straight cordsets, standard right angle cordsets and patchcords.



The 316 stainless steel sleeve with sawtooth contour maintains optimum sealing and prevents the cordset from detaching.









Туре		ew ce	Maximum Supply Voltage	Protection Rating / Temperature Rating Approval	Cable Length	Part No.	List Price (1-pc.)
Micro DC co	ordsets • 4 pin •	PUR jacket					
	Di-	1			2 M	EVC001	\$11.00
<b>S</b>	Pin Female Pin I	1 brown 2 white		IP67 / IP68 / IP69K	5 M 10 M	EVC002 EVC003	\$15.00 \$19.00
	Pin :	3 blue	250 VAC / 300 VDC	-25 °C…90 °C	2 M	EVC003	\$11.00
<b>1</b>	Pin 4 black 5 Pin 5 not used			cULus	5 M	EVC005	\$15.00
	4 - 3				10 M	EVC006	\$19.00
LED	Female Pin			IP67 / IP68 / IP69K	2 M	EVC007	\$13.00
9	5 Pin :	3 blue	1036 VDC	-25 °C90 °C	5 M	EVC008	\$16.00
	4 3 Pin 4			cULus	10 M	EVC009	\$20.00
Micro DC co	ordsets • 4 pin •	PUR jacket • weld slag	resistant				
	D' -	4			2 M	EVW001	\$17.00
	Female Pin Pin		250 ) /4 C / 200 ) /D C	IP67 / IP68 / IP69K	5 M	EVW002	\$22.00
	1 2 Pin	3 blue	250 VAC / 300 VDC	-25 °C90 °C	2 M	EVW004	\$17.00
2	(°°) Pin	4 black			5 M	EVW005	\$22.00
Other cordset	variations are avail	able, contact ifm 800-441-82	246.				
Converter of	able PNP to NP	N					
6	5 Nin 3	: Brown 31 PNP BN L+ : Blue 34 NPN BU L-	24 VDC ±10%	IP67 / IP68 / IP69K -25 °C60 °C	5 M	EVC01E	\$19.00
Field wirab	le connectors •	4 Pin • Screw terminals					
0	1 2 Female	M12 connector straight	250 AC / DC	IP68 -25…100 ℃	4 - 6 mm cable OD	E11508	\$16.00
(a)	Male	M12 connector straight	250 AC / DC	IP68 -25…100 °C	4 - 6 mm cable OD	E11504	\$16.00
Field wirab	le connectors •	4 Pin • IDC termination					
100	1 2 Female	M12 connector straight	250 AC / DC	IP68 -25…85 °C	4 - 5 mm cable OD	E18059	\$17.00
1000	Male	M12 connector straight	250 AC / DC	IP68 -25…85 °C	4 - 5 mm cable OD	E18058	\$17.00

#### **Technical Specs**

High flex PUR cable jacket: Nickel plated brass coupling nut: Weld slag resistant PUR jacket: Epoxy coated zinc coupling nut: Contacts:

Conductors:
PNP LED:
O-ring material:
Current rating:

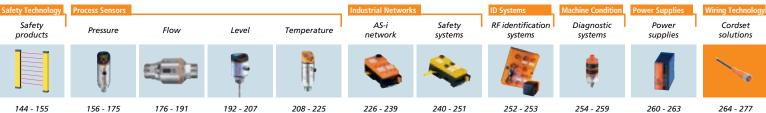
Tightening torque coupling nut:

Part Nos. EVC001 - EVC009 and EVC01E Part Nos. EVC001 - EVC009 and EVC01E Part Nos. EVW001, EVW002, EVW004, EVW005 Part Nos. EVW001, EVW002, EVW004, EVW005

Gold plated 22 AWG Part Nos. EVC007, EVC008, EVC009

Viton™

4 A; 0.1 A: Part No. EVC01E : 0.6...1.5 Nm







- Fully shielded cable and connector
- Available with metal braided shield connected or not connected to coupling nut
- "Lock-in-Place" coupling nut resists high levels of shock and vibration
- High-flex PUR-jacketed cable rated for over 2 million flex cycles
- Special insert design acts as a mechanical end-stop preventing possible damage to Viton O-ring from over-tightening

#### ecolink M12 Micro DC cordsets for EMI environments

ifm's ecolink M12 shielded cordsets are designed to protect against EMI (Electromagnetic Interference), vibration and damage to the O-ring seal. The lock-in-place coupling nut design resists high levels of shock and vibration. An integrated end stop protects the O-ring from damage caused by over-tightening the coupling nut.

Industrial applications such as the plant floor are typically electrically noisy environments. The primary way to reduce EMI in cables is through the use of shielding. ifm's shielded cordsets are manufactured with a metal braided shield, high strength PUR jacket and a 2 million flex cycle rating.











The ecolink M12 product line meets cULus approval, RoHS standards and is silicon and halogen free. ecolink's connection technology meets the M12 standard EN 61076.





The 360° metal braided shield around conductors and connector provides maximum protection in environments affected by noise.

Company 🔕 IO-l ink

Inductive



Capacitive



Cvlinder / valve



Photoelectrics/



Distance /



Ultrasonic

















22 - 55

56 - 61

72 - 111

112 - 117

118 - 119

120 - 127





Туре		Face View	Maximum Supply Voltage	Protection Rating / Temperature Rating Approval	Cable Length	Part No.	List Price (1-pc.)
ecolink M12	Micro DC co	ordsets • 4-pin • S	Shield not connected to coup	oling nut			
	Female	Pin 1 brown Pin 2 white	50 V AC / 60 V DC	IP65/IP67/IP68/IP69K	2 M	EVC526	\$19.00
000	5 4 3	Pin 3 blue	50 V AC / 60 V DC	IP65/IP67/IP68/IP69K	5 M	EVC527	\$24.00
	4 3	Pin 4 black Pin 5 not used	50 V AC / 60 V DC	IP65/IP67/IP68/IP69K	10 M	EVC528	\$31.00
	Female	Pin 1 brown	50 V AC / 60 V DC	IP65/IP67/IP68/IP69K	2 M	EVC529	\$19.00
0	1 2 5 - (0°0)	Pin 2 white Pin 3 blue	50 V AC / 60 V DC	IP65/IP67/IP68/IP69K	5 M	EVC530	\$24.00
	4 3	Pin 4 black Pin 5 not used	50 V AC / 60 V DC	IP65/IP67/IP68/IP69K	10 M	EVC531	\$31.00
ecolink M12	Micro DC co	ordsets • 5-pin • S	Shield not connected to coup	oling nut			
/	Female	Pin 1 brown	30 V AC / 36 V DC	IP65/IP67/IP68/IP69K	2 M	EVC532	\$22.00
0.00	1 2 5 - (6°°)	Pin 2 white Pin 3 blue	30 V AC / 36 V DC	IP65 / IP67 / IP68 / IP69K	5 M	EVC533	\$26.00
	4 3	Pin 4 black Pin 5 gray	30 V AC / 36 V DC	IP65/IP67/IP68/IP69K	10 M	EVC534	\$33.00
	Female	Pin 1 brown	30 V AC / 36 V DC	IP65 / IP67 / IP68 / IP69K	2 M	EVC535	\$22.00
000	5-(00)	Pin 2 white Pin 3 blue	30 V AC / 36 V DC	IP65 / IP67 / IP68 / IP69K	5 M	EVC536	\$26.00
	4 3	Pin 4 black Pin 5 gray	30 V AC / 36 V DC	IP65 / IP67 / IP68 / IP69K	10 M	EVC537	\$33.00
colink M12	Micro DC co	ordsets • 4-pin • S	hield connected to coupling	nut			
	Female	Pin 1 brown	50 V AC / 60 V DC	IP65 / IP67	2 M	EVC538	\$27.00
N. Jane	1 2 5 <del>(**</del> *)	Pin 2 white Pin 3 blue	50 V AC / 60 V DC	IP65 / IP67	5 M	EVC539	\$32.00
	4 3	Pin 4 black Pin 5 not used	50 V AC / 60 V DC	IP65/IP67	10 M	EVC540	\$41.00
	Female	Pin 1 brown	50 V AC / 60 V DC	IP65 / IP67	2 M	EVC541	\$27.00
0	1 2 5 (0°)	Pin 2 white Pin 3 blue	50 V AC / 60 V DC	IP65 / IP67	5 M	EVC542	\$32.00
	4 3	Pin 4 black Pin 5 not used	50 V AC / 60 V DC	IP65/IP67	10 M	EVC543	\$41.00
colink M12	Micro DC co	ordsets • 5-pin • S	hield connected to coupling	nut			
1	Female	Pin 1 brown	30 V AC / 36 V DC	IP65 / IP67	2 M	EVC544	\$29.00
1	1 2 5 (0°)	Pin 2 white Pin 3 blue	30 V AC / 36 V DC	IP65/IP67	5 M	EVC545	\$36.00
	4 3	Pin 4 black Pin 5 gray	30 V AC / 36 V DC	IP65/IP67	10 M	EVC546	\$47.00
	Female	Pin 1 brown	30 V AC / 36 V DC	IP65 / IP67	2 M	EVC547	\$29.00
0	1 2	Pin 2 white Pin 3 blue	30 V AC / 36 V DC	IP65 / IP67	5 M	EVC548	\$36.00
	4 3	Pin 4 black Pin 5 gray	30 V AC / 36 V DC	IP65 / IP67	10 M	EVC549	\$47.00

#### **Technical Specs**

Current rating: Tightening torque: Ambient temperature: Flex rating:

4 A 0.6...1.5 Nm -25...90 °C 2 million cycles Material body: Material coupling nut: Cable:

TPU housing, Viton O-ring Nickel-plated brass PUR, halogen-free, shielded, 4 x 22 AWG, Ø 4.9 mm 5 x 24 AWG, Ø 4.9 mm cULus

Approvals

Safety

Pressure products





Flow



Level



Temperature



AS-i



Safety

systems









144 - 155











240 - 251



- Designed to reduce installation time and simplify wiring
- Can be used as an input and I or output device
- Power and signal LED displays for quick and accurate troubleshooting
- Available with single or dual LED outputs
- Dust caps and identification labels available

# ecolink M12 wiring block systems with built-in LEDs for input and output devices



ifm's passive wiring block systems provide a rugged yet simple solution for wire consolidation in applications with a high-density of input or output connections. Wiring block systems can replace junction boxes, terminal strips and will help to prevent wiring mistakes.

When using wiring block systems, devices can be changed in seconds, greatly reducing maintenance costs.

ifm offers a wide selection of patchcords that connect to the wiring block systems.











#### Robust wiring blocks withstand harsh environments


For application versatility, wiring blocks are available in cabled models as well as quick disconnect models that require an M23 quick disconnect cable for electrical connection.

# Quick connection with ecolink patchcords and blocks

Patchcords are available in cable lengths starting at 0.3 meters up to 5 meters.



\* For 6-port and non-LED versions, visit www.ifm.com/us. Labels and dust caps are available.







Туре	Design	Contact Pins	Operating Voltage	Function Display Power/Switching Status	Cable Length	Part No.	List Price (1-pc.)
1 M12 N	licro DC wiring blocks • PNP • Single	output LE	D • Prewired				
	4-port block with output on pin 4	5	1030 VDC	green / 4 x yellow	5 M	EBC015	\$131.00
	4-port block with output on pin 4	5	1030 VDC	green / 4 x yellow	10 M	EBC027	\$162.00
	8-port block with output on pin 4	5	1030 VDC	green / 8 x yellow	5 M	EBC023	\$191.00
	8-port block with output on pin 4	5	1030 VDC	green / 8 x yellow	10 M	EBC035	\$228.00
1 M12 N	licro DC wiring blocks • PNP • Dual o	utput LED	• Prewired				
A	4-port block with output on pin 2 and 4	5	1030 VDC	green / 8 x yellow	5 M	EBC016	\$175.00
	4-port block with output on pin 2 and 4	5	1030 VDC	green / 8 x yellow	10 M	EBC028	\$197.00
	8-port block with output on pin 2 and 4	5	1030 VDC	green / 16 x yellow	5 M	EBC024	\$222.00
1977	8-port block with output on pin 2 and 4	5	1030 VDC	green / 16 x yellow	10 M	EBC036	\$270.00
<b>1</b> M12 N	licro DC wiring blocks • PNP • Single	output LE	D • M23 quick d	lisconnect			
	4-port block with output on pin 4	5	1030 VDC	green / 4 x yellow	_	EBC002	\$97.00
	8-port block with output on pin 2 and 4	5	1030 VDC	green / 8 x yellow	_	EBC010	\$155.00
V12 Micro	DC wiring blocks • PNP • Dual outp	ut LED • M	23 quick discon	nect			
-	4-port block with output on pin 4	5	1030 VDC	green / 8 x yellow	_	EBC004	\$144.00
-	8-port block with output on pin 2 and 4	5	1030 VDC	green / 16 x yellow	_	EBC012	\$169.00

#### 2 M23 quick disconnect cable

Туре	Face View	Cable Length	Part No.	List Price (1-pc.)
		5 m	E11736	\$144.00
	Female	10 m	E11737	\$200.00
	2 7 3 4 1 5	5 m	E11739	\$144.00
		10 m	E11740	\$200.00
	Female 19 1 12/11 10 10	5 m	E11742	\$204.00
		10 m	E11743	\$277.00
	13 4 9 10 17 14 4 6 8 16 5 6 7	5 m	E11745	\$204.00
	15	10 m	E11746	\$277.00

#### Micro DC patchcords • 4 pin • PUR jacket

Туре		Desig	n	Cable Length	Part No.	List Price (1-pc.)
	Male	Female	M12 straight	0.6 M	EVC011	\$17.00
49			male to	1 M	EVC012	\$18.00
	( )	1 2 5 ( )	ິ້ງ M12 straight	2 M	EVC013	\$20.00
	3 4 4 3		female	5 M	EVC014	\$21.00
499	Male	Female		0.6 M	EVC016	\$17.00
	2 1	1 2	M12 straight	1 M	EVC017	\$18.00
	30	5-(%)	male to M12 90° female	2 M	EVC018	\$20.00
	3 4 4 3 900		30 Terriale	5 M	EVC019	\$21.00

#### **Technical Specs**

Operating voltage: 250 AC / 300 DC: Part Nos. EVC011 - EVC019 Max. total current: 12 A

Max. total current: 12 A

Max. load current per port: 4 A

Wiring blocks protection: IP67 / IP68

Patchcords protection: IP67 / IP68 / IP69K

Operating temperature: -25...80 °C (wiring blocks); -25...90 °C (patchcords)

Safety Technology	<b>Process Sensors</b>				Industrial Networks	5	ID Systems	Machine Condition	Power Supplies	Wiring Technology
Safety products	Pressure	Flow	Level	Temperature	AS-i network	Safety systems	RF identification systems	Diagnostic systems	Power supplies	Cordset solutions
			F	F		<b>&amp;</b>		•		
144 - 155	156 - 175	176 - 191	192 - 207	208 - 225	226 - 239	240 - 251	252 - 253	254 - 259	260 - 263	264 - 277





- Industry standard color coding
- Vibration resistant coupling nut
- Viton O-ring
- Low-resistance contact design with gold plated contacts
- Available with PVC or TPE cable

## Rugged Micro AC cordsets are designed for industrial automation and metal forming applications



#### Why choose PVC or TPE cable material

PVC (polyvinylchloride) offers excellent performance in a wide range of temperatures. PVC cables resist flame, heat, moisture and abrasion. PVC is considered the most commonly used cable jacket material in industrial automation applications.

TPE (thermoplastic elastomer) resists a broad range of oils, chemicals, acids and solvents. TPE is a high flex material and is rated for over 5 million flex cycles. It can be used in continuous flex applications such as robotic arms and grippers.

#### Reliable performance



High flex TPE-jacketed cable rated for over 5 million flex cvcles.



Broad operating temperature PVC: -20 to 80 °C TPE: -45 to 105 °C



Materials of construction tested to withstand harsh conditions and aggressive oils and coolants.



UL and CSA approved

Company

O-Link





Capacitive



Cylinder/valve





Distance /









128 - 143



56 - 61





Photoelectrics/



118 - 119

120 - 127





Туре	Face View		able Jacket Material	Maximum Supply Voltage	Protection Rating / Temperature Rating Approval	Cable Length	Part No.	List Price (1-pc.)
licro AC co	rdsets • 3 Pi	n 1/2" – 20	UNF • PVC	cable				
						2 M	E18212	\$15.00
		1 green	D) (5		IP68 NEMA 6P	5 M	E18213	\$19.00
		2 red/black 3 red/white	PVC	300 VAC / VDC	-20 °C…80 °C UL / CSA	2 M	E18214	\$15.00
	1					5 M	E18215	\$19.00
icro AC co	rdsets • 3 Pi	n 1/2" - 20	UNF • TPE o	able				
						2 M	E18200	\$22.00
100	Female Dia 1	riii i green				5 M	E18201	\$25.00
<b>6</b>				300 VAC / VDC	IP68 NEMA 6P	10 M	E18202	\$38.00
			TPE		-45 °C105 °C UL / CSA	2 M	E18203	\$22.00
	1				027 637.	5 M	E18204	\$25.00
The state of the s						10 M	E18205	\$38.00
icro AC w	irable conne	ectors, screv	w terminati	on • 3-Pin 1/2" –	- 20 UNF			
	Female			250 VAC	IP67 NEMA 6P (in fully locked position)	4 - 6 mm	L34103	\$15.00
	2 n 3		_	250 VAC	-25 °C90 °C	4 - 6 mm	E10789	\$15.00
	Male  3  1			250.445	IP67 NEMA 6P (in fully locked position)	4 - 6 mm	L34101	\$15.00
			250 VAC	-25 °C90 °C	4 - 6 mm	E10788	\$15.00	

#### **Technical Specs**

Coupling nut: Nickel plated brass

Housing: Nylon: Part Nos. L34101, L34103, E10788, E10789 Contacts: Gold plated

Contacts: Gold plate Conductors size: 22 AWG

18 AWG maximum: Part Nos. L34101, L34103, E10788 and E10789

O-ring material: Viton™



S	afety Technology	Process Sensors				Industrial Networks	s	ID Systems	<b>Machine Condition</b>	Power Supplies	Wiring Technology
	Safety products	Pressure	Flow	Level	Temperature	AS-i network	Safety systems	RF identification systems	Diagnostic systems	Power supplies	Cordset solutions
							<b>&amp;</b>		•		
	144 - 155	156 - 175	176 - 191	192 - 207	208 - 225	226 - 239	240 - 251	252 - 253	254 - 259	260 - 263	264 - 277

	Part No.	Catalog Page	Part No.	Catalog Page	Part No.	Catalog Page	Part No.	Catalog Page	Part No.	Catalog Page
ACCOSS 247,248  AC2200 231,232  DM0072 261,262  E11746 275,276  E18214 198,195,277  ACCOSS 247,248  AC2210 231,232  DM0073 261,262  E11746 275,276  E18214 198,195,277  ACCOSS 247,248  AC2210 231,231  ACCOSS 247,248  AC2210 231,231  DM0073 261,262  E11746 275,276  E18214 198,195,277  ACCOSS 247,248  AC2210 231,231  DM0073 261,262  E11801 65,66  E18200 72,77,188,195  E2000 73,75,77,81,89  E2000 74,748  AC2210 232,233  DTE100 233  E11801 65,66  E1800 197  ACCOSS 247,248  AC2210 232,233  DTE100 233  E11801 65,66  E2000 72,75,77,81,89  E2000 197  ACCOSS 247,248  AC2210 232,233  DTE100 233  E11801 65,66  E2000 72,75,77,81,89  E2000 197  ACCOSS 247,248  AC2210 232,233  DTE100 233  E11801 65,66  E2000 72,75,77,81,89  E2000 197  AC2210 235  E11801 65,66  E2000 197  E2	700692	223	AC2923	235, 236	DN1031	261, 262	E11742	275, 276	E18212	193, 195, 277
ACOUSS 247, 248 AC390 231, 322 DMM13 261, 262 E11795 64, 65 E18423 201, 313, 18, 19, 20 ACOUSS 247, 248 AC3221 231, 232 DMM14 261, 262 E11795 64, 66 E18423 201, 313, 18, 19, 20 ACOUSS 247, 248 AC3221 231, 232 DMM14 251, 201, 201, 201, 201, 201, 201, 201, 20						•				
AC015 247, 248										The state of the s
AC0195 247, 248		•				•				
ACOUST 245, 246		•				•		·		
AC5075 247,248 AC514 232,233 OTF100 253 F1806 135,137,139 F00600 109  AC5085 247,248 AC516 235,233 OTF100 253 F1807 137,139,143 F00600 109  AC5085 247,248 AC516 235 AC518 235,336 OTF100 253 F1807 137,139,143 F00600 109  AC5085 247,248 AC518 235,336 OTF100 253 F1807 137,139,143 F00600 109  AC5085 247,248 AC518 235,336 OTF100 253 F1807 137,139,143 F00600 110  AC5085 247,248 AC5222 235,236 OTF100 253 F1807 141 F1807						•				
AC5085 24, 7248 AC518 235, 236 DTF101 253 F11807 137, 139, 143 E50600 109  AC5085 247, 248 AC5216 235 DTF103 253 F11807 64, 65 E50603 110  AC5085 247, 248 AC5218 235, 236 DTF103 253 F11817 64, 65 E50603 110  AC5085 247, 248 AC522 235, 236 DTF103 253 F11817 64, 65 E50609 110  AC5085 248, 255 AC522 235, 236 DTF103 253 F11817 64, 65 E50609 110  AC5085 248, 250 AC523 235, 258 DU1105 155 F11819 64, 65 E50609 110  AC5085 248, 250 AC523 235, 258 DU1105 155 F11819 64, 65 E50609 110  AC5085 248, 250 AC523 235, 258 DU1105 155 F11819 64, 65 E50639 110  AC5085 248, 250 AC5230 235, 236 E2011 141 E11822 64, 65 E50649 110  AC5085 248, 250 AC523 236, 237 E2020 141 E11829 64, 65 E50649 110  AC1546 230, 231 AC5246 236, 237 E2030 142 E11815 64, 65 E50649 110  AC1546 230, 231 AC5240 236, 237 E7055 245, 246 E11850 137, 139, 143 E50649 110  AC1546 230, 231 AC5240 236, 237 E7055 245, 246 E11850 137, 139, 143 E50711 110  AC1546 230, 231 AC5240 236, 237 E7055 245, 246 E11850 137, 139, 143 E50711 110  AC1546 230, 231 AC5240 236, 237 E7055 245, 246 E11850 137, 139, 143 E50711 110  AC1547 249, 230 AC5290 232, 233 E7055 245, 246 E11850 64, 65 E50719 17, 81, 82, 119  AC1375 229, 230 AC5290 232, 233 E7055 245, 246 E11850 64, 65 E50719 170  AC1376 229, 230 AC5290 232, 233 E7055 245, 246 E11850 64, 65 E50719 170  AC1376 229, 230 AC5290 232, 233 E7055 245, 246 E11850 64, 65 E50719 77, 81, 82, 119  AC1470 229, 230 AC5290 232, 233 E7055 245, 246 E11850 64, 65 E50719 77, 81, 82, 119  AC1470 229, 230 AC5290 232, 233 E7055 245, 246 E11850 64, 65 E50719 77, 81, 82, 119  AC1470 229, 230 AC5290 232, 233 E7055 245, 250 F11876 64, 65 E50719 77, 81, 82, 119  AC1470 229, 230 AC5290 232, 233 E7055 245, 246 E11850 64, 65 E50719 77, 81, 82, 119  AC1470 229, 230 AC5290 232, 233 E7055 245, 246 E11850 64, 65 E50719 77, 81, 82, 119  AC1470 229, 230 AC5290 232, 233 E7055 245, 246 E11850 64, 65 E50719 77, 81, 82, 119  AC1470 249, 230 AC5290 240, 240 E5080 240, 250 E11860 64, 65 E50719 77, 81, 82, 119  AC1470 240, 240, 240, 240, 240, 240, 240, 240										
AC5095 247, 248 AC5216 225, 256 DTE102 233 E11816 64, 65 E20005 110  AC521 235 AC592 235, 236 DTE104 233 E11817 64, 65 E20005 110  AC522 235, 236 DTE104 233 E11818 64, 65 E20005 110  AC6005 249, 250 AC522 235, 236 DTE104 233 E11818 64, 65 E20005 110  AC6005 249, 250 AC522 232, 233 EE E1111 E1182 64, 65 E20005 110  AC6005 249, 250 AC522 232, 233 EE E1111 E1182 64, 65 E20005 110  AC6005 249, 250 AC522 232, 233 EE E1111 E1182 64, 65 E20005 110  AC6005 249, 250 AC522 232, 233 EE E1111 E1182 64, 65 E20005 110  AC1524 233, 236, 231 AC5235 232, 238 E20201 141 E11829 64, 65 E20005 110  AC1524 230, 231 AC5246 236, 237 E20201 141 E11829 64, 65 E20051 110  AC1524 230, 231 AC5247 236, 237 E2020 141 E11829 64, 65 E20051 110  AC1525 230, 231 AC5247 236, 237 E70055 247, 248 E1191 64, 65 E20051 110  AC1527 230, 231 AC5251 236, 237 E70050 245, 246 E11950 137, 139, 143 E20711 110  AC1258 230, 231 AC5251 236, 237 E70050 245, 246 E11950 137, 139, 143 E20711 110  AC1258 230, 231 AC5251 236, 237 E70050 245, 246 E11950 137, 139, 143 E20711 110  AC1258 230, 231 AC5251 236, 237 E70050 245, 246 E11976 64, 65 E20711 110  AC1258 230, 231 AC5251 236, 237 E70050 245, 246 E11976 64, 65 E20711 110  AC1258 230, 230 AC5290 236, 237 E70050 245, 246 E11976 64, 65 E20711 110  AC1262 229, 230 AC5290 236, 237 E70050 245, 246 E11976 64, 65 E20711 110  AC1262 229, 230 AC5290 232, 233 E70050 245, 246 E11976 64, 65 E20711 170, 87, 87, 87, 87, 87, 87, 87, 87, 87, 87		· · · · · · · · · · · · · · · · · · ·								The state of the s
AC5915 249, 250 AC5222 235, 236 DITIO 253 E11818 64, 65 E20605 110  AC9015 249, 250 AC5224 232, 233 E  AC9035 249, 250 AC5224 232, 233 E  AC9035 249, 250 AC5226 232, 233 E  AC9035 249, 250 AC5226 232, 233 E  AC9035 249, 250 AC5226 232, 233 E  AC9035 249, 250 AC5230 235, 236 DITIO 5155 E11819 64, 65 E20615 110  AC9035 249, 250 AC5230 235, 236 DITIO 5155 E11819 64, 65 E20639 110  AC9035 249, 250 AC5230 235, 236 DITIO 61181 611822 64, 65 E20639 110  AC9035 249, 250 AC5230 235, 236 DITIO 61181 611822 64, 65 E20639 110  AC9035 249, 250 AC5230 235, 236 DITIO 61181 611822 64, 65 E20639 110  AC1524 230, 231 AC5246 236, 237 F0155 247, 248 E11913 64, 65 E20615 110  AC1257 230, 231 AC5249 236, 237 F0155 247, 248 E11913 64, 65 E20711 110  AC1258 230, 231 AC5251 236, 237 F0155 247, 248 E11913 64, 65 E20711 110  AC1258 230, 231 AC5251 236, 237 F0155 245, 246 E11976 64, 65 E20711 110  AC1342 232, 230 AC5270 236, 237 F0155 245, 246 E11976 64, 65 E20714 110  AC1347 239, 230 AC5250 232, 233 E20634 E11976 64, 65 E20715 110  AC1347 239, 230 AC5250 232, 233 E20634 E11976 64, 65 E20715 110  AC1347 239, 230 AC5250 232, 233 E20634 E11976 64, 65 E20716 77, 81, 82, 119  AC1347 239, 230 AC5250 232, 233 E20634 E11976 64, 65 E20715 77, 81, 82, 119  AC1347 239, 230 AC5250 232, 233 E20634 E11976 64, 65 E20715 77, 81, 82, 119  AC1347 239, 230 AC5250 232, 233 E20634 E11976 64, 65 E20715 77, 81, 82, 119  AC1347 239, 230 AC5250 232, 233 E20634 E11976 64, 65 E20715 77, 81, 82, 119  AC1347 239, 230 AC5250 232, 233 E20634 E11976 64, 65 E20715 77, 81, 82, 119  AC1347 239, 230 AC5250 232, 233 E20634 E11976 64, 65 E20715 77, 81, 82, 119  AC1347 239, 230 AC5250 232, 230 E20715 E11981 64, 65 E20715 77, 81, 82, 119  AC1347 239, 230 AC5250 E20715 E11981 64, 65 E20715 77, 81, 82, 119  AC1347 239, 230 AC5250 E20715 E11981 64, 65 E20715 77, 81, 82, 119  AC1347 239, 230 AC5250 E20715 E11981 64, 65 E20715 77, 81, 82, 119  AC1347 239, 230 AC5250 E20715 E11981 64, 65 E20715 77, 81, 82, 119  AC1347 239, 230 AC5250 E20715 E11981 E11981 64, 65 E20715 77, 81, 82, 11		· ·								
AC0905 249, 250 AC5224 232, 233 E		•						•		
AC9055 249, 250 AC5224 232, 237 E2D114 141 E1182 64, 65 E20633 110 E20645 249, 250 AC5230 235, 236 E2D115 141 E11822 64, 65 E20645 110 E20645 120 E20645 110 E20645 1								·		
AC6905 249, 250 AC5228 235, 236 E2015 141 E11821 64, 65 E20639 110  AC154 233, 236, 237 AC5235 235, 236 E2015 141 E11823 64, 65 E20645 110  AC154 230, 231 AC5236 235, 237 E2020 141 E11823 64, 65 E20648 110  AC1524 230, 231 AC5249 236, 237 E2020 141 E11823 64, 65 E20645 110  AC1524 230, 231 AC5249 236, 237 E7050 245, 246 E11976 64, 65 E20644 110  AC1527 230, 231 AC5251 236, 237 E7050 245, 246 E11976 64, 65 E20711 110  AC1527 230, 231 AC5251 236, 237 E7050 245, 246 E11976 64, 65 E20711 110  AC1258 230, 231 AC5251 236, 237 E7050 245, 246 E11976 64, 65 E20714 110  AC1258 230, 231 AC5251 236, 237 E7050 245, 246 E11976 64, 65 E20714 110  AC1324 229, 230 AC5270 236, 237 E7050 245, 246 E11976 64, 65 E20714 110  AC1324 229, 230 AC5271 236, 237 E7050 245, 246 E11976 64, 65 E20714 110  AC1324 229, 230 AC5271 236, 237 E7050 245, 246 E11976 64, 65 E20714 710  AC1324 229, 230 AC5271 236, 237 E7050 245, 246 E11976 64, 65 E20714 710  AC1324 229, 230 AC5270 246, 237 E7050 245, 246 E11976 64, 65 E20714 778, 182, 119  AC1421 229, 230 AL1010 21, 13, 18, 19, 20 E7065 249, 250 E11986 64, 65 E20714 79, 37, 98, 117  AC1421 229, 230 AL1010 21, 13, 18, 19, 20 E7065 249, 250 E11986 64, 65 E20734 79, 37, 98, 117  AC1421 229, 230 AL1010 21, 13, 18, 19, 20 E7065 249, 250 E11986 64, 65 E20734 79, 37, 98, 117  AC1421 229, 230 AL1010 21, 13, 18, 19, 20 E7065 249, 250 E11986 64, 65 E20734 110  AC1421 229, 230 AL1010 21, 13, 18, 19, 20 E7065 249, 250 E11986 64, 65 E20735 110  AC1422 229, 230 AL1010 21, 13, 18, 19, 20 E7065 249, 250 E11986 64, 65 E20735 110  AC1421 229, 230 AL1010 21, 13, 18, 19, 20 E7065 249, 250 E11986 64, 65 E20735 110  AC1422 229, 230 AL1010 21, 13, 18, 19, 20 E7065 249, 250 E11986 64, 65 E20735 110  AC1422 229, 230 AL1010 21, 13, 18, 19, 20 E7065 249, 250 E11986 64, 65 E20735 110  AC1422 229, 230 AL1010 21, 13, 18, 19, 20 E7065 249, 250 E11986 64, 65 E20735 110  AC1422 229, 230 AL1010 21, 13, 18, 19, 20 E7065 249, 250 E11986 64, 65 E20735 110  AC1422 229, 230 AL1010 21, 13, 18, 19, 20 E7065 249, 250 E11986 64, 65 E20735 110		•				155		·		
AC1253 230, 231 AC5248 26, 237 ED200 141 E11828 139, 143, 253 E20651 110 E20752 130, 231 AC5246 236, 237 E30301 143 E11912 64, 65 E20654 110 E20752 130, 231 AC5246 236, 237 E7055 245, 246 E1193 64, 65 E20711 110 E20752 130, 231 AC5252 236, 237 E7055 245, 246 E1195 64, 65 E20712 110 E20		•				141		·		
AC1254 230, 231 AC5246 246, 237 E0000 141 E11898 139, 143, 253 E20651 110 E401254 230, 231 AC5246 246, 237 F70155 247, 248 E11912 64, 65 E20654 110 E401257 240, 248 E11912 64, 65 E20654 110 E401257 240, 248 E11913 64, 65 E20654 110 E401257 240, 248 E11913 64, 65 E20654 110 E401257 240, 248 E11915 64, 65 E20654 110 E401257 240, 248 E11915 64, 65 E20714 110 E401257 245, 246 E11975 64, 65 E20714 110 E401257 245, 246 E11975 64, 65 E20715 110 E401257 245, 246 E11975 64, 65 E20715 110 E401257 245, 246 E11975 64, 65 E20718 77, 81, 82, 119 E401257 249, 250 E11976 64, 65 E20718 77, 81, 82, 119 E401257 249, 250 E11976 64, 65 E20718 77, 81, 82, 119 E401257 249, 250 E11977 64, 65 E20718 77, 81, 82, 119 E401257 249, 250 E11978 64, 65 E20718 77, 81, 82, 119 E401257 249, 250 E11978 64, 65 E20718 77, 81, 82, 119 E401257 249, 250 E11978 64, 65 E20718 77, 81, 82, 119 E401257 249, 250 E11978 64, 65 E20718 77, 81, 82, 119 E401257 249, 250 E11979 64, 65 E20718 77, 81, 82, 119 E401257 249, 250 E11979 64, 65 E20718 77, 81, 82, 119 E401257 249, 250 E11979 64, 65 E20718 77, 81, 82, 119 E401257 249, 250 E11979 64, 65 E20718 77, 81, 82, 119 E401257 249, 250 E11979 64, 65 E20718 77, 81, 82, 119 E401257 249, 250 E11979 64, 65 E20718 77, 81, 82, 119 E401257 249, 250 E11979 64, 65 E20718 77, 81, 82, 119 E401257 249, 250 E11979 64, 65 E20718 77, 81, 82, 119 E401257 249, 250 E11979 64, 65 E20718 77, 81, 82, 119 E401257 249, 250 E11979 64, 65 E20718 77, 81, 82, 119 E401257 249, 250 E11979 64, 65 E20718 77, 81, 82, 119 E401257 249, 250 E11980 64, 65 E20718 77, 81, 82, 119 E401257 249, 250 E11980 64, 65 E20718 77, 81, 82, 119 E401257 249, 250 E11980 64, 65 E20718 77, 81, 82, 119 E401257 249, 250 E11980 64, 65 E207257 249, 250 E401257		•						•		
AC1254 230, 231 AC5246 236, 237 F0055 247, 248 E11912 64, 65 E20711 110 E20715 247, 248 E11913 64, 65 E20712 110 E20715 247, 248 E11913 64, 65 E20712 110 E20715 247, 248 E11913 64, 65 E20714 110 E20715 249, 230 E1192 E41, 247 E4								·		
AC1256 230, 231 AC5249 236, 237 F7055 247, 248 E1931 64, 65 E20711 110  AC1257 230, 231 AC5253 236, 237 F70515 245, 246 E1950 137, 139, 143 E20712 110  AC1358 230, 231 AC5253 236, 237 F70515 245, 246 E11956 64, 65 E20714 110  AC1318 229, 230 AC5271 236, 237 F70525 245, 246 E11976 64, 65 E20715 110  AC1375 229, 230 AC5271 236, 237 F70525 245, 246 E11977 64, 65 E20718 77, 81, 82, 119  AC1376 229, 230 AC5290 322, 233 F70515 249, 250 E11978 64, 65 E20719 77, 81, 82, 119  AC1376 229, 230 AC5290 322, 233 F70515 249, 250 E11978 64, 65 E20719 77, 81, 82, 119  AC1376 229, 230 AC5290 322, 233 F70515 249, 250 E11986 64, 65 E20712 79, 81, 82, 119  AC1376 229, 230 AL1000		· · · · · · · · · · · · · · · · · · ·								
AC1388 239, 231 AC5253 236, 237 F70515 245, 246 E11975 64, 65 E20714 110  AC1375 229, 230 AC5271 236, 237 F70515 245, 246 E11977 64, 65 E20718 77, 81, 82, 119  AC1375 229, 230 AC5290 232, 233 F790515 245, 246 E11977 64, 65 E20719 77, 81, 82, 119  AC1376 229, 230 AC5290 232, 233 F790515 245, 246 E11977 64, 65 E20719 77, 81, 82, 119  AC1376 229, 230 AC5290 232, 233 F790515 249, 250 E11978 64, 65 E20712 77, 81, 82, 119  AC14101 229, 230 AL1000 € 12, 13, 18, 19, 20  AC1412 229, 230 AL1000 € 12, 13, 18, 19, 20  AC1412 229, 230 AL1000 € 12, 13, 18, 19, 20  AC1412 229, 230 AL1000 € 12, 13, 18, 19, 20  AC1412 229, 230 AL1000 € 12, 13, 18, 19, 20  AC1421 229, 230 AL1000 € 12, 13, 18, 19, 20  AC1421 229, 230 AL1000 € 12, 13, 18, 19, 20  AC1421 229, 230 AL1000 € 12, 13, 18, 19, 20  AC1421 229, 230 AL1000 € 12, 13, 18, 19, 20  AC1421 229, 230 AL1000 € 12, 13, 18, 19, 20  AC1421 229, 230 AL1000 € 12, 13, 18, 19, 20  AC2216 235, 236 AL1002 € 12, 13  AC2217 235, 236 AL1002 € 12, 13  AC2221 235, 236 AL1002 € 12, 13  AC2221 235, 236  AL1122 € 18, 19  AC2220 235 AL1002 € 20  AC2250 231, 232 AL1020 € 20  AC2250 231, 232 AL1020 € 20  AC2250 231, 232 AL1020 € 20  AC2260 231, 232 AL1020 € 20  AC2261 231, 232 AL1020 € 20  AC2260 231, 232 AL1020 € 20  E11048 27, 29, 37, 39, 41  E11048 27, 29, 37, 39, 41  E12378 59, 60  E20826 111  AC2271 71 AL200 € 20  E11048 27, 29, 37, 39, 41  E12378 59, 60  E20826 119  AC2361 71 AL200 € 20  E11048 27, 29, 37, 39, 41  E12378 59, 60  E20826 119  AC2361 72, 23, 234  AC2361 72, 23, 234  AC2379 237, 238  D01010 125, 126  E11550 265, 266  E18020 277  E12428 20  E20929 79, 99, 90, 103  AC2379 237, 238  D01010 125, 126  E11550 265, 266  E18020 277  E12428 20  E20929 79, 99, 90, 103  AC2379 237, 238  D01010 125, 126  E11673 67, 269, 270  E11242 70  E12420 20  E10420 20  E104		•						•		
AC1318 229, 230 AC5270 236, 237 F7052 245, 246 E11976 64, 65 E20715 110  AC1327 229, 230 AC5291 232, 233 F7053 249, 250 E11978 64, 65 E20719 77, 81, 82, 119  AC1376 229, 230 AC5293 232, 233 F7905 249, 250 E11978 64, 65 E2072 79, 97, 98, 127  AC1401 229, 230 AL1000 € 12, 13, 18, 19, 20  AC1410 229, 230 AL1000 € 12, 13, 18, 19, 20  AC1411 229, 230 AL1000 € 12, 13, 18, 19, 20  AC1411 229, 230 AL1000 € 12, 13, 18, 19, 20  AC1412 1229, 230 AL1000 € 12, 13, 18, 19, 20  AC1412 1229, 230 AL1000 € 12, 13, 18, 19, 20  AC1412 1229, 230 AL1000 € 12, 13, 18, 19, 20  AC1412 1229, 230 AL1000 € 12, 13, 18, 19, 20  AC1412 1229, 230 AL1000 € 12, 13, 18, 19, 20  AC1412 1229, 230 AL1000 € 12, 13, 18, 19, 20  AC1421 1229, 230 AL1000 € 12, 13, 18, 19, 20  AC1422 1229, 230 AL1000 € 12, 13, 18, 19, 20  AC2160 235, 236 AL1000 € 12, 13, 18, 19, 20  AC2217 235, 236 AL1000 € 12, 13, 18, 19, 20  AC2218 235, 236 AL1000 € 12, 13, 18, 19, 20  AC2219 235, 236 AL1000 € 12, 13, 18, 19, 20  AC2221 235, 236 AL1000 € 12, 13, 18, 19, 20  AC2221 235, 236 AL1000 € 12, 13, 18, 19, 20  AC2232 231, 232 AL1000 € 12, 13, 18, 19, 20  AC2233 231, 232 AL1000 € 12, 13, 18, 19, 20  AC2234 231, 232 AL1000 € 12, 13, 18, 19, 20  AC2235 231, 232 AL1000 € 12, 13, 18, 19, 20  AC2236 231, 232 AL1000 € 10, 11, 11, 11, 11, 11, 11, 11, 11, 11,		•				•				
AC1375 229, 230  AC5271 236, 237  AC1375 229, 230  AC5293 232, 233  AC5293 232, 233  AC5293 232, 233  AC5293 232, 233  AC1401 229, 230  AL1000 21, 13, 18, 19, 20  AC1401 229, 230  AL1000 21, 13, 18, 19, 20  AC1412 229, 230  AL1000 21, 13, 18, 19, 20  AC1412 229, 230  AL1000 21, 13, 18, 19, 20  AC1412 229, 230  AL1000 21, 13, 18, 19, 20  AC1412 229, 230  AL1000 21, 13, 18, 19, 20  AC1421 229, 230  AL1000 21, 13, 18, 19, 20  AC1421 229, 230  AL1000 21, 13, 18, 19, 20  E79055 249, 250  E11980 64, 65  E20752 110  AC1421 229, 230  AL1000 21, 13, 18, 19, 20  E79055 249, 250  E11981 64, 65  E20752 110  AC1421 229, 230  AL1000 21, 13, 18, 19, 20  E79055 249, 250  E11982 64, 65  E20752 110  AC1421 229, 230  AL1100 21, 13, 18, 19, 20  E79055 249, 250  E11982 64, 65  E20752 110  AC1421 229, 230  AL1100 21, 13, 18, 19, 20  E79055 249, 250  E11981 64, 65  E20752 110  E20754 110  AC1421 229, 230  AL1100 21, 13, 18, 19, 20  E79055 249, 250  E11982 64, 65  E20752 110  E20754 110  AC2216 225, 236  AL1102 21, 13, 18, 19, 20  E79055 249, 250  E11982 64, 65  E20752 110  E20754 110  AC2216 255, 236  AL1102 21, 13, 18, 19, 20  E79055 249, 250  E11982 64, 65  E20752 110  E20754 110  AC2216 229, 230  AL1100 21, 13, 18, 19, 20  E79055 249, 250  E11982 64, 65  E20752 110  E20754 110  E20754 110  AC2216 229, 230  AL1100 21, 13, 18, 19, 20  E79056 249, 250  E11982 64, 65  E20752 110  E20754				•				·		
AC1375 229, 230		· · · · · · · · · · · · · · · · · · ·						•		
AC1402 229, 230		•		•		•		·		
AC14102 229, 230		•				•		•		
AC1412 29, 230										
ACI412 229, 230 AL1030   AL103		•						·		
AC1422 229, 230		•				•		·		
AC2216 235, 236     AL1102		•	AL1100 <b>②</b>	18, 19		•		149, 151, 152		
AC2217 235, 236     AL1103								· ·		
AC2218 235, 236 AL1121		•				•				
AC2220 235		•								
AC2250 231, 232 AL120  20 E1088  37, 41, 43, 125 E12259  65, 66 E20828  111		•								
AC2251 231, 232										
AC2252 231, 232		· · · · · · · · · · · · · · · · · · ·	_					•		
AC2258 231, 232		•						·		
AC2261 231, 232		· · · · · · · · · · · · · · · · · · ·						·		
AC2264 231, 232		•						· · /		
AC2267 231, 232 AL2400 19, 21 E11115 37, 41, 43, 125 E12402 121, 122 E20873 83, 84 AC2315 71 AL2401 19, 21 E11227 269, 270 E12403 121, 122 E20874 83, 84 AC2402 235, 236 ANT421 253 E11232 267, 268 E12422 18, 19, 20 E20953 85, 87, 88 AC2402 235, 236 ANT421 253 E11311 135, 137, 139 E12404 121 E20938 93 AC2402 235, 236 ANT421 253 E11311 135, 137, 139 E12423 18, 19, 20 E20956 73, 75, 77, 81, 85 AC2407 233, 234 ANT430 253 E11416 71 E12425 20 E20956 117 AC2458 233, 234 ANT431 253 E11426 71 E12426 20 E20966 117 AC2458 233, 234 ANT513 253 E11426 71 E12427 20 E20968 95, 96, 117 AC2459 233, 234 ANT515 253 E11504 271, 272 E12428 20 E20974 95, 97, 98 AC2484 233, 234 ANT515 253 E11506 179 E12429 20 E20976 97, 98 AC2484 233, 234 ANT515 253 E11506 179 E12429 20 E20976 97, 98 AC2484 233, 234 ANT515 253 E11506 179 E12429 20 E20976 97, 98 AC2517 235, 236 DD1105 155 E11550 265, 266 E18027 165, 179 E20998 79, 97, 98 AC2518 235, 236 DD1105 155 E11551 265, 266 E18027 165, 179 E20993 79, 97, 98 AC2518 235, 236 DD1105 155 E11552 265, 266 E18042 69 E20995 73, 77, 81, 89, 91 AC2729 237, 238 DD2505 127 E11559 265, 266 E18043 69 E20995 73, 77, 81, 89, 91 AC2729 237, 238 DD2505 127 E11569 145, 146 E18058 271, 272 E21026 111 AC2739 237, 238 DD500 125, 126 E11645 107 E18200 277 E21031 111 AC2739 237, 238 DD6001 125, 126 E11645 107 E18200 277 E21031 111 AC2752 237, 238 DD6001 125, 126 E11667 107, 269, 270 E18200 277 E21033 111 AC2900 234, 235 DN0210 263 E11739 275, 276 E18204 277 E21033 111 AC2900 234, 235 DN0210 263 E11739 275, 276 E18204 277 E21033 111										
AC2316 71										-
AC2317 71 AC2402 235, 236 AC2403 235, 234 AC2403 253 E11416 71 E12425 20 E20966 117 AC2458 233, 234 AC2458 233, 234 AC2459 233, 234 AC2459 233, 234 AC2482 233, 234 AC2483 233, 234 AC2484 233, 234 AC2485 233, 234 AC2486 233, 234 AC2487 235, 236 AC2517 235, 236 DD1105 155 E11551 265, 266 E18027 165, 179 E20938 79, 97, 98 AC2517 235, 236 DD1115 155 E11552 265, 266 E18027 165, 179 E20993 79, 97, 98 AC2519 235, 236 DD1115 155 E11552 265, 266 E18042 69 E20997 79, 97, 98 AC2519 237, 238 DD2503 127 E11569 145, 146 E18042 69 E20997 95, 99, 103 AC2729 237, 238 DD2505 127 E11569 145, 146 E18058 271, 272 E21026 111 AC2900 234, 235 DI6001 125, 126 E11697 107, 269, 270 E18200 277 E21033 111 AC2900 234, 235 DN0210 263 E11739 275, 276 E18204 277 E21033 111 AC2901 234, 235 DN0210 263 E11739 275, 276 E18204 277 E21033 111 AC2901 234, 235 DN0210 263 E11739 275, 276 E18204 277 E21037 113, 114								•		· ·
AC2402 235, 236										
AC2403 235, 236										
AC2458 233, 234 ANT431 253 E11426 71 E12427 20 E20968 95, 96, 117 AC2459 233, 234 ANT513 253 E11504 271, 272 E12428 20 E20974 95, 97, 98 AC2482 233, 234 ANT515 253 E11506 179 E12429 20 E20976 97, 98 AC2488 233, 234 ANT516 253 E11508 271, 272 E12430 20 E20987 79, 80 AC2488 233, 234 D AC2516 235, 236 DA102S 155 E11550 265, 266 E18026 165 E20990 79, 97, 98 AC2517 235, 236 DD110S 155 E11551 265, 266 E18026 165 E20990 79, 97, 98 AC2518 235, 236 DD111S 155 E11552 265, 266 E18027 165, 179 E20993 79, 97, 98 AC2519 235, 236 DD2503 127 E11553 265, 266 E18042 69 E20995 73, 77, 81, 89, 91 AC2729 237, 238 DD2505 127 E11569 145, 146 E18058 271, 272 E21026 111 AC2730 237, 238 DI0101 125, 126 E11627 203, 205 E18059 271, 272 E21027 111 AC2750 237, 238 DI5009 125, 126 E11645 107 E18200 277 E21031 111 AC2910 234, 235 DN0210 263 E11739 275, 276 E18203 277 E21033 111 AC2910 234, 235 DN0220 263 E11739 275, 276 E18204 277 E21033 111 AC2910 234, 235 DN0220 263 E11739 275, 276 E18204 277 E21033 111 AC2910 234, 235 DN0220 263	AC2403	235, 236	ANT421	253	E11416	71	E12425	20	E20965	117
AC2459 233, 234 ANT513 253 E11504 271, 272 E12428 20 E20974 95, 97, 98 AC2482 233, 234 ANT515 253 E11506 179 E12429 20 E20976 97, 98 AC2484 233, 234 ANT516 253 E11508 271, 272 E12430 20 E20987 79, 80 AC2488 233, 234 D  AC2516 235, 236 DA102S 155 E11551 265, 266 E18026 165 E20990 79, 97, 98 AC2517 235, 236 DD110S 155 E11551 265, 266 E18027 165, 179 E20993 79, 97, 98 AC2518 235, 236 DD111S 155 E11552 265, 266 E18027 165, 179 E20993 79, 97, 98 AC2519 235, 236 DD2503 127 E11553 265, 266 E18042 69 E20995 73, 77, 81, 89, 91 AC2729 237, 238 DD2505 127 E11553 265, 266 E18043 69 E20997 95, 99, 103 AC2739 237, 238 DD2505 127 E11569 145, 146 E18058 271, 272 E21026 111 AC2750 237, 238 DI5009 125, 126 E11627 203, 205 E18059 271, 272 E21027 111 AC2752 237, 238 DI5009 125, 126 E11667 107, 269, 270 E18200 277 E21031 111 AC2900 234, 235 DN0210 263 E11737 275, 276 E18203 277 E21033 111 AC2910 234, 235 DN0220 263 E11737 275, 276 E18204 277 E21033 111 AC2910 234, 235 DN0220 263 E11739 275, 276 E18204 277 E21033 111 AC2910 234, 235 DN0220 263		•								
AC2482       233, 234       ANT515       253       E11506       179       E12429       20       E20976       97, 98         AC2484       233, 234       ANT516       253       E11508       271, 272       E12430       20       E20987       79, 80         AC2488       233, 234       D       E11521       27       E12432       121, 122       E20988       79, 97, 98         AC2516       235, 236       DA102S       155       E11550       265, 266       E18026       165       E20990       79, 97, 98         AC2517       235, 236       DD110S       155       E11551       265, 266       E18027       165, 179       E20993       79, 97, 98         AC2518       235, 236       DD111S       155       E11552       265, 266       E18027       165, 179       E20993       79, 97, 98         AC2519       235, 236       DD111S       155       E11552       265, 266       E18042       69       E20993       79, 97, 98         AC2719       237, 238       DD2503       127       E11553       265, 266       E18042       69       E20995       73, 77, 81, 89, 91         AC2739       237, 238       DD1010       125, 126       E11569       <										
AC2484       233, 234       ANT516       253       E11508       271, 272       E12430       20       E20987       79, 80         AC2488       233, 234       D       D       E11521       27       E12432       121, 122       E20988       79, 97, 98         AC2516       235, 236       DD110S       155       E11550       265, 266       E18026       165       E20990       79, 97, 98         AC2518       235, 236       DD111S       155       E11551       265, 266       E18027       165, 179       E20993       79, 97, 98         AC2519       235, 236       DD2503       127       E11552       265, 266       E18042       69       E20995       73, 77, 81, 89, 91         AC2729       237, 238       DD2505       127       E11569       145, 146       E18043       69       E20997       95, 99, 103         AC2739       237, 238       DD10101       125, 126       E11627       203, 205       E18059       271, 272       E21026       111         AC2750       237, 238       DI5009       125, 126       E11645       107       E18200       277       E21038       111         AC2900       234, 235       DI6001       125, 126 <td< td=""><td></td><td>•</td><td></td><td></td><td></td><td>•</td><td></td><td></td><td></td><td></td></td<>		•				•				
AC2516 235, 236 DA102S 155 E11550 265, 266 E18026 165 E20990 79, 97, 98 AC2517 235, 236 DD110S 155 E11551 265, 266 E18027 165, 179 E20993 79, 97, 98 AC2518 235, 236 DD111S 155 E11552 265, 266 E18042 69 E20995 73, 77, 81, 89, 91 AC2519 235, 236 DD2503 127 E11553 265, 266 E18043 69 E20997 95, 99, 103 AC2729 237, 238 DD2505 127 E11569 145, 146 E18058 271, 272 E21026 111 AC2739 237, 238 DI0101 125, 126 E11627 203, 205 E18059 271, 272 E21027 111 AC2750 237, 238 DI5009 125, 126 E11645 107 E18200 277 E21028 111 AC2752 237, 238 DI5020 125, 126 E11697 107, 269, 270 E18201 277 E21031 111 AC2900 234, 235 DI6001 125, 126 E11736 275, 276 E18202 277 E21032 111 AC2904 234, 235 DN0210 263 E11737 275, 276 E18203 277 E21033 111 AC2910 234, 235 DN0220 263 E11739 275, 276 E18204 277 E21079 113, 114			ANT516			•				79, 80
AC2517       235, 236       DD110S       155       E11551       265, 266       E18027       165, 179       E20993       79, 97, 98         AC2518       235, 236       DD111S       155       E11552       265, 266       E18042       69       E20995       73, 77, 81, 89, 91         AC2519       235, 236       DD2503       127       E11553       265, 266       E18043       69       E20997       95, 99, 103         AC2729       237, 238       DD2505       127       E11569       145, 146       E18058       271, 272       E21026       111         AC2739       237, 238       DI0101       125, 126       E11627       203, 205       E18059       271, 272       E21027       111         AC2750       237, 238       DI5009       125, 126       E11645       107       E18200       277       E21028       111         AC2900       234, 235       DI6001       125, 126       E11697       107, 269, 270       E18201       277       E21031       111         AC2904       234, 235       DN0210       263       E11736       275, 276       E18202       277       E21032       111         AC2910       234, 235       DN0220       263 <t< td=""><td></td><td>•</td><td></td><td>455</td><td></td><td></td><td></td><td>•</td><td></td><td></td></t<>		•		455				•		
AC2518       235, 236       DD111S       155       E11552       265, 266       E18042       69       E20995       73, 77, 81, 89, 91         AC2519       235, 236       DD2503       127       E11553       265, 266       E18043       69       E20997       95, 99, 103         AC2729       237, 238       DD2505       127       E11569       145, 146       E18058       271, 272       E21026       111         AC2739       237, 238       DI0101       125, 126       E11627       203, 205       E18059       271, 272       E21027       111         AC2750       237, 238       DI5009       125, 126       E11645       107       E18200       277       E21028       111         AC2900       234, 235       DI6001       125, 126       E11697       107, 269, 270       E18201       277       E21031       111         AC2904       234, 235       DN0210       263       E11736       275, 276       E18202       277       E21032       111         AC2910       234, 235       DN0220       263       E11739       275, 276       E18204       277       E21033       111										
AC2519       235, 236       DD2503       127       E11553       265, 266       E18043       69       E20997       95, 99, 103         AC2729       237, 238       DD2505       127       E11569       145, 146       E18058       271, 272       E21026       111         AC2739       237, 238       DI0101       125, 126       E11627       203, 205       E18059       271, 272       E21027       111         AC2750       237, 238       DI5009       125, 126       E11645       107       E18200       277       E21028       111         AC2752       237, 238       DI5020       125, 126       E11697       107, 269, 270       E18201       277       E21031       111         AC2900       234, 235       DI6001       125, 126       E11736       275, 276       E18202       277       E21032       111         AC2904       234, 235       DN0210       263       E11737       275, 276       E18203       277       E21033       111         AC2910       234, 235       DN0220       263       E11739       275, 276       E18204       277       E21079       113, 114		· · · · · · · · · · · · · · · · · · ·				•		•		
AC2739       237, 238       DI0101       125, 126       E11627       203, 205       E18059       271, 272       E21027       111         AC2750       237, 238       DI5009       125, 126       E11645       107       E18200       277       E21028       111         AC2752       237, 238       DI5020       125, 126       E11697       107, 269, 270       E18201       277       E21031       111         AC2900       234, 235       DI6001       125, 126       E11736       275, 276       E18202       277       E21032       111         AC2904       234, 235       DN0210       263       E11737       275, 276       E18203       277       E21033       111         AC2910       234, 235       DN0220       263       E11739       275, 276       E18204       277       E21079       113, 114	AC2519	235, 236	DD2503	127	E11553	265, 266	E18043	69	E20997	95, 99, 103
AC2750       237, 238       DI5009       125, 126       E11645       107       E18200       277       E21028       111         AC2752       237, 238       DI5020       125, 126       E11697       107, 269, 270       E18201       277       E21031       111         AC2900       234, 235       DI6001       125, 126       E11736       275, 276       E18202       277       E21032       111         AC2904       234, 235       DN0210       263       E11737       275, 276       E18203       277       E21033       111         AC2910       234, 235       DN0220       263       E11739       275, 276       E18204       277       E21079       113, 114		•						·		
AC2752       237, 238       DI5020       125, 126       E11697       107, 269, 270       E18201       277       E21031       111         AC2900       234, 235       DI6001       125, 126       E11736       275, 276       E18202       277       E21032       111         AC2904       234, 235       DN0210       263       E11737       275, 276       E18203       277       E21033       111         AC2910       234, 235       DN0220       263       E11739       275, 276       E18204       277       E21079       113, 114						•		•		
AC2900     234, 235     DI6001     125, 126     E11736     275, 276     E18202     277     E21032     111       AC2904     234, 235     DN0210     263     E11737     275, 276     E18203     277     E21033     111       AC2910     234, 235     DN0220     263     E11739     275, 276     E18204     277     E21079     113, 114										
AC2910 234, 235 DN0220 263 E11739 275, 276 E18204 277 E21079 113, 114	AC2900							277		
		•								
	AC2910 AC2916	234, 235 235, 236		261, 262		275, 276 275, 276				85, 87, 89, 91, 93

Part No.	Catalog Page	Part No.	Catalog Page	Part No.	Catalog Page	Part No.	Catalog Page	Part No.	Catalog Page
E21083 E21084	99, 101, 115, 117 117	E40193 E40200	189, 191 189	E70485 E70487	19 239, 240	EVC018 EVC019	275, 276 275, 276	EVC532 EVC533	273, 274 273, 274
E21087	99, 101, 115, 117	E40206	191	E70498	239, 240	EVC042	232, 233	EVC534	273, 274
E21102	110	E40228	189	E70588	239, 240	EVC043	232, 233	EVC535	273, 274
E21103 E21104	110 110	E40229 E40249	189 185	E70600 E73005	239, 240 267, 269	EVC044 EVC047	232, 233 232, 233	EVC536 EVC537	273, 274 273, 274
E21104	110	E40249	181	E74005	238, 239	EVC047	232, 233	EVC537	273, 274
E21106	110	E40262	181	E74015	19, 238, 239	EVC049	232, 233	EVC539	273, 274
E21107	110	E43001	199, 207	E74205	238, 239	EVC059	179	EVC540	273, 274
E21118	103, 104	E43002	199, 207	E74215	19, 238, 239	EVC071	147, 149, 151	EVC541	273, 274
E21119	103, 104	E43003	199, 207	E74300	238, 239	EVC072	147, 149, 151	EVC542	273, 274
E21133 E21137	113, 114 18, 19, 20, 253	E43004 E43012	199, 207 199, 207	E74310 E75227	13, 238, 239 236, 237	EVC073 EVC074	83 149, 151, 179	EVC543 EVC544	273, 274 273, 274
E21137	18, 19, 20, 253	E43012	199, 207	E75228	236, 237	EVC074	147, 149, 151	EVC544	273, 274
E21139	18, 19, 20, 253	E43201	203	E75232	236, 237	EVC076	253	EVC546	225, 273, 274
E21159	113, 114	E43203	203, 205	E80349	253	EVC077	253	EVC547	273, 274
E21165	135, 137, 139	E43204	203, 205	E80370	253	EVC141	265, 266	EVC548	273, 274
E21166	135, 137, 139	E43205	203, 205	E80372	61, 62	EVC142	265, 266	EVC549	225, 273, 274
E21168 E21237	135, 137, 139 85, 87, 88	E43206 E43207	203 203, 205	E80373 E80374	61, 62 61, 62	EVC143 EVC144	45, 265, 266 45, 265, 266	EVC707 EVC708	18 18
E21237	85, 87, 88	E43207	203, 205	E80375	61, 62	EVC144	45, 265, 266	EVC708	18
E21239	85, 87, 88	E43209	203, 205	E80376	61, 62	EVC146	45, 265, 266	EVC713	18
E21240	85, 87, 88	E43210	203, 205	E80384	253	EVC147	265, 266	EVC717	18
E21271	89, 91, 92	E43211	205	E80390	253	EVC148	265, 266	EVC718	18
E21272	89, 91, 93	E43212	205	E80391	253	EVC149	265, 266	EVC719	18
E21273 E23000	93 119	E43213 E43214	205 205	E80404 E84016	253 261, 262	EVC150 EVC151	95, 265, 266 95, 265, 266	EVC720 EVC721	18 18
E30006	165, 213	E43215	205	E84036	261, 262	EVC151	265, 266	EVC721	18
E30017	221	E43216	205	EBC002	275, 276	EVC152	61, 95, 265, 266	EVC731	18
E30024	221, 223	E43217	205	EBC004	275, 276	EVC154	61, 95, 265, 266	EVC732	18
E30025	223	E43218	205	EBC010	275, 276	EVC155	265, 266	EVC733	18
E30049	217, 223	E43219	205	EBC012	275, 276	EVC246	267, 268	EVC734	18
E30062 E30076	165 159	E43220 E43221	205 205	EBC015 EBC016	275, 276 275, 276	EVC247 EVC248	267, 268 267, 268	EVC735 EVC736	18 18
E30070	159	E43222	205	EBC010	275, 276	EVC248	267, 268	EVF058	234, 235
E30094	255, 256	E43223	205	EBC024	275, 276	EVC256	267, 268	EVF059	234, 235
E30136	255, 256	E43224	205	EBC027	275, 276	EVC257	267, 268	EVF060	234, 235
E30390	83, 91, 101	E43353	205	EBC028	275, 276	EVC258	267, 268	EVF061	234, 235
E30398 E30399	83, 91, 101, 121 175	E43375 E43376	201 201	EBC035 EBC036	275, 276 275, 276	EVC259 EVC266	267, 268	EVF062 EVF063	234, 235
E30399 E30400	175	E43378	205	EBC036	267, 268	EVC266	267, 268 233, 267, 268	EVF483	234, 235 12
E30401	175	E60006	121, 123, 124	EBC049	267, 268	EVC268	233, 267, 268	EVF484	12
E30402	175	E60022	121, 123, 124	EBC050	267, 268	EVC269	233, 267, 268	EVF488	12
E30421	163, 171	E60028	121, 123, 124	EBC051	269, 270	EVC276	267, 268	EVF489	12
E30424	163, 171	E60033	121, 123, 124	EBC052	269, 270	EVC277	233, 267, 268	EVF491	12
E30430 E35060	21 225	E60035 E60041	121, 123, 124 121, 123, 124	EBC053 EBC054	269, 270 267, 268	EVC278 EVC279	233, 267, 268 233, 267, 268	EVF492 EVF493	12 12
E35061	225	E60066	121, 123, 124	EBC055	267, 268	EVC275	269, 270	EVF494	12
E35062	225	E60067	121, 123, 124	EBC056	269, 270	EVC287	269, 270	EVF495	12
E35063	225	E60076	121, 123, 124	EBC057	269, 270	EVC288	269, 270	EVF496	12
E35065	225	E60095	121, 123, 124	EBC116	18	EVC289	269, 270	EVF505	12
E35066 E35067	225 225	E60110 E60117	121, 123, 124 121, 123, 124	EBF009 EC2080	12 257, 258	EVC296 EVC297	269, 270 269, 270	EVF506 EVF507	12 12
E35067	225	E60117	121, 123, 124 121, 123, 124	EVC001	63, 271, 272	EVC297 EVC298	269, 270 269, 270	EVF507 EVF508	12
E37210	215	E60137	121, 123, 124	EVC01E	48, 78, 271, 272	EVC299	269, 270	EVF509	12
E37220	215	E60138	121, 123, 124	EVC002	63, 271, 272	EVC301	269, 270	EVF510	12
E37340	159	E70062	238, 239	EVC003	57, 271, 272	EVC302	269, 270	EVF518	12, 13
E40096	177, 213, 222	E70067	238, 239	EVC004	271, 272	EVC303	269, 270	EVF519	12, 13
E40099 E40106	177, 213, 222 181, 213, 222	E70113 E70213	238, 239 232, 236, 237	EVC005 EVC006	271, 272 271, 272	EVC304 EVC311	269, 270 269, 270	EVF520 EVF521	12, 13 12, 13
E40100	177, 181, 213,	E70213	239, 240	EVC000	57, 271, 272	EVC311	269, 270	EVF522	12, 13
222	,,,	E70354	13, 234, 239, 240	EVC008	57, 271, 272	EVC313	269, 270	EVF528	12, 13
E40113	177, 213, 222	E70377	234, 239, 240	EVC009	57, 271, 272	EVC314	269, 270	EVF529	12, 13
E40124	177, 213, 222	E70381	239, 240	EVC011	275, 276	EVC526	273, 274	EVF530	12, 13
E40166	191	E70413	238, 239	EVC012	275, 276 252, 275, 276	EVC527	273, 274	EVF531	12, 13
E40173 E40174	263 179	E70423 E70454	233, 234 13, 234, 239, 240	EVC013 EVC014	253, 275, 276 253, 275, 276	EVC528 EVC529	273, 274 273, 274	EVF532 EVT001	12, 13 69
E40191	189, 191	E70481	239, 249, 250	EVC014	275, 276	EVC523	273, 274	EVT001	69
E40192	189, 191	E70483	19	EVC017	275, 276	EVC531	273, 274	EVT003	69

Part No.	Catalog Page	Part No.	Catalog Page	Part No.	Catalog Page	Part No.	Catalog Page	Part No.	Catalog Page
EVT013	83	ID0038	53	IG5841	37	IIS231	27	KI0203	195
EVT072	69	ID0039	53	IG6083	39	IIS232	27	KI0205	195
EVT073	69	ID5046	49	IG6084	39	IIS233	27	KI0206	195
EVW001 EVW002	31, 33, 271, 272 31, 33, 271, 272	ID5055 IE5288	49 27	IG6086 IG6087	39 39	IIS238 IIS239	29 29	KI0207 KI5082 <b>♦</b>	195 193
EVW002	31, 33, 271, 272	IE5312	27	IG6615 🗞	35	IIS239	29	KI5082 🚱	
EVW004	31, 33, 271, 272	IEC200	25	IG6616 🏵	35	IIS241	29	KI5209	195
EVW005	31, 33, 271, 272	IEC201	25	IGC204	37	IIS242	29	KI5210	195
EVW006	31, 33	IEC202	25	IGC205	37	IIS243	29	KI6000	195
EY1004 EY1006	151, 152 151, 152	IER200 IER201	31 31	IGC206 IGC210	37 37	IIS244 IIS245	29 29	KQ6001 <b>♦</b> KQ6002 <b>♦</b>	
EY1000	151, 152	IER203	33	IGC210	37	IIS243	23	KQ6002 <b>&amp;</b>	
EY1011	151, 152	IER206	33	IGC248	25	IIS282	23	KQ6004 🏵	
EY1013	151, 152	IES200	23	IGC249	37	IIS283	23	KQ6005 🏖	
EY2001	149, 151, 152	IES201	23	IGC250	37	IIS284	23	KT5001	61, 62
EY2002 EY2003	149, 151, 152	IF0302 IF0303	43 43	IGC252 IGC258	25 25	IIT231 IIT232	25 25	KT5002 KT5005	61, 62
EY2003	149, 150 149, 150	IF0303	41	IGC238	31	IL5004	45	KT5005	61, 62 61, 62
EY2005	149, 151, 152	IF0312	41	IGR203	33	IM0013	53	KT5007	61, 62
EY3001	149, 151, 152	IF5775	37	IGR206	33	IM0020	53	KT5009	61, 62
EY3002	149, 151, 152	IF5811	37	IGR207	31	IM0041	53	KT5102	59, 60
EY3004	149, 151, 152	IF6028	39	IGS232	27	IM0055	53	KT5106	59, 60
EY3005 EY3011	149, 151, 152 149, 151, 152	IF6029 <b>♦</b> IF6030 <b>♦</b>	39 39	IGS233 IGS234	27 27	IM5115 IM5116	49 49	KT5110 KT5111	59, 60 59, 60
EY3013	147, 149, 150	IF6031	39	IGS234	27	IM5110	49	KT5111	59, 60
EY3099	149, 151, 152	IF6123	35	IGS236	27	IM5128	49	KT5151	59, 60
F		IF6124	35	IGS237	27	IM5131	49	<u>L</u>	
F90037	255, 256	IFC204	37	IGS238	27	IM5139	51	L34101	277
F90042	255, 256	IFC205	37	IGS239	27	IM5140	51	L34103	277
F90043 <b>G</b>	255, 256	IFC206 IFC210	37 37	IGS244 IGS245	29 29	IM5141 IM5142	51 51	L35001 LI5141	233, 236, 237 199
G1501S	151, 153, 154	IFC258	25	IGS245	29	IM5142		LI5141	199
G1502S	151, 153, 154	IFC263	37	IGS247	29	IM5173		LI5143	199
G1503S	151, 153, 154	IFC264	37	IGS248	29	IN0097	47	LI5144	199
G2001S	151, 153	IFC266	25	IGS249	29	IN0098	47	LK1022	
GF711S GG505S	145, 146 145, 146	IFC275 IFR202	25 31	IGS250 IGS251	29 29	IN0117 IN0131	69, 70 69, 70	LK1023 <b>\end{a}</b> LK1024 <b>\end{a}</b>	
GG507S	145, 146	IFR203	33	IGS287	23	IN5121	45	LK1024 <b>Q</b>	
GG711S	145, 146	IFR206	33	IGS288	23	IN5125	45	LK3123 🏖	
GG712S	145, 146	IFR207	31	IGS289	23	IN5129	45	LK3124 🚷	
GI505S	145, 146	IFS240	27	IGS290	23, 37	IN5133	45	LK8122	
GI701S GI711S	145, 146 145, 146	IFS241 IFS242	27 27	IGS291 IGS292	23 23, 37	IN5212 IN5230	45 45	LK8123 <b>\&amp;</b> LK8124 <b>\&amp;</b>	
GI7113	145, 146	IFS243	27	IG3292	25, 37	IN5230	69, 70	LMC100	
GM504S	145, 146	IFS244	27	IGT250	25	IN5409	69, 70	LMC110	
GM505S	145, 146	IFS245	27	110272	43	IN5417	69, 70	LMC400 <b>♦</b>	
GM701S	145, 146	IFS246	27	110274	43	IS0008	47	LMC410	
GM705S	145, 146	IFS247 IFS252	27 29	110340 110341	41 41	IS3501 IS5001	47 45	LMC500 <b>♦</b> LMC502 <b>♦</b>	
17R201	55	IFS253	29	115913	39	IS5001	45	LMC510	
I7R202	55	IFS254	29	115914	39	IS5026	45	LMC502	
I7R203	55	IFS255	29	II5916	39	IS5035	45	LR2050 🏖	203, 205
17R204	55 55	IFS256	29	II5917	39	IS5068	45	LR2350	
17R205 17R206	55 55	IFS257 IFS258	29 29	II5973 <b>♦</b>	35 35	IW5008 IW5064	45 45	LR3000 <b>Q</b> LR3300 <b>Q</b>	
17R206 17R207	55 55	IFS258 IFS259	29	IIC200	37	K	7.7	LR7000 🏖	
17R208	55	IFS297	23	IIC201	37	KF5001	57, 58	LR7300 🏖	
I7R209	55	IFS298	23	IIC224	25	KF5002	57, 58	LR8000 🏖	203, 205
I7R210	55	IFS299	23	IIC226	25	KG0008	195	LR8300 🗞	
I7R211 I7R212	55 55	IFS304 IFS305	23, 37 23	IIC233 IIR202	25 31	KG0009 KG0010	195 195	LR9020 <b>Q</b> LT3022 <b>Q</b>	
17R212 17R213	55 55	IFS305	23, 37	IIR202 IIR203	33	KG0010 KG0016	193	LT3022 <b>O</b>	
17R214	55	IFT245	25	IIR206	33	KG5043	195	LT3024 🏖	
I7R215	55	IFT246	25	IIR207	31	KG5044	195	LT8022 🔇	207
I7R216	55	IG0305	43	IIS226	27	KG5065		LT8023	
I7R217 I85000	55 55	IG0307 IG0344	43 41	IIS227 IIS228	27 27	KG5066 <b>&amp;</b> KG6000	9 193 195	LT8024 <b>♦</b> <b>M</b>	20/
185000	55 55	IG0344 IG0345	41	IIS228 IIS229	27	KI0054	193	MK5103	63, 64
ID0036	53	IG5788	37	IIS230	27	KI0202	195	MK5104	63, 64
T		I							I I

Part Catalog No. Page	Part Catalog No. Page	Part Catalog No. Page	Part Catalog No. Page	Part Catalog No. Page
MK5114 63, 64	O2V105 137	O6H305 91, 92	O6T404 93, 94	OG0030 81, 82
MK5137 63, 64	O2V120 137	O6H306 91, 92	O6T405 93, 94	OG0031 81, 82
MK5138 63, 64	O2V121 137	O6H307 91, 92	O7E200 87, 88	OG0033 81, 82
MK5139 63, 64	O2V122 137	O6H309 91, 92	O7E201 87, 88	OG0035 81, 82
MK5140 63, 64	O2V123 137	O6H400 93, 94	O7E202 87, 88	OG0039 81, 82
MK5152 63, 64	O2V124 137	O6H401 93, 94	O7E203 87, 88	OG0041 81, 82
MK5155 63, 64	O2V125 137	O6H402 93, 94	O7H200 87, 88	OG0044 81, 82
MK5156 63, 64	O3D300 143	O6H403 93, 94	O7H201 87, 88	OGE280 75, 76
MK5159 63, 64	O3D302 143	O6H404 93, 94	O7H202 87, 88	OGE282 75, 76
MK5186 63, 64	O3D310 143	O6H405 93, 94	O7H2O3 87, 88	OGE500 77, 78
MK5208 63, 64	O3D312 143	O6P200 89, 90	O7H204 87, 88	OGE503 77, 78
MK5209 63, 64	O4E500 103, 104	O6P201 89, 90	O7H205 87, 88	OGE700 79, 80
MK5214 63, 64	O4H500 103, 104	O6P202 89, 90	O7H206 87, 88	OGE701 79, 80
MK5215 63, 64	O4P500 103, 104	O6P203 89, 90	O7H207 87, 88	OGH280 75, 76
MK5304 67, 68	O4S500 103, 104	O6P204 89, 90	O7H208 87, 88	OGH281 75, 76
MK5306 67, 68	O5C500 115, 116	O6P205 89, 90	O7H209 87, 88	OGH282 75, 76
MK5307 67, 68	O5D100 🗞 101	O6P206 89, 90	O7H210 87, 88	OGH283 75, 76
MK5308 67, 68	O5D101 🗞 101	O6P207 89, 90	O7H211 87, 88	OGH500 77, 78
MK5309 67, 68	O5D102 <b>②</b> 101	O6P300 91, 92	O7P200 87, 88	OGH502 77, 78
MK5314 67, 68	O5D150 <b>3</b> 101	O6P301 91, 92	O7P201 87, 88	OGH580 75, 76
MK5325 67, 68	O5D151 <b>♦</b> 101	O6P302 91, 92	O7P202 87, 88	OGH581 75, 76
MK5326 67, 68	O5D152 <b>3</b> 101	O6P303 91, 92	O7P203 87, 88	OGH700 79, 80
MK5328 67, 68	O5E500 99, 100	O6P304 91, 92	075200 87, 88	OGP280 75, 76
MK5329 67, 68	O5E502 99, 100	O6P305 91, 92	O8E200 85, 86	OGP282 75, 76
MK5330 67, 68	O5G500 117	O6P306 91, 92	O8E201 85, 86	OGP500 77, 78
MK5331 67, 68	O5H500 99, 100	O6P307 91, 92	O8E202 85, 86	OGP503 77, 78
MK5350 67, 68	O5H504 99, 100	O6P309 91, 92	O8E203 85, 86	OGP700 79, 80
MK5351 67, 68 MK5352 67, 68	O5K500 115, 116 O5P500 99, 100	O6P400 93, 94 O6P401 93, 94	O8E204 85, 86 O8E205 85, 86	OGP701 79, 80
MK5352 67, 68 MK5353 67, 68	O5P500 99, 100 O5P502 99, 100	O6P401 93, 94 O6P402 93, 94	O8E205 85, 86 O8H206 85, 86	OGS280 75, 76 OGS500 77, 78
0	O58502 99, 100 O58500 99, 100	O6P402 93, 94 O6P403 93, 94	O8H207 85, 86	OGS700 77, 78
O1D100 <b>◊</b> 113, 114	O53300 99, 100 O6E200 89, 90	O6P403 93, 94 O6P404 93, 94	O8H208 85, 86	OGS700 79, 80
O1D100 <b>©</b> 113, 114	O6E201 89, 90	O6P405 93, 94	O8H209 85, 86	OGT500 77, 78
O1D101 113, 114	O6E202 89, 90	O6S200 89, 90	O8H210 85, 86	OID200 <b>♦</b> 83, 84
O1D103 <b>3</b> 113, 114	O6E203 89, 90	O6S201 89, 90	O8H211 85, 86	OID202 <b>3</b> 83, 84
O1D104 113, 114	O6E204 89, 90	O6S202 89, 90	O8H218 85, 86	OID204 <b>3</b> 83, 84
O1D155 113, 114	O6E205 89, 90	O6S203 89, 90	O8H219 85, 86	OID250 <b>3</b> , 84
O1D300 <b>3</b> 113, 114	O6E206 89, 90	O6S215 89, 90	O8H220 85, 86	OID254 <b>3</b> 83, 84
O2D220 135	O6E207 89, 90	O6S300 91, 92	O8H221 85, 86	OJ5022 95, 96
O2D222 135	O6E215 89, 90	O6S301 91, 92	O8H222 85, 86	OJ5023 95, 96
O2D224 135	O6E216 89, 90	O6S302 91, 92	O8H223 85, 86	OJ5026 95, 96
O2D225 135	O6E300 91, 92	O6S303 91, 92	O8P200 85, 86	OJ5027 95, 96
O2D227 135	O6E301 91, 92	O6S305 <b>♦</b> 91, 92	O8P201 85, 86	OJ5030 95, 96
O2D229 135	O6E302 91, 92	O6S400 93, 94	O8P202 85, 86	OJ5031 95, 96
O2D906 141	O6E303 91, 92	O6S401 93, 94	O8P203 85, 86	OJ5032 95, 96
O2D907 141	O6E304 91, 92	O6S402 93, 94	O8P204 85, 86	OJ5036 97, 98
O2D908 141	O6E305 91, 92	O6T200 89, 90	O8P205 85, 86	OJ5038 97, 98
O2D909 141	O6E306 91, 92	O6T201 89, 90	O8S200 85, 86	OJ5039 97, 98
O2D915 141	O6E307 91, 92	O6T202 89, 90	O8S201 85, 86	OJ5041 97, 98
O2D917 141	O6E309 91, 92	O6T203 89, 90	O8S202 85, 86	OJ5042 97, 98
O2D919 141	O6E400 93, 94	O6T204 89	O8T200 85, 86	OJ5048 95, 96
O2D920 141	O6E401 93, 94	O6T205 89, 90	O8T201 85, 86	OJ5049 95, 96
O2D921 141	O6E402 93, 94	O6T206 89, 90	O8T202 85, 86	OJ5054 97, 98
O2D922 141	O6E403 93, 94	O6T207 89, 90	O8T203 85, 86	OJ5055 97, 98
O2D923 141 O2D924 141	O6E404 93, 94 O6E405 93, 94	O6T215 89, 90 O6T216 89, 90	O8T204 85, 86	OJ5058 97, 98
O2D924 141 O2D925 141		•	O8T205 85, 86 OBF500 109	OJ5071 95, 96 OJ5185 117
	· ·	O6T300 91, 92 O6T301 91, 92	OBF500 109 OBF501 109	OJ5185 117 OJ5186 117
O2D926 141 O2l300 139	O6H201 89, 90 O6H202 89, 90	O6T301 91, 92 O6T302 91, 92	OBF501 109 OBF502 109	OO5000 107
O2l300 139	O6H2O3 89, 90	O6T303 91, 92	OBF503 109	OO5000 107 OO5001 107
O2I302 139	O6H2O4 89, 90	O6T304 91, 92	OBF504 109	OO5001 107 OO5002 107
O2I303 139	O6H2O5 89, 90	O6T305 91, 92	OBF505 109	OO5002 107 OO5003 107
O2I304 139	O6H206 89, 90	O6T306 91, 92	OBF507 109	005008 107
O2I305 139	O6H207 89, 90	O6T307 91, 92	OF5021 73, 74	005010 107
O2V100 137	O6H300 91, 92	O6T309 <b>♦</b> 91, 92	OF5022 73, 74	OPL200 105, 106
O2V101 137	O6H301 91, 92	O6T400 93, 94	OF5025 73, 74	OPL201 105, 106
O2V102 137	O6H302 91, 92	O6T401 93, 94	OF5027 73, 74	OPU200 105, 106
O2V103 137	O6H303 91, 92	O6T402 93, 94	OF5060 73, 74	OPU201 105, 106
O2V104 137	O6H304 91, 92	O6T403 93, 94	OF5062 73, 74	OPU202 105, 106
I .	T.	The state of the s	T.	T.

Part No.	Catalog Page		Catalog Page	Part No.	Catalog Page	Part No.	Catalog Page	Part No.	Catalog Page
OPU203	105, 106	PN2299 🗞 1	171	PQ7834	159	RVP510 <b>♦</b>	121, 122	SN0150	179
OPU204	105, 106	PN2560 <b>♦</b> 1	171	PS3208	175	S		SR0150	179
OPU205	105, 106	PN2570 🗨 1		PS3407	175	SA2000 🗞		SR5900	179
OPU700	105, 106	PN2571 🔇 1		PS3417	175	SA2004	181	SR5906	179
OPU701	105, 106	PN2592 🕙 1		PS3427	175	SA4100 🗞		SU7000	191
OPU702 OY001S	105, 106 147, 148	PN2593 <b>3</b> 1		PS3607 PS3617	175 175	SA4104 SA4110 <b>③</b>	181	SU7001 SU8000	191 191
OY002S	147, 148	PN2594 <b>1</b>		PS4208	175	SA4110 S	181	SU8001	191
OY003S	147, 148	PN2597 <b>3</b>		PS4407	175	SA4300 <b></b>		SU9000	191
OY004S	147, 148	PN2598 🔮 1		PS4408	175	SA4304	181	SU9001	191
OY005S	147, 148	PN2599 🏵 1	171	PS4417	175	SA4310 🗞		SU9004	191
OY006S	147, 148	PN2670 😵 1		PS4506	175	SA4314	181	SV4200 🗞	
OY007S	147, 148	PN2671 🔇 1		PS4607	175	SA5000 🗞		SV4204	185
OY008S	147, 148	PN2692 🔇 1		PT2400	167	SA5004	181	SV4500 🗞	
OY009S	147, 148	PN2693 🚷 1		PT2402	167	SA5010 🗞		SV4504	185
OY010S OY011S	147, 148 147, 148	PN2694 <b>3</b> 1		PT2415 PT2424	167 167	SA5014 SA6010 <b>③</b>	181	SV4610 <b>S</b> V4614	185
OY041S	149, 150	PN2697 <b>3</b>		PT2432	167	SA6010 S	181	SV5200 🗞	
OY0413	149, 150	PN2698 <b>3</b>		PT2434	167	SBG232 <b>♦</b>		SV5200 SV5204	185
OY043S	149, 150	PN2699 🗞 1		PT2443	167	SBG233 <b>♦</b>		SV5500 🏖	
OY044S	149, 150		165	PV7600	157	SBG234 <b>€</b>		SV5504	185
OY045S	149, 150	PN4221 1	165	PV7601	157	SBG246 <b>♦</b>		SV5610 🏖	185
OY046S	149, 150	PN4222 1	165	PV7602	157	SBG257 <b>€</b>		SV5614	185
OY047S	149, 150		165	PV7603	157	SBN232		SV7200 <b>♦</b>	
OY048S	149, 150		165	PV7604	157	SBN233 <b>❸</b>		SV7204	185
OY049S	149, 150		165	PV7623	157	SBN234 <b>②</b>		SV7500 <b>€</b>	
OY050S	149, 150 151, 153		165 165	PX3111	169	SBN246 <b>⊗</b> SBY232 <b>⊗</b>		SV7504 SV7610 <b>③</b>	185
OY114S OY115S	151, 152 151, 152	PN4229 1		PX3220 PX3222	169 169	SBY232 SBY233		SV7610 SV7614	185
OY116S	151, 152	PN7071 🚷 1		PX3223	169	SBY234 <b>3</b>		T	103
OY454S	149, 150	PN7092 😂 1		PX3224	169	SBY246		TA2105 <b>Q</b>	215
P		PN7093 🕙 1		PX3226	169	SBY257 🚷		TA2115	215
PG2409	173	PN7094 😂 1	163	PX3227	169	SD2001	259	TA2135	215
PG2450	173	PN7096 🗞 1		PX3228	169	SD6001	259	TA2145	215
PG2451	173	PN7097 🔇 1		PX3229	169	SD6101	259	TA2212	217
PG2452	173	PN7099 😂 1		PX3233	169	SD8001	259	TA2232	217
PG2453	173	PN7160 🕙 1		PX3234	169	SF5200	179	TA2241	217
PG2454 PG2455	173 173	PN7270 <b>3</b> 1		PX3237 PX3238	169 169	SF5300 SF6200	179 179	TA2242 <b>♦</b> TA2262	217
PG2456	173	PN7292 <b>3</b> 1		PX3244	169	SF6201	179	TA2292	217
PG2457	173	PN7293 😵 1		PX9110	169	SI5006	177	TA2303	
PG2458	173	PN7294 <b>♦</b> 1		PX9111	169		177	TA2313 🚷	
PG2489	173	PN7296 <b>♦</b> 1	163	PX9112	169	SI5011	177	TA2333 🏖	
PK6220	161	PN7297 <b>③</b> 1		PX9114	169	SM2000 <b>♦</b>		TA2343 <b>♦</b>	
PK6222	161	PN7299 🕙 1		PX9116	169	SM2001		TA2345	215
PK6224	161	PN7370 🕙 1		PX9117	169	SM2004	189	TA2405	215
PK6520 PK6521	161	PN7392 <b>3</b> 1		PX9118	169	SM2601		TA2415	215
PK6521	161 161	PN7570 <b>3</b>		PX9119 PX9134	169 169	SM2604 SM4000 <b>♦</b>	187	TA2417 TA2435	215 215
PK6523	161	PN7571 <b>3</b> 1		Q Q	105	SM4100 <b>3</b>		TA2437	215
PK6524	161	PN7592 🕙 1		QA0011	83, 91, 101	SM6000 <b>♦</b>		TA2445	215
PN2070 🔇		PN7593 <b>♦</b> 1	163	R	, ,	SM6001 🏖		TA2447	215
PN2071 🗞	171	PN7594 <b>♦</b> 1	163	RA3100 🏖	123, 124		189	TA2603	215
PN2092		PN7596 🕙 1		RA3101 🗞		SM6601 🗞		TA2613 🔇	
PN2093		PN7597 🕙 1		RA3500 🗞		SM7000 <b></b>		TA2633	
PN2094		PN7599 <b>1</b>		RA3501 🗞		SM7001		TA2643	
PN2096 <b>P</b> N2097 <b>P</b> N2097		PN7670 <b>③</b> 1 PN7671 <b>③</b> 1		RB3100 <b>♦</b> RB3500 <b>♦</b>		SM7004 SM7601 <b>♦</b>	189	TD2211 <b>3</b> TD2213 <b>3</b>	
PN2097 <b>O</b>		PN7692 <b>3</b>		RO3100 🗞			187	TD2213 <b>O</b>	
PN2099		PN7693 <b>3</b>		RO3101 <b>3</b>		SM8000		TD2231	
PN2160		PN7694 😂 1		RO3500 <b>♦</b>	•	SM8001		TD2233	
PN2270 <b>②</b>	171	PN7696 <b>◎</b> 1	163	RO3501 🏖		SM8004	189	TD2237 🏖	217
PN2271 🗞		PN7697 🕙 1		ROP520 <b>♦</b>	121, 122	SM8601 🏖		TD2241 🏖	
PN2292		PN7699 🕙 1		ROP521 <b>♦</b>			187	TD2243	
PN2293		PQ0809 🕙 1		RU3100 <b>♦</b>		SM9000 🏵		TD2247	
PN2294 <b>P</b> N2296 <b>P</b> N2296		PQ0834 <b>3</b> 1		RU3500 <b>♦</b> RUP500	123, 124 121, 122	SM9001 <b>⊗</b> SM9004		TD2251 <b>T</b> D2253 <b>T</b> D2253	
PN2296 <b>P</b> N2297 <b>P</b> N2297		PQ3809 PQ3834 1		RV3100	121, 122	SM9601	189 - 187	TD2253 <b>T</b> D2257 <b>T</b> D2257	
PN2297 <b>Q</b>		,	159	RV3500	123, 124	SM9604	187	TD2257 TD2261	
=====		,	-		-, <del>-</del> -		-		

Part No.	Catalog Page	Part No.	Catalog Page	Part No.	Catalog Page	Part No.	Catalog Page	Part No.	Catalog Page
TD2263 <b>3</b> TD2267 <b>3</b>		U20303 U20304	39, 41, 43, 125 27, 31, 33	UW0004 <b>V</b>	255, 256				
TD2271 <b>3</b> TD2273 <b>3</b>	217	U25003 U30039	161 165	VES004 VKV021	257, 258 255, 256				
TD2277 🏖	217	U40029	177	VKV022	255, 256				
TD2291 <b>♦</b> TD2293 <b>♦</b>	217	U40030 U40080	177 179, 213, 222	VNB001 VNB211	255, 256 255, 256				
TD2297 <b>♦</b> TK6110	217 211	U40085 U60042	181, 213, 222 135, 137, 139	VOS001 VSA001	257, 258 257, 258				
TK6310	211	U60043	135, 137, 139	VSA002	257, 258				
TK7110 TK7460	211 211	U60102 U71000	159 229, 230	VSA004 VSA005	257, 258 257, 258				
TM4311 TM4331	219, 222 219, 222	U71002 U71003	13, 238, 239 229, 230	VSE002 VSE100	257, 258 257, 258				
TM4341 TM4361	219, 222 219, 222	U71005 UD0003	229, 230 123, 124	VTV122 <b>W</b>	255, 256				
TM9950	222	UD0004	121, 123, 124	W80610	53				
TN2303 <b>N</b>	213	UD0005 UE0002	121, 123, 124 75, 76	W80632	53				
TN2333 <b>♦</b> TN2343 <b>♦</b>		UE0004 UE0005	75, 81, 82 75, 81, 82						
TN2511 <b>♦</b> TN2603 <b>♦</b>	213	UGR500 <b>③</b> UGR501 <b>③</b>	119						
TN2613 🗞	213	UGR502	119						
TN7511 <b>♦</b> TP3231 <b>♦</b>		UGT509 🏖							
TP3232 <b>♦</b> TP3233 <b>♦</b>		UGT510 <b>♦</b> UGT511 <b>♦</b>							
TP3237 <b>♦</b> TP9237 <b>♦</b>	219	UGT512 <b>♦</b> UGT513 <b>♦</b>	119						
TR2439 🔇	221	UGT514 <b>♦</b>	119						
TR7439 <b>♦</b> TS2056	223	UGT515 UGT516	119 119						
TS2089 TS2229	223 223	UGT517 UGT518	119 119						
TS5089 TT0291	223 223	UGT519 UGT520	119 119						
TT1081	221, 223	UGT580	119						
TT1291 TT2081	223 221, 223	UGT581 UGT582	119 119						
TT2291 TT3081	223 221, 223	UGT583 UGT584	119 119						
TT3291 TT5081	223 221, 223	UGT585 UGT586	119 119						
TT9291	223	UGT587	119						
TV7105 TV7303	209 209	UGT588 UGT589	119 119						
TV7405 TV7603	209 209	UGT590 UGT591	119 119						
TW2000 TW2001	225 225	UK0009 UP0021	61, 62 173						
TW2002 TW2011	225 225	UR0003 US0017	253						
TW2100	225	US0041	161 191						
TW2101 TW7000	225 225	US0059 UT0009	189 221, 223						
TW7001 TW7011	225 225	UT0010 UT0011	221, 223 221, 223						
U U10000	193, 195	UT0012 UT0022	221, 223 221, 223 223						
U10003	193, 195	UT0023	223						
U20114 U20118	69, 71 69, 71	UT0024 UT0028	223 213, 222						
U20171 U20172	163, 171 163, 171	UT0038 UT0042	217 217						
U20200	49, 51, 53	UV0019 UV0020	69, 71						
U20213 U20301	193, 195 39, 41, 43, 57	UV0021	69, 71 69, 71						
U20302	39, 41, 43, 125	UV0022	69, 71						

## We stand behind our products

All ifm efector products are backed with the longest established warranty program in the sensor industry. All products have a 5-year warranty after the date of shipment.

ifm efector warrants that products will be free from defects in materials and workmanship. ifm efector will repair or replace any of these products which are found to be defective and which are returned to us, shipping prepaid, within one year after the defect is discovered.

This warranty is in lieu of and excluding any implied warranty of merchantability or fitness for a particular purpose and this remedy is the exclusive remedy, as ifm efector will not be responsible for any incidental or consequential damages.



#### 5-year Limited Warranty:

Position Sensors
Sensors for Motion Control
Vision Sensors
Safety Technology
Process Sensors
Industrial Networks
Identification Systems
Machine Condition Monitoring
Systems for Mobile Machines
Wiring Technology
Power Supplies

#### Concerning safety...

ifm efector makes every effort to build a dependable product, but every product will eventually fail. Therefore, your equipment must be designed to prevent property damage and personal injury if our products fail.

ifm efector products are not designed to be used as stand-alone devices to protect or guard human life or limb.

Prices F.O.B. Malvern, PA. Prices and specifications subject to change without notice.

# Our people and our products are committed to helping you succeed in your business



You can count on our Service Center to be a reliable partner. That means easy order

placement and knowledgeable technical support. Your time is too valuable to waste.

Get to know us...

- Service Center staffed from 7:30 am to 6:30 pm EST.
- We strive to provide first-time call resolution.
- Our goal is to respond to emails within 15 minutes.
- Products are available from stock. 90% of orders shipped complete within 24 hours.
- You will receive a shipment tracking number within an hour of placing your order.
- Multiple shipping methods are available.
   Example: UPS, FedEx.



Place orders, tech support 800-441-8246



Visit our product catalog www.ifm.com/us



**Shop for products online** Easy ordering via e-Shop

ifm – close to you!